



US00D979352S

(12) **United States Design Patent**
Collins

(10) **Patent No.:** **US D979,352 S**

(45) **Date of Patent:** **** Feb. 28, 2023**

(54) **HEATED SPATULA**

(71) Applicant: **Justin Michael Collins**, Sabattus, ME
(US)

(72) Inventor: **Justin Michael Collins**, Sabattus, ME
(US)

(**) Term: **15 Years**

(21) Appl. No.: **29/761,089**

(22) Filed: **Dec. 7, 2020**

(51) **LOC (14) Cl.** **07-04**

(52) **U.S. Cl.**
USPC **D7/688**

(58) **Field of Classification Search**
USPC D7/688-692, 362, 669, 680-696;
D32/46; D8/45
CPC A47L 13/08; A21B 3/003; A21B 3/00;
A47G 21/045; A47J 43/288; A47J
43/283; A47J 43/281; A47J 43/28; A47J
43/00; A47F 13/08
See application file for complete search history.

(56) **References Cited**

U.S. PATENT DOCUMENTS

D23,068 S *	2/1894	Leggett	30/169
1,704,329 A *	3/1929	Klaus	A47L 13/08
			30/169
2,641,496 A *	6/1953	Benezet	A21C 9/00
			294/7
3,047,946 A *	8/1962	Lins	B44D 3/164
			30/162
D352,432 S *	11/1994	Monroe	D8/45

D426,754 S * 6/2000 Kim D7/688
6,351,887 B1 * 3/2002 Hurst A47J 37/0786
30/340
D736,576 S * 8/2015 Parr D7/693

* cited by examiner

Primary Examiner — Terry A Wallace

(74) *Attorney, Agent, or Firm* — Preti Flaherty Beliveau
& Pachios LLC

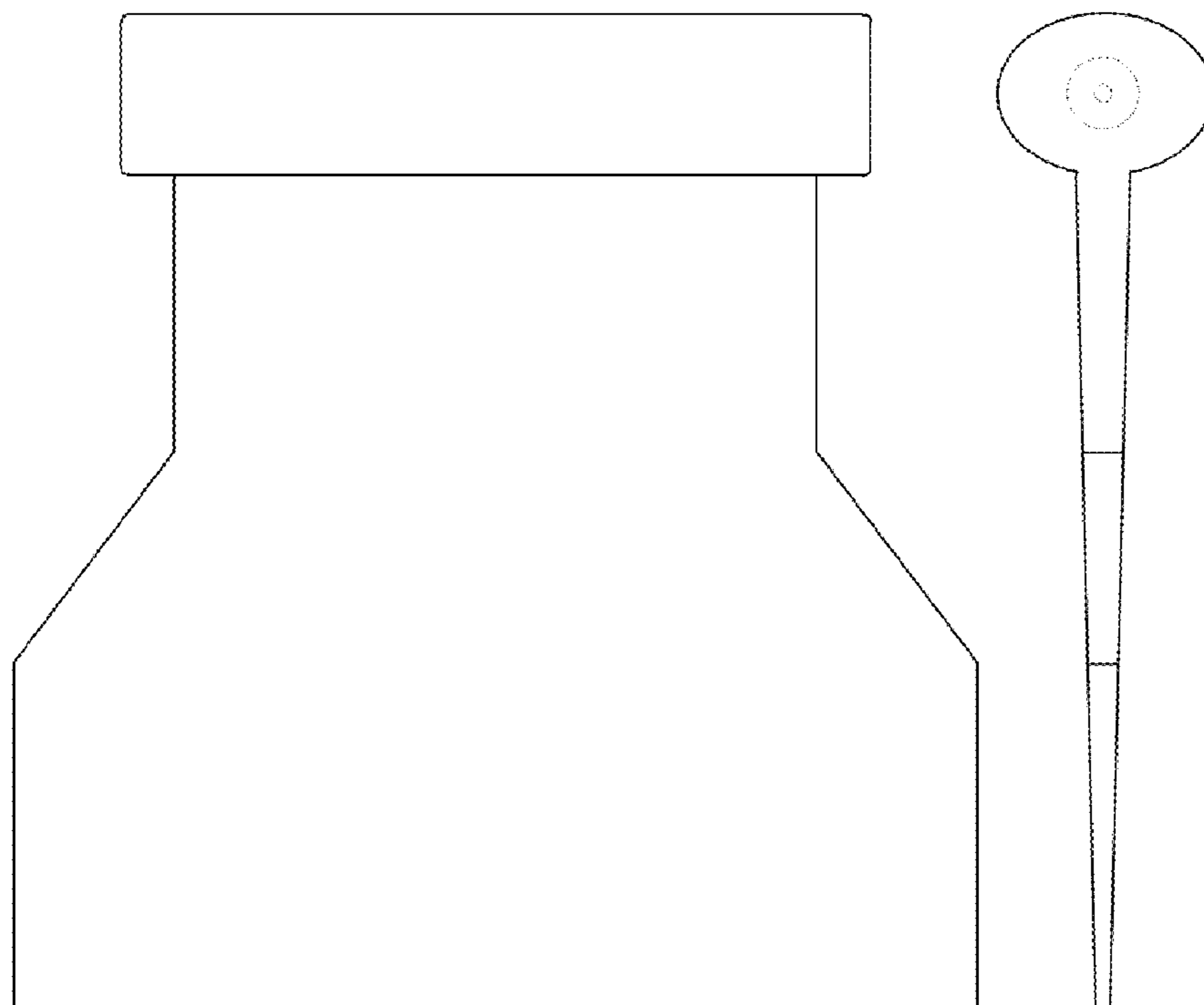
(57) **CLAIM**

The ornamental design for a heated spatula, as shown and described.

DESCRIPTION

FIG. 1 is a front view of a heated spatula according to the present invention, the rear view is a mirror image of the front view;
FIG. 2 is a right side view thereof, wherein the portions of the drawings shown in broken lines, e.g., the broken line charging port, are for illustrative purposes only and form no part of the claimed design;
FIG. 3 is a left side view thereof, wherein the portions of the drawings shown in broken lines, e.g., the broken line on-off switch, are for illustrative purposes only and form no part of the claimed design;
FIG. 4 is a top view thereof; and,
FIG. 5 is a bottom view thereof.
The broken lines in the drawings depict environmental subject matter only and form no part of the claimed design.

1 Claim, 1 Drawing Sheet



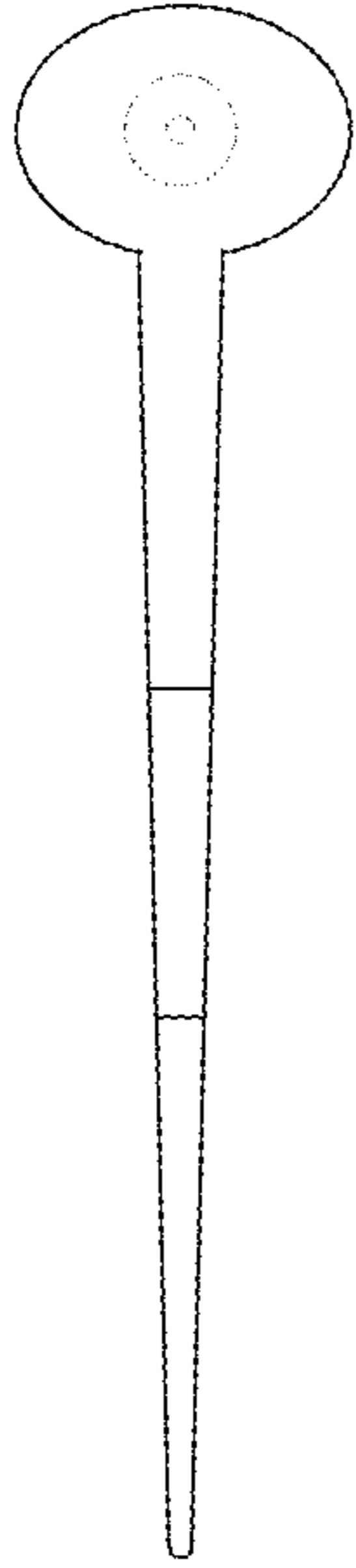


FIG. 2




FIG. 1

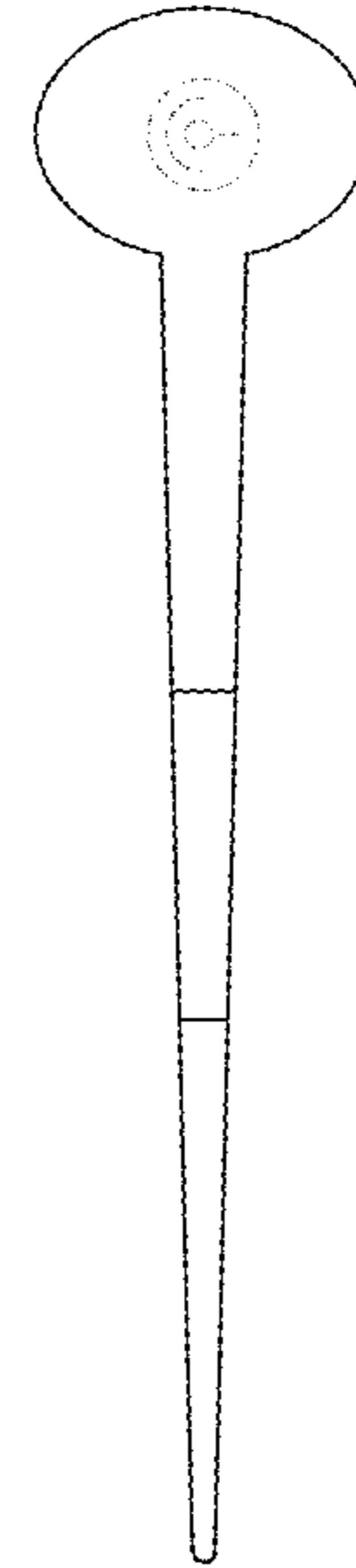


FIG. 3




FIG. 4

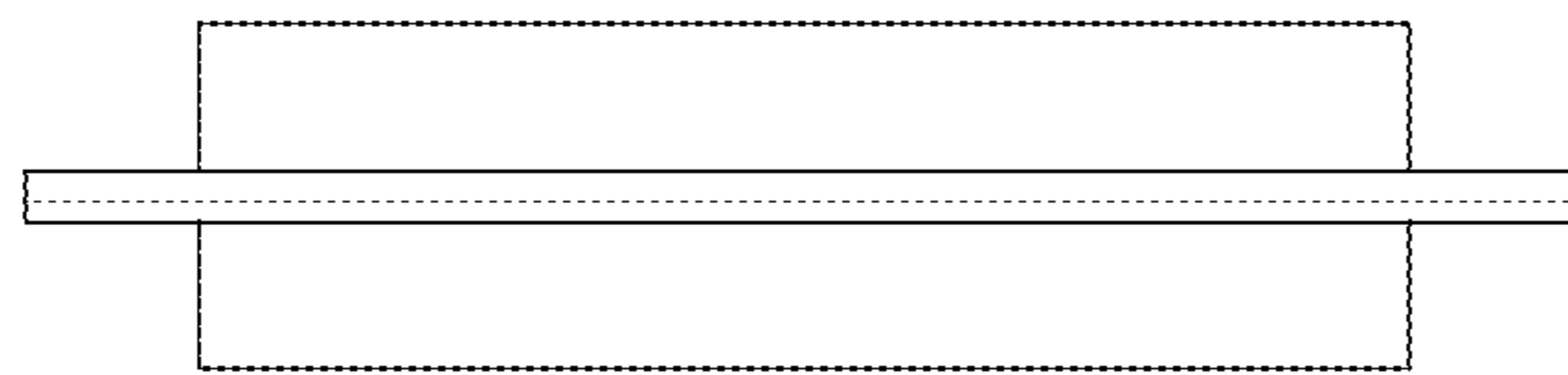


FIG. 5