



US00D970748S

(12) **United States Design Patent** (10) **Patent No.:** **US D970,748 S**
Jeffrey-Coker et al. (45) **Date of Patent:** **** Nov. 22, 2022**

(54) **WASH BOTTLE**
(71) Applicant: **Singular Genomics Systems, Inc.**, La Jolla, CA (US)
(72) Inventors: **Bandeje Jeffrey-Coker**, Darnestown, MD (US); **Eli N. Glezer**, Del Mar, CA (US); **Anson Hsu**, San Diego, CA (US); **Cory Spivey**, San Diego, CA (US)
(73) Assignee: **Singular Genomics Systems, Inc.**, La Jolla, CA (US)
(**) Term: **15 Years**
(21) Appl. No.: **29/837,496**
(22) Filed: **May 5, 2022**
(51) **LOC (13) Cl.** **24-02**
(52) **U.S. Cl.**
USPC **D24/224**
(58) **Field of Classification Search**
USPC D24/127, 130, 133, 146, 147, 115, 121, D24/216, 222, 223, 224, 225, 226, 231, D24/232; D9/520, 521, 523, 543, 563, D9/575, 530, 517
CPC A61J 1/10; G01N 31/22; G01N 35/00029; G01N 35/1004; G01N 21/64; B01L 2300/0816; B01L 3/5082; B01L 3/08; B01L 3/502; B01L 3/5085; B01L 3/508; H04N 5/225; H04N 9/04; H04N 9/097; G02B 21/16; G02B 21/26; G02B 21/08
See application file for complete search history.

D297,212 S 8/1988 Stavish
4,948,563 A 8/1990 Kanewske, III
D325,259 S 4/1992 Andersen et al.
5,152,965 A 10/1992 Fisk et al.
D342,140 S 12/1993 Sakagami et al.
D358,219 S 5/1995 Ushikubo
D375,565 S 11/1996 Autrey et al.
D380,553 S 7/1997 Riekkinen
5,788,928 A 8/1998 Carey et al.
D406,351 S 3/1999 Yamazaki et al.
D407,826 S 4/1999 Yamazaki et al.
6,059,443 A 5/2000 Casey
D502,268 S 2/2005 Sakai et al.
D630,765 S 1/2011 Winkenbach et al.
D674,481 S * 1/2013 DeCoste D24/115
D731,642 S * 6/2015 Cehajic A61J 1/00
D24/115
D747,813 S 1/2016 Onishi et al.
D768,871 S 10/2016 Onishi et al.
D769,456 S 10/2016 Dulaff
D770,637 S 11/2016 Pansare et al.
D784,552 S 4/2017 Onishi et al.

(Continued)

Primary Examiner — Samantha Q Lawrence
(74) *Attorney, Agent, or Firm* — Mintz, Levin, Cohn, Ferris, Glovsky and Popeo, P.C.

(57) **CLAIM**

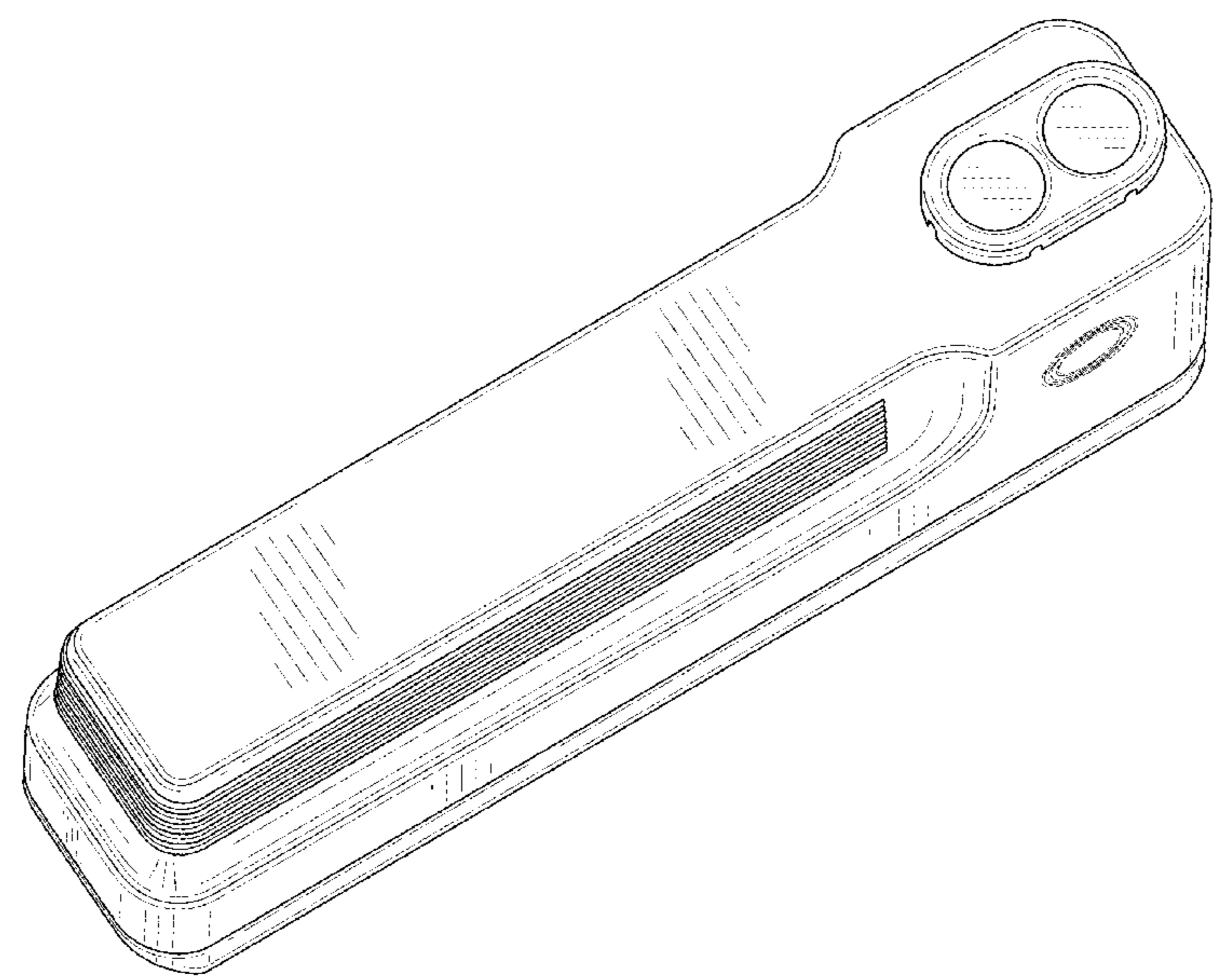
The ornamental design for a wash bottle, as shown and described.

DESCRIPTION

FIG. 1 is a front, top, and right side perspective view of a wash bottle of our design;
FIG. 2 is a right side view thereof;
FIG. 3 is a left side view thereof;
FIG. 4 is a front view thereof;
FIG. 5 is a rear view thereof;
FIG. 6 is a top view thereof; and,
FIG. 7 is a bottom view thereof.

1 Claim, 4 Drawing Sheets

(56) **References Cited**
U.S. PATENT DOCUMENTS
4,328,185 A 5/1982 Reasons et al.
D282,244 S 1/1986 Santoiemmo
D287,638 S 1/1987 Moore et al.
D296,668 S 8/1988 Stavish



(56)

References Cited

U.S. PATENT DOCUMENTS

D784,553	S	4/2017	Onishi et al.	
D879,950	S *	3/2020	Imori	D24/112
D884,879	S *	5/2020	Hanafusa	D24/121
D912,804	S *	3/2021	Sato	D24/114
D921,219	S *	6/2021	Johnson	D24/224
D923,789	S *	6/2021	Imori	D24/146
D925,036	S *	7/2021	He	D24/146
D935,011	S *	11/2021	Adam	D24/115
D948,028	S *	4/2022	Adam	D24/115
D950,768	S *	5/2022	Conway	D24/224
D960,390	S *	8/2022	Masuda	D24/224
11,415,515	B2 *	8/2022	Trintchouk	H04N 9/097
2004/0115099	A1	6/2004	Smith	
2012/0105837	A1	5/2012	Ingber	
2017/0297026	A1	10/2017	Onishi et al.	
2019/0299213	A1	10/2019	Fletcher et al.	

* cited by examiner

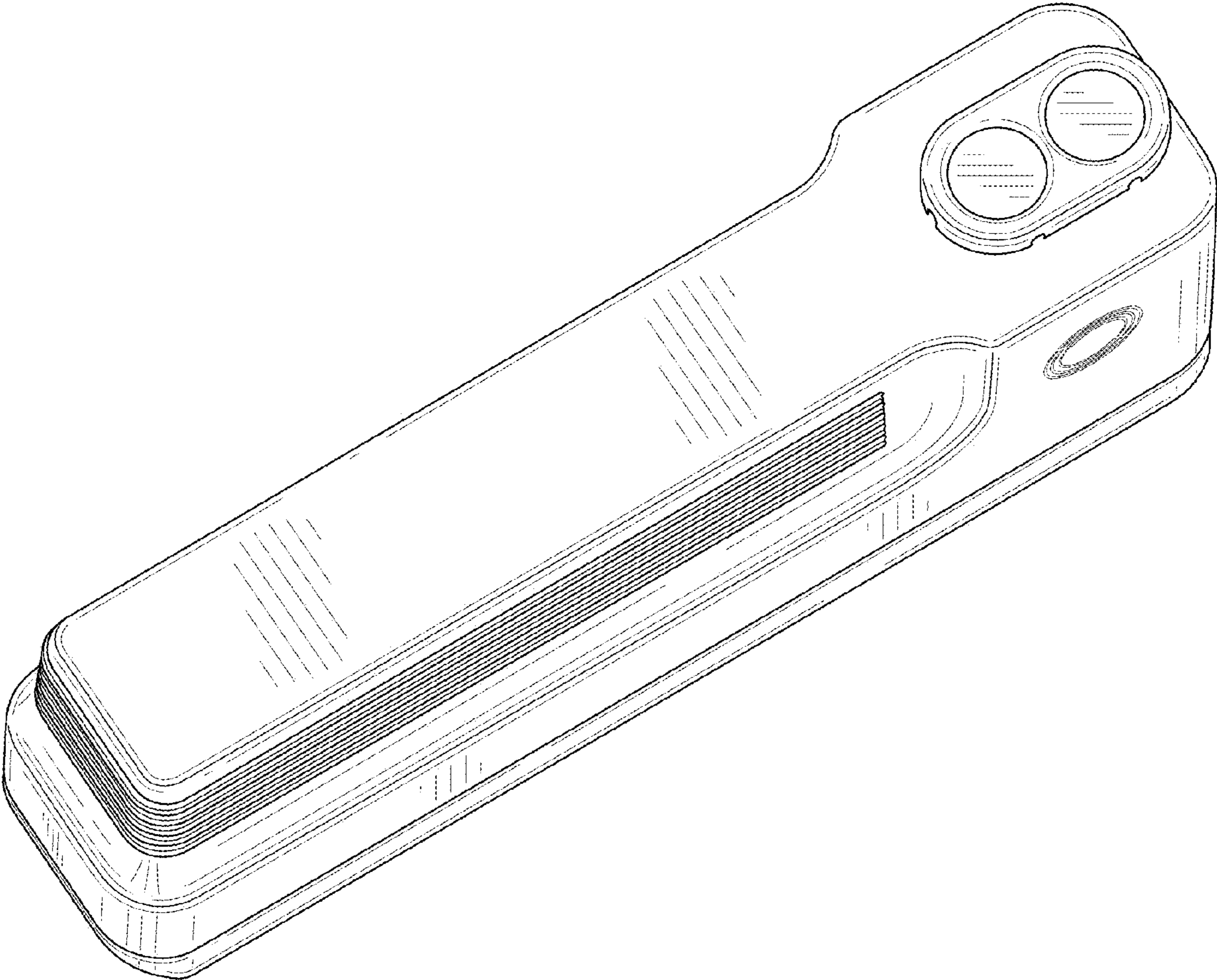


FIG. 1

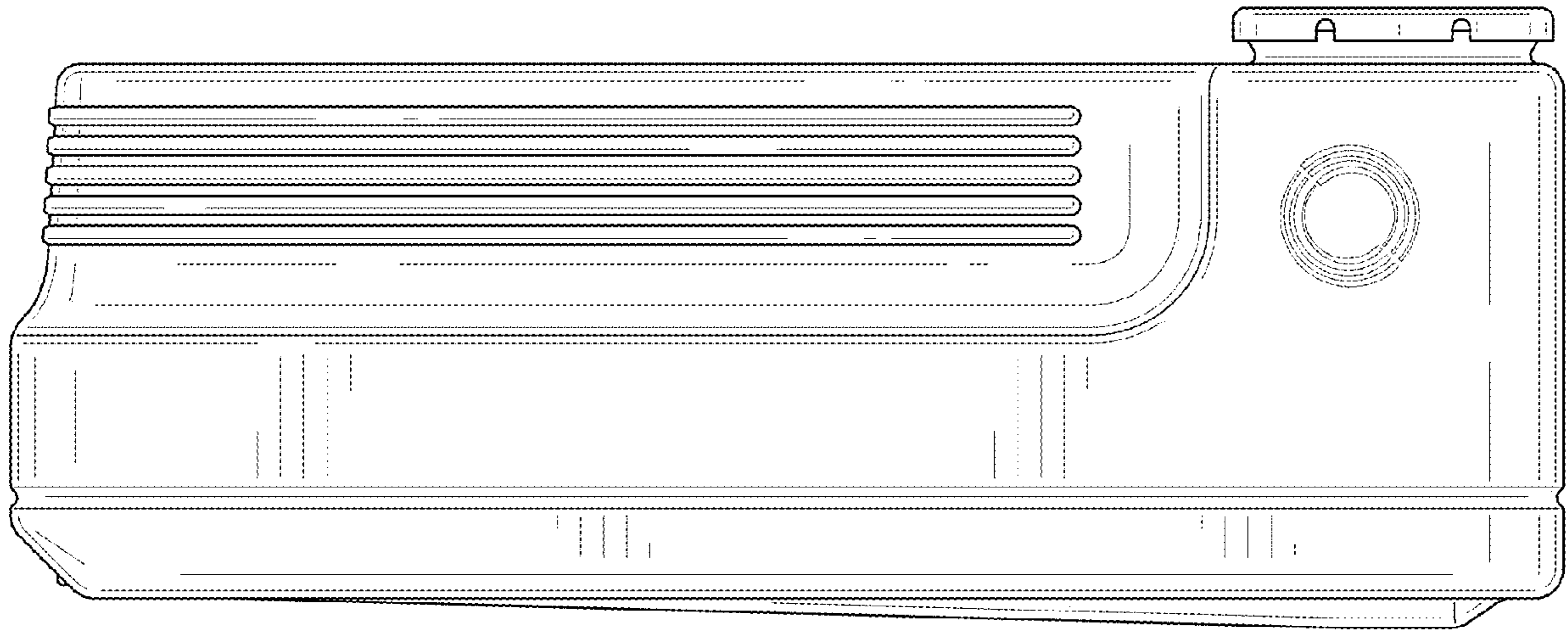


FIG. 2

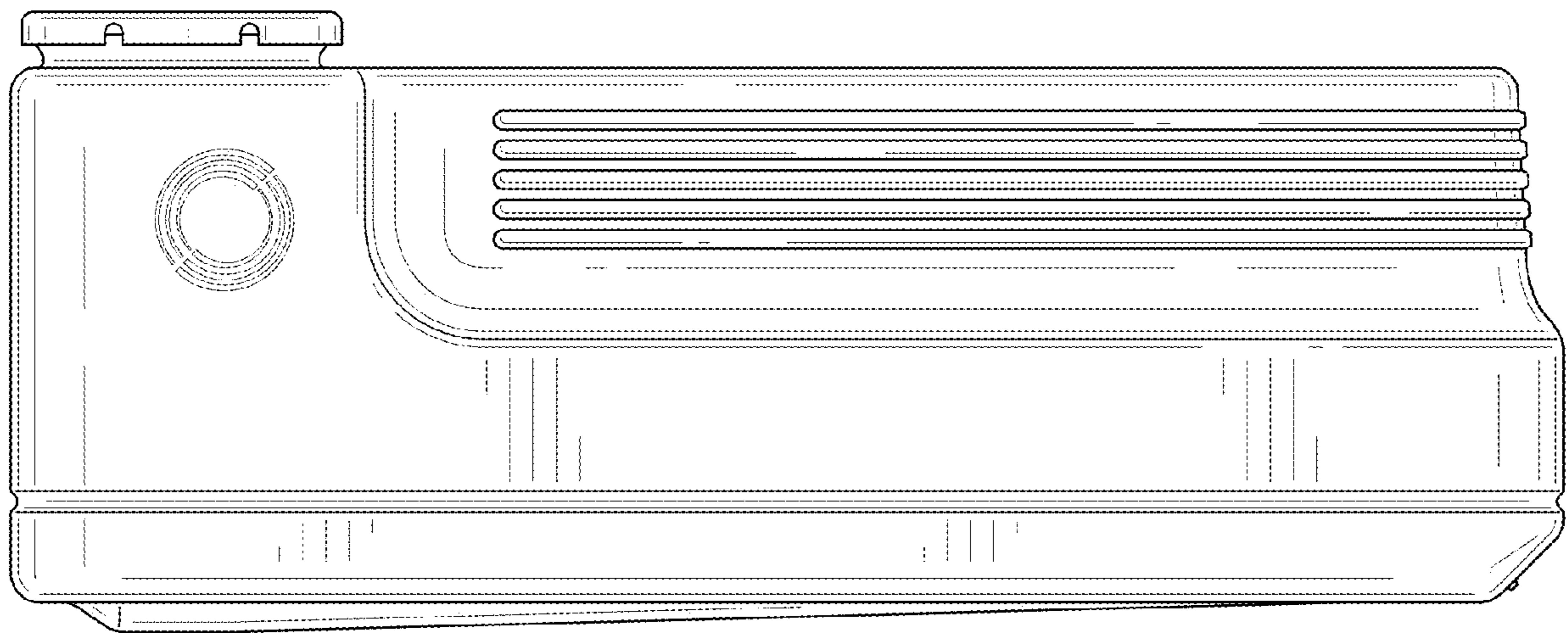


FIG. 3

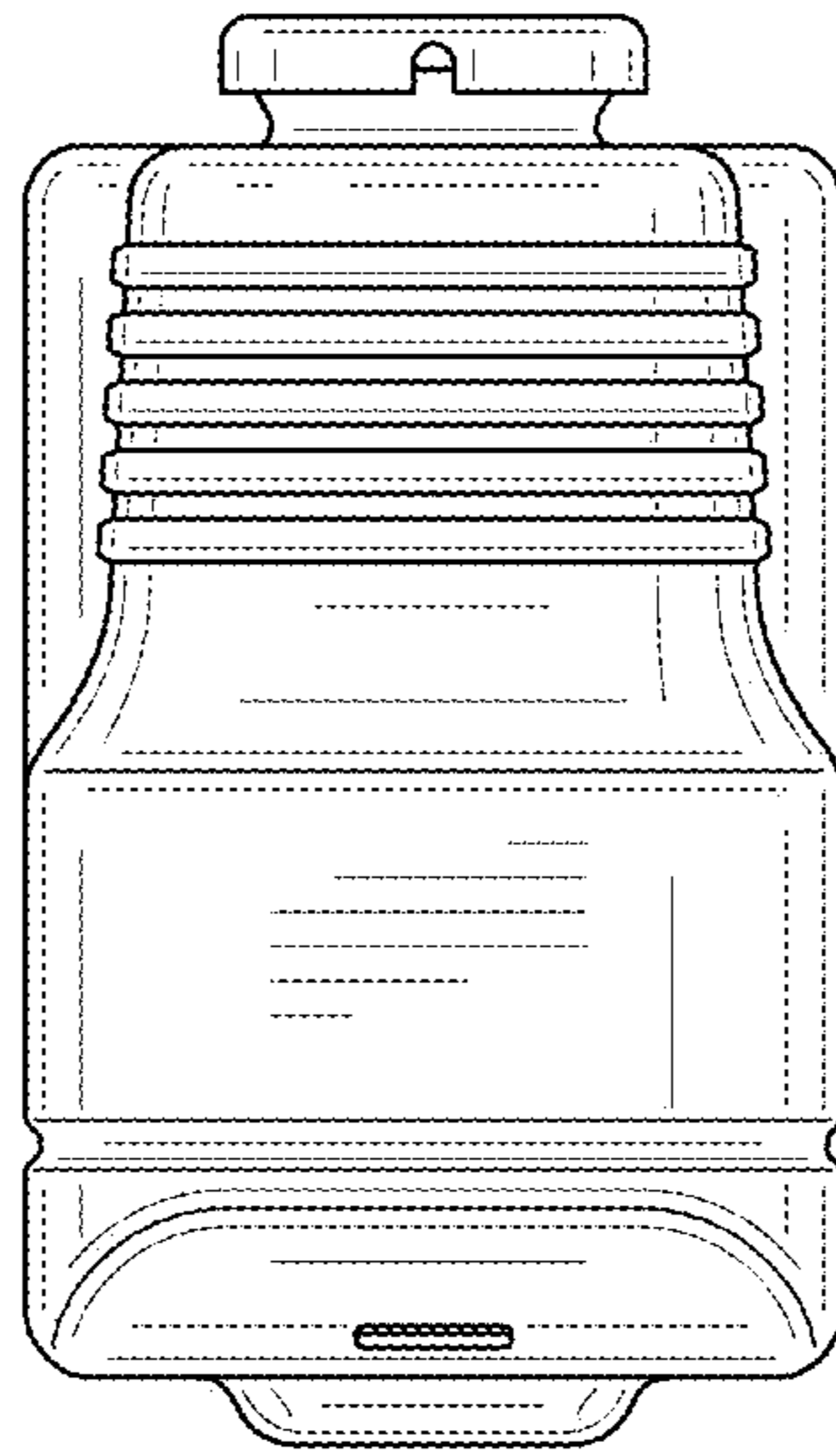


FIG. 4




FIG. 5




FIG. 6

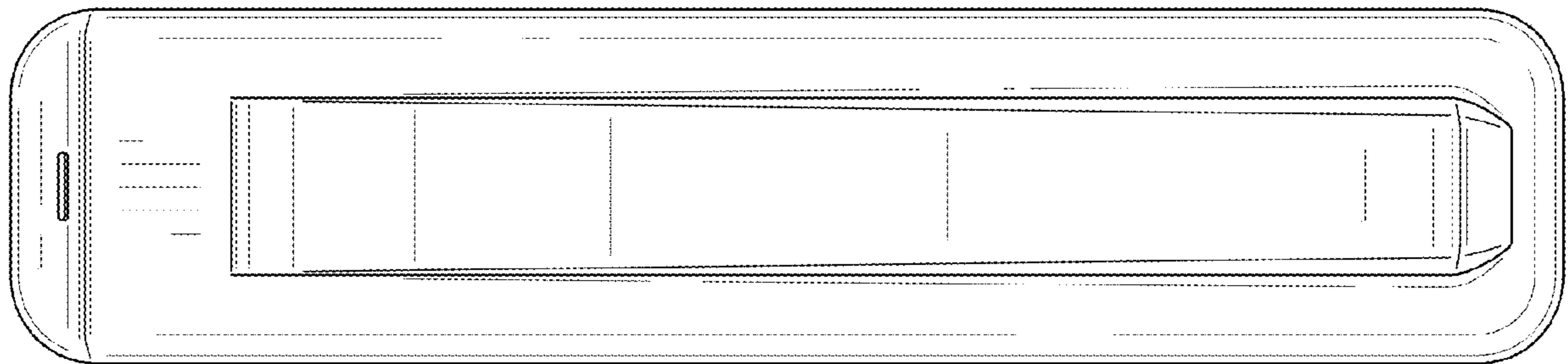


FIG. 7