



US00D970235S

(12) **United States Design Patent**  
**Mao**

(10) **Patent No.:** **US D970,235 S**

(45) **Date of Patent:** **\*\* Nov. 22, 2022**

- (54) **HAT ORGANIZER**
- (71) Applicant: **Qiong Mao**, Shenzhen (CN)
- (72) Inventor: **Qiong Mao**, Shenzhen (CN)
- (73) Assignee: **Qiong Mao**, Shenzhen (CN)
- (\*\*) Term: **15 Years**
- (21) Appl. No.: **29/845,738**
- (22) Filed: **Jul. 11, 2022**
- (51) **LOC (13) Cl.** ..... **06-08**
- (52) **U.S. Cl.**  
USPC ..... **D6/326; D6/328**
- (58) **Field of Classification Search**  
USPC ..... D6/315-328, 512-514; D8/372  
CPC ..... A47G 25/28; A47G 25/38; A47G 25/14;  
A47G 25/442; A47G 25/483; A47G  
25/485; A47G 25/4023; Y10S 223/04;  
A47F 5/0006  
See application file for complete search history.

D364,280	S	*	11/1995	Maynard	.....	D6/326
D469,262	S	*	1/2003	Umbarger	.....	D6/320
6,863,196	B1	*	3/2005	Carter	.....	A47G 25/10 211/30
D642,389	S	*	8/2011	Stumpo	.....	D6/326
D687,637	S	*	8/2013	Sheldon	.....	D6/326
D857,406	S		8/2019	Shipps		
D901,193	S	*	11/2020	Liu	.....	D6/326
D950,968	S	*	5/2022	Zhang	.....	D6/326
2005/0247652	A1	*	11/2005	Barber	.....	B44D 3/006 211/89.01

\* cited by examiner

*Primary Examiner* — Lauren R Calve

(74) *Attorney, Agent, or Firm* — Nitin Kaushik

(57) **CLAIM**

The ornamental design for a hat organizer, as shown and described.

**DESCRIPTION**

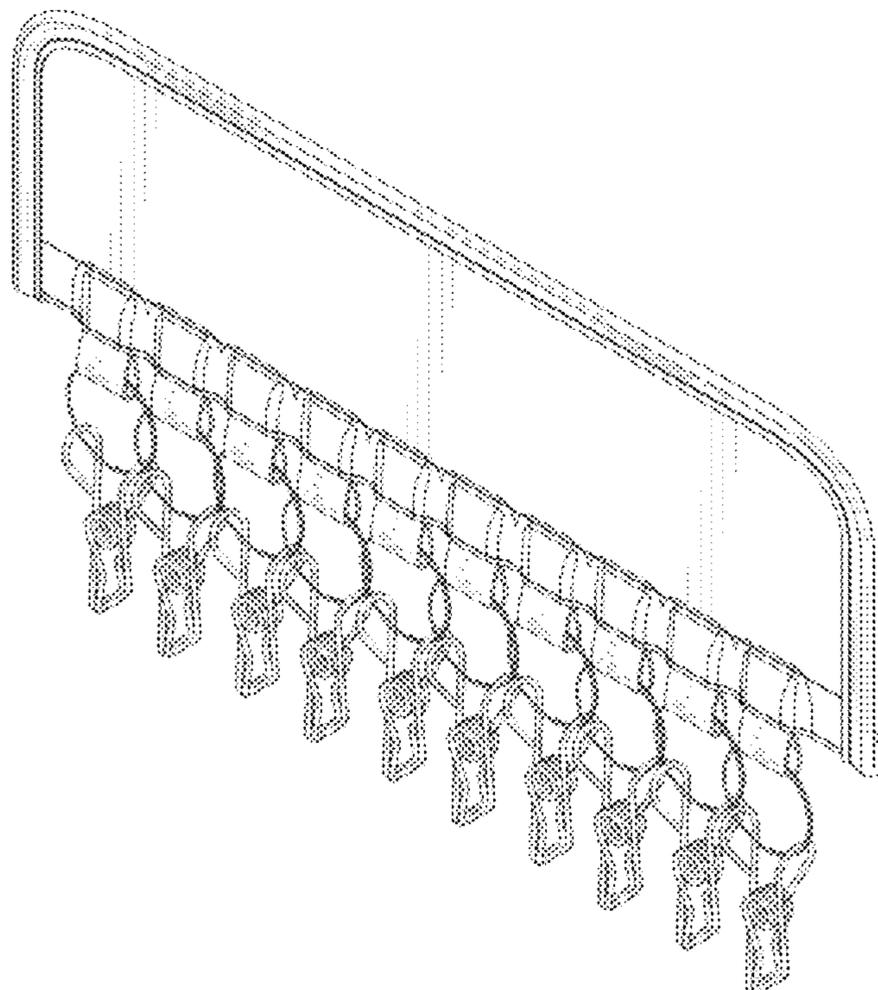
FIG. 1 is a front perspective view of a hat organizer, showing my new design;  
 FIG. 2 is a rear perspective view thereof;  
 FIG. 3 is a front view thereof;  
 FIG. 4 is a rear view thereof;  
 FIG. 5 is a left side view thereof;  
 FIG. 6 is a right side view thereof;  
 FIG. 7 is a top view thereof; and,  
 FIG. 8 is a bottom view thereof.

**1 Claim, 8 Drawing Sheets**

(56) **References Cited**

U.S. PATENT DOCUMENTS

D82,948	S	*	12/1930	Livingston	.....	D6/318
1,815,673	A	*	7/1931	Kelley	.....	A47G 25/485 294/143
1,937,646	A	*	12/1933	Fletcher	.....	D06F 57/00 211/89.01
2,191,022	A	*	2/1940	La Veau	.....	A47G 25/746 211/89.01
D142,462	S	*	10/1945	Anderson	.....	D6/326



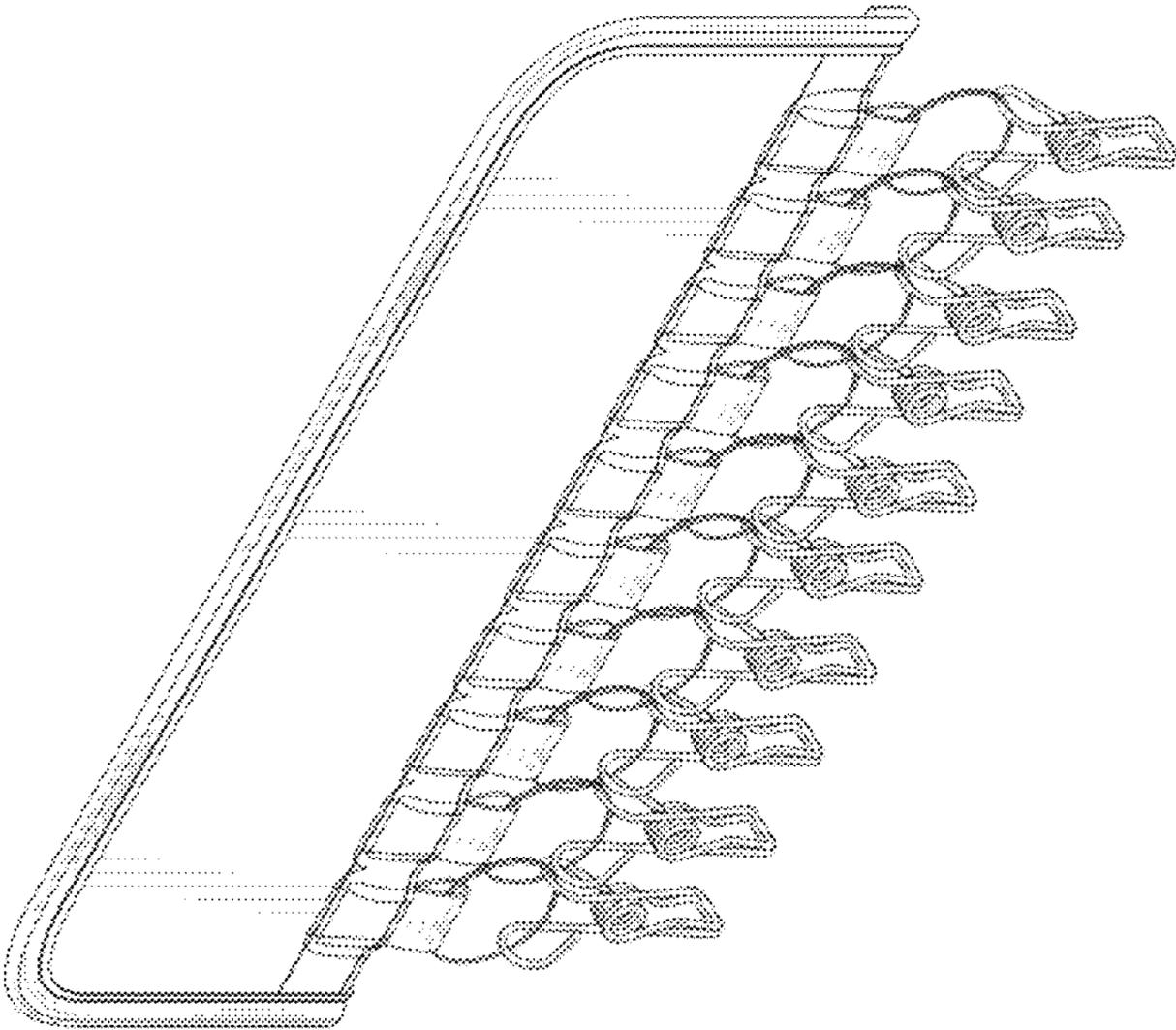


FIG. 1

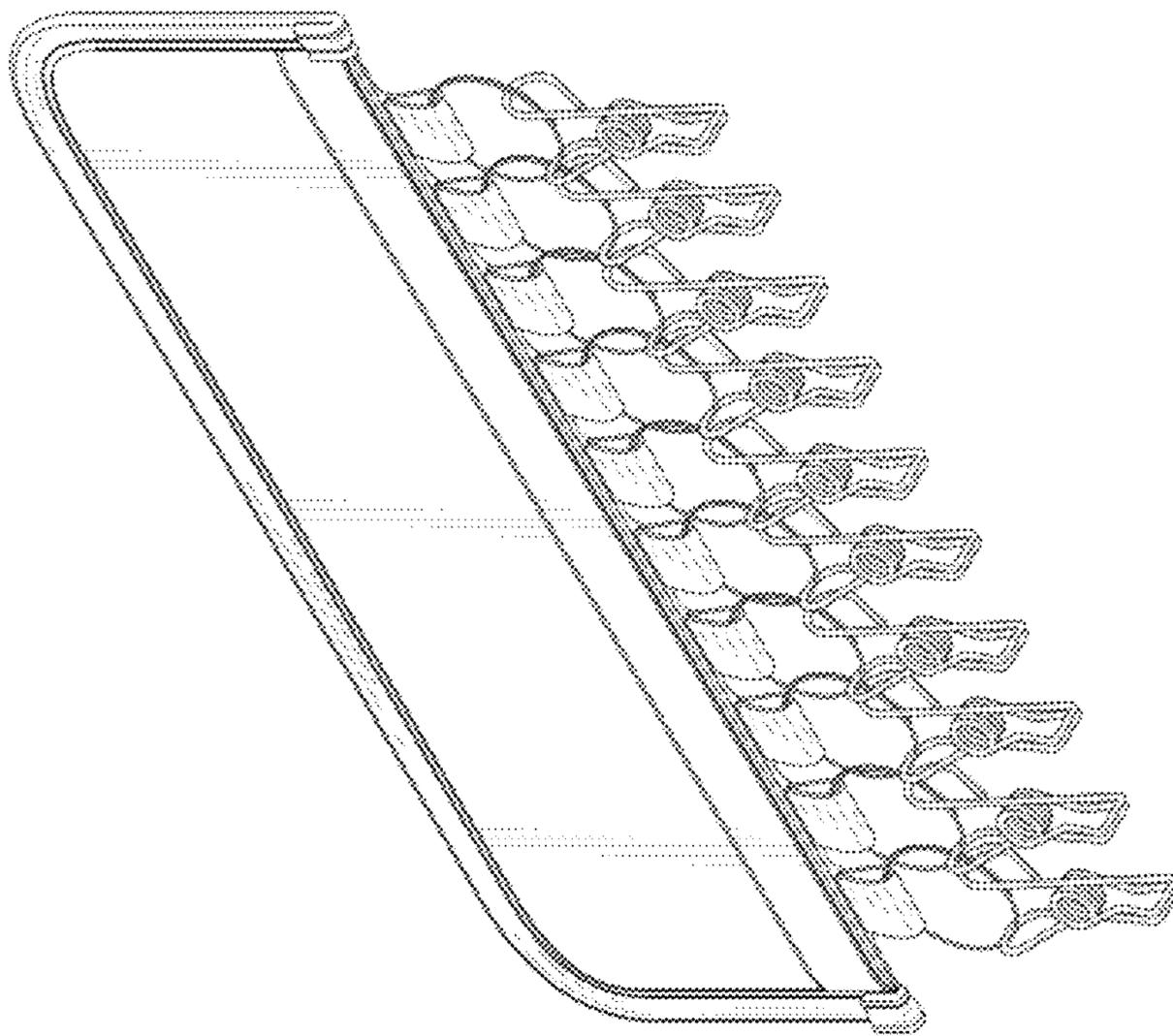


FIG. 2

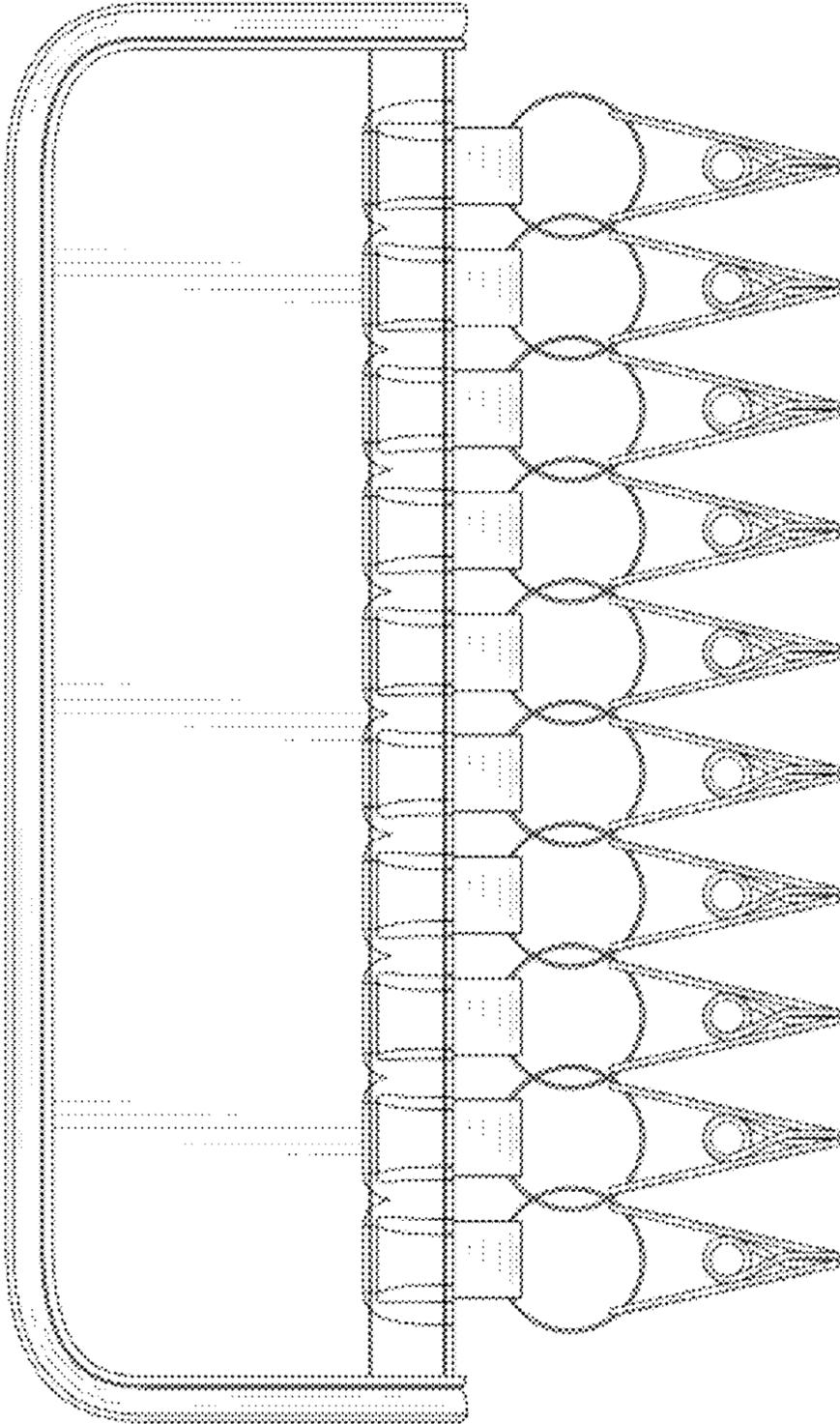


FIG. 3

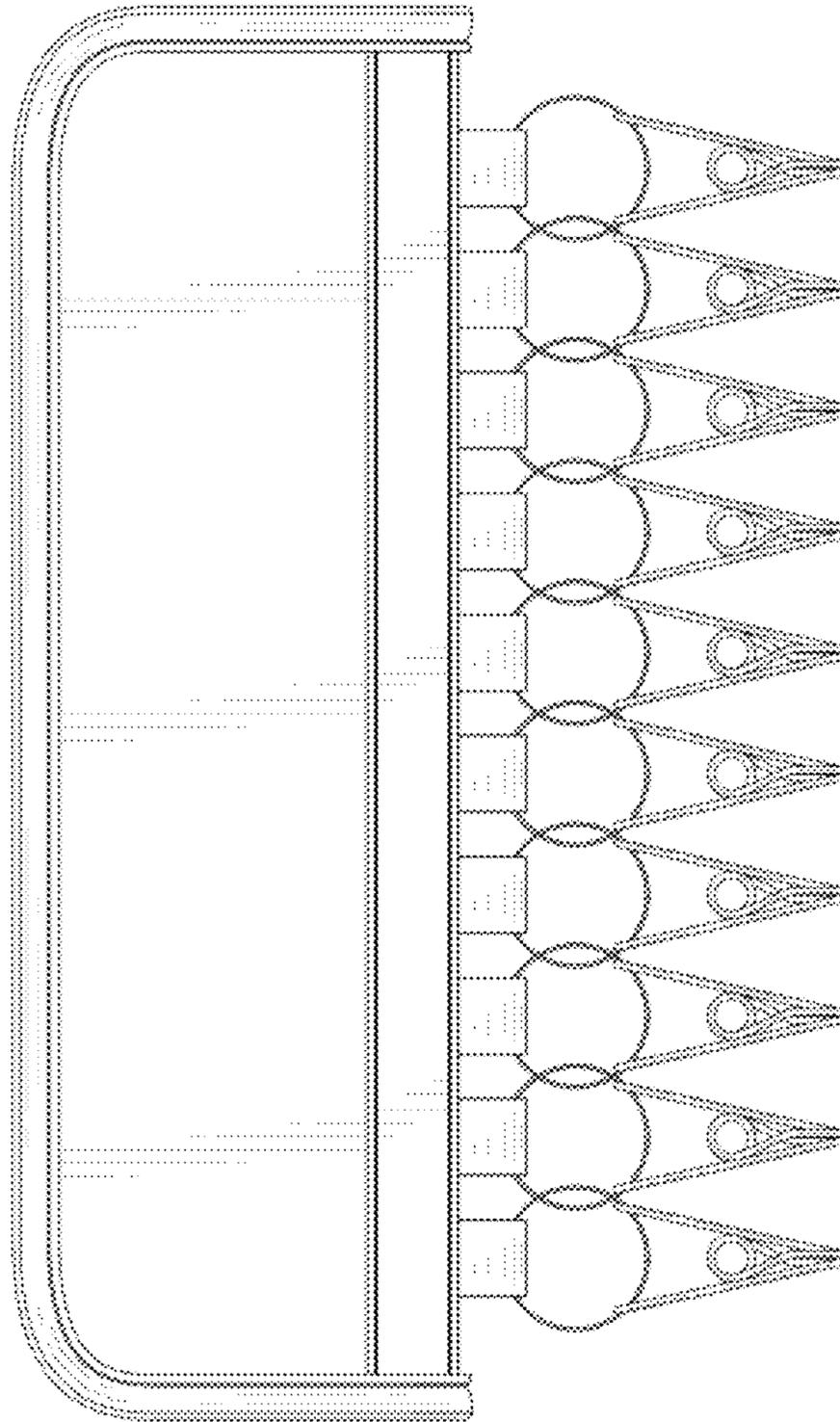


FIG. 4




FIG. 5




FIG. 6



FIG. 7



FIG. 8