



US00D959010S

(12) **United States Design Patent** (10) **Patent No.:** **US D959,010 S**
Li (45) **Date of Patent:** **** Jul. 26, 2022**

(54) **MALE MASTURBATION TOOL**
(71) Applicant: **Guangdong XISE Industrial Co. Ltd,**
Guangdong (CN)
(72) Inventor: **Hong Li,** Hunan (CN)
(73) Assignee: **Guangdong XISE Industrial Co. Ltd,**
Guangdong (CN)
(**) Term: **15 Years**
(21) Appl. No.: **29/758,405**
(22) Filed: **Nov. 15, 2020**
(51) **LOC (13) Cl.** **28-03**
(52) **U.S. Cl.**
USPC **D24/215**
(58) **Field of Classification Search**
USPC D24/141, 200, 211, 212, 213, 214, 215;
D9/418; D21/398, 399, 455, 460
CPC .. A61H 19/00; A61B 10/0058; A61B 5/4375;
A61B 5/4393; A61F 5/41
See application file for complete search history.

(56) **References Cited**
U.S. PATENT DOCUMENTS
D315,095 S * 3/1991 Wright D9/503
D526,190 S * 8/2006 Bolt D9/418
D527,252 S * 8/2006 Bolt D9/418
D559,395 S * 1/2008 Matsuura D24/216
D591,589 S * 5/2009 Myers D9/418
D782,036 S * 3/2017 Cai D24/121
D823,462 S * 7/2018 Okamura D24/121
D879,988 S * 3/2020 Zhou D24/215
D880,713 S * 4/2020 Sedic D24/215

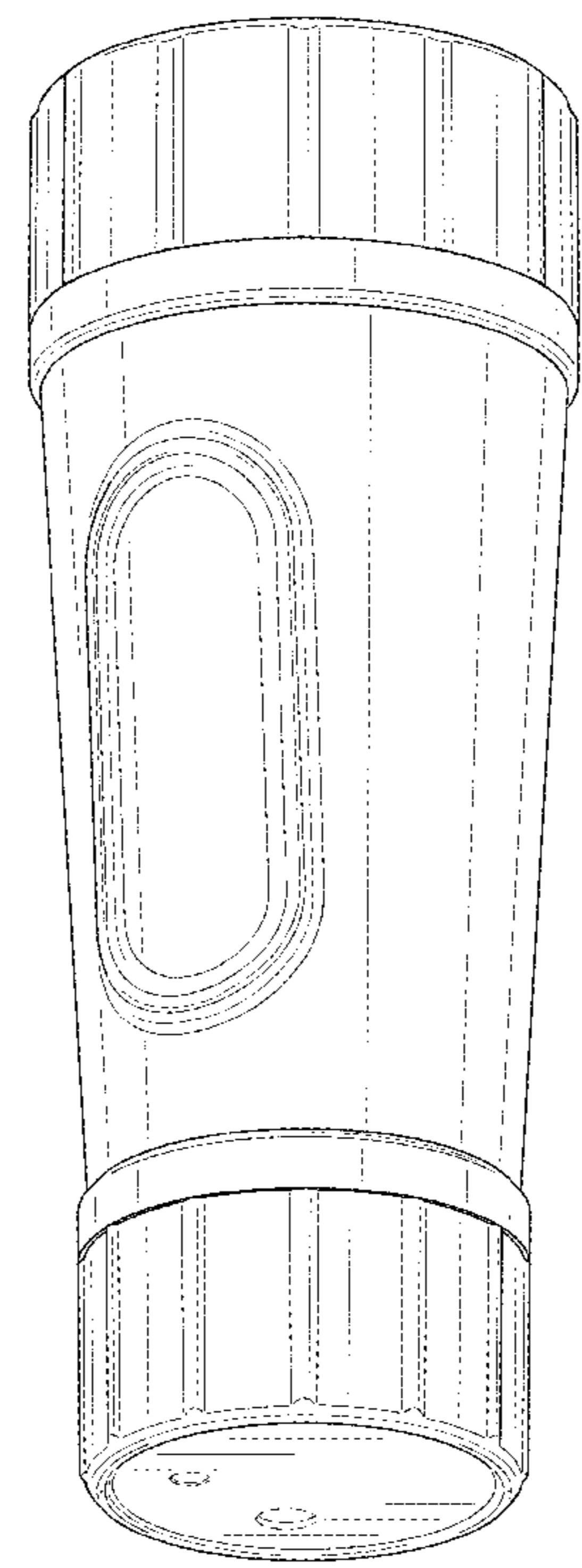
D886,318 S * 6/2020 Tsuyama D9/428
D893,040 S * 8/2020 Qiu D24/215
D895,134 S * 9/2020 Qiu D24/215
D897,551 S * 9/2020 Nasta D24/211
D918,409 S * 5/2021 Sedic D24/215
D932,645 S * 10/2021 Wu D24/215
2008/0004577 A1* 1/2008 Matsuura A61F 5/0096
604/317
2016/0136035 A1* 5/2016 Abramovitz A61H 19/32
601/136
2017/0071817 A1* 3/2017 Sanchez A61H 15/0092
2018/0049941 A1* 2/2018 Venezia A61N 5/06
2020/0046599 A1* 2/2020 Sedic A61F 5/41
* cited by examiner

Primary Examiner — Michael A Maharajh
(74) *Attorney, Agent, or Firm* — JCIP Global Inc.

(57) **CLAIM**
The ornamental design for a male masturbation tool, as shown and described.

DESCRIPTION
FIG. 1 is a perspective view of a male masturbation tool showing my new design;
FIG. 2 is a front view thereof;
FIG. 3 is a rear view thereof;
FIG. 4 is a left side view thereof;
FIG. 5 is a right side view thereof;
FIG. 6 is a top view thereof; and,
FIG. 7 is a bottom view thereof.
The broken line portions of the male masturbation tool in FIGS. 1, 6 and 7 represent unclaimed portions of the claimed design and form no part thereof.

1 Claim, 6 Drawing Sheets



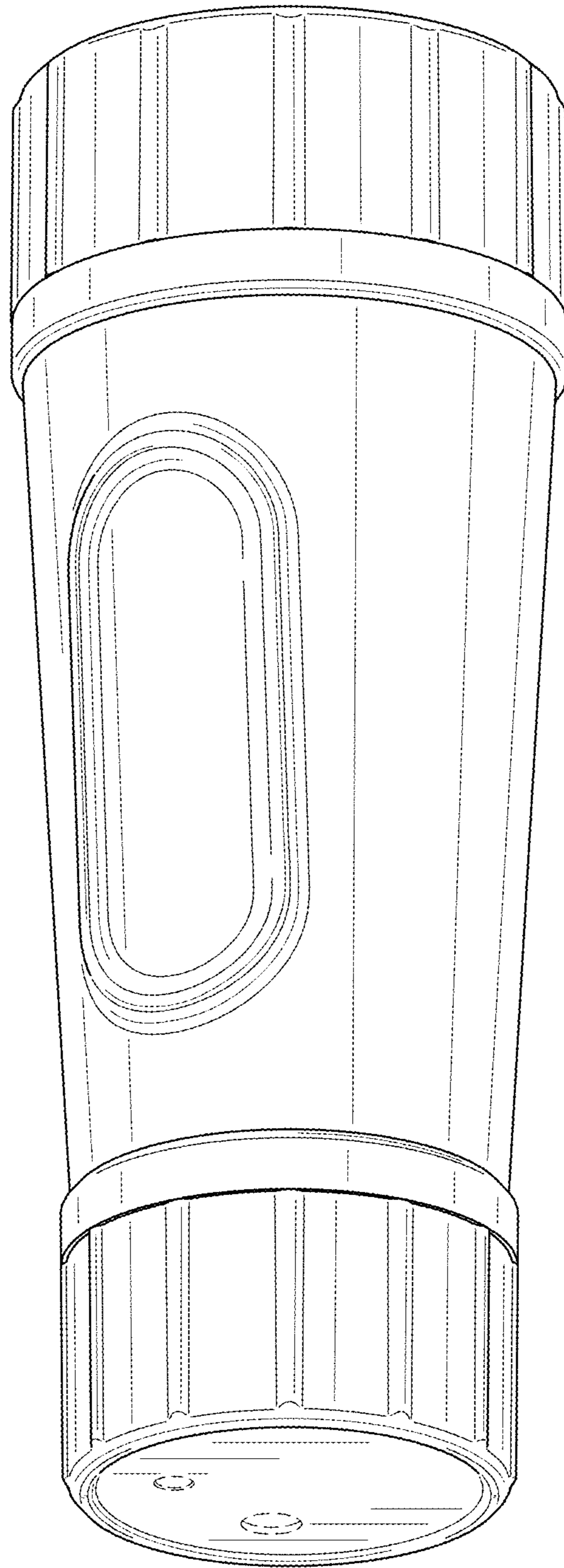


FIG. 1

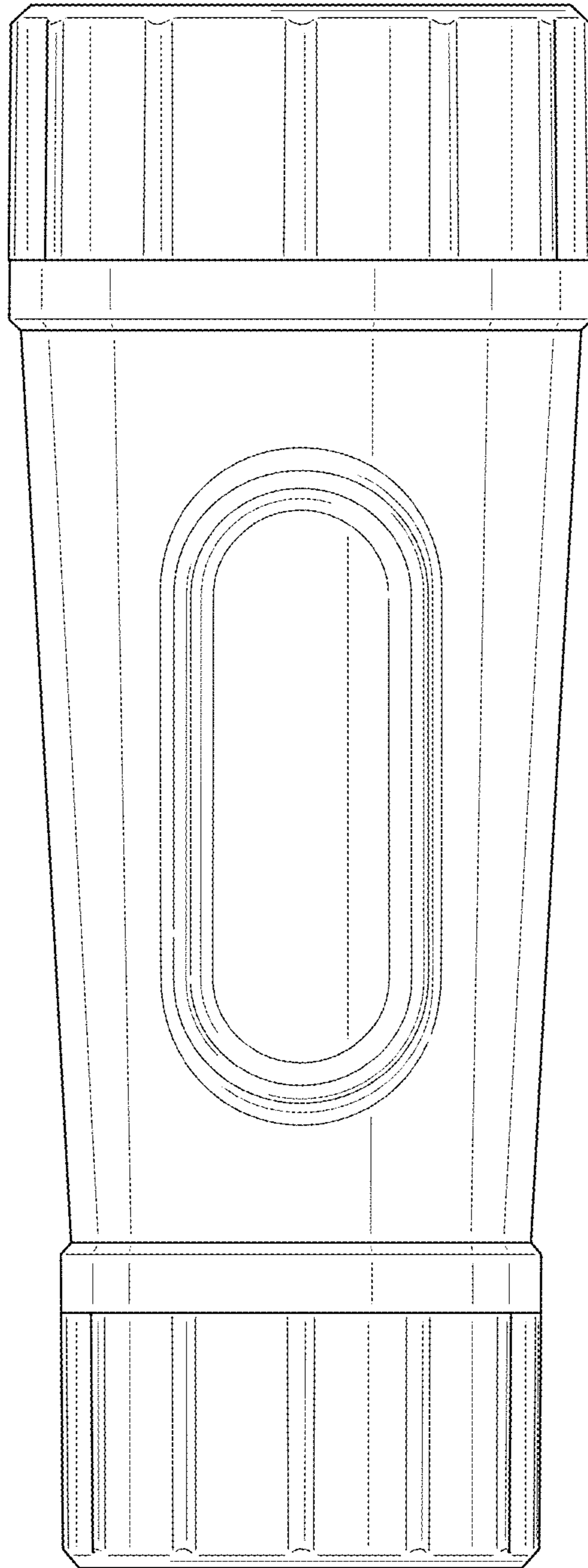


FIG. 2

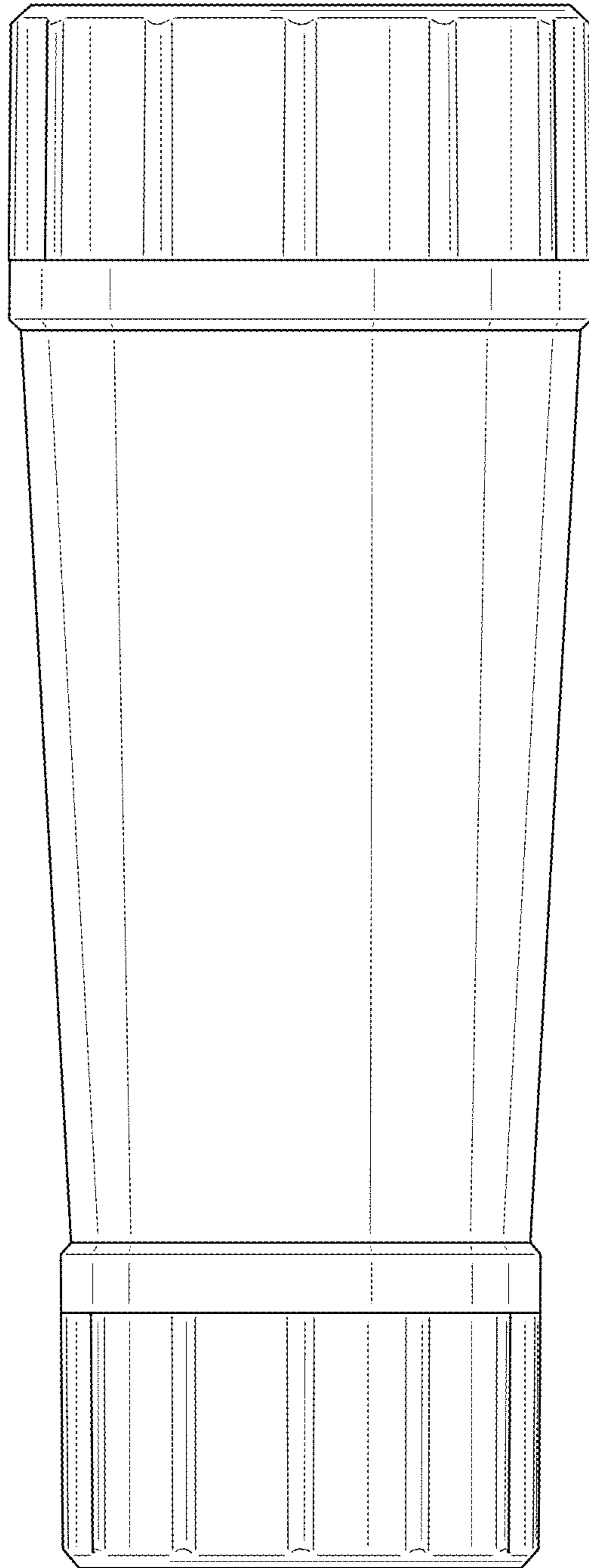


FIG. 3

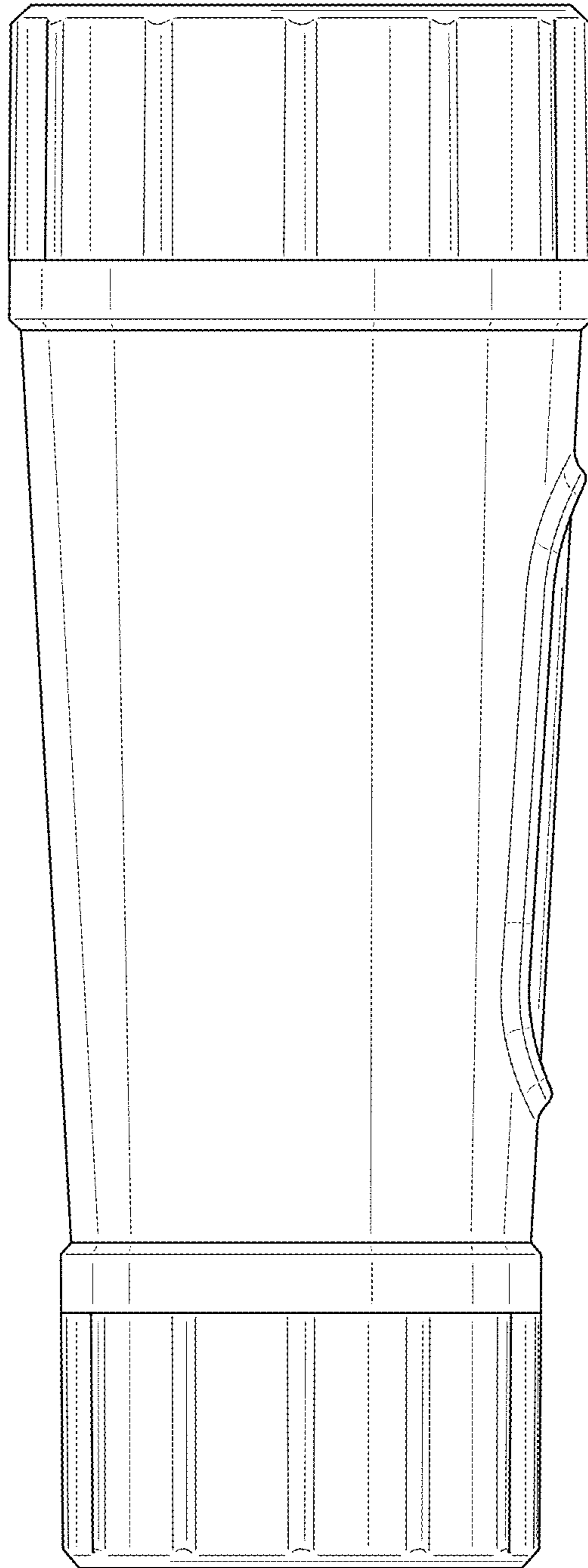


FIG. 4

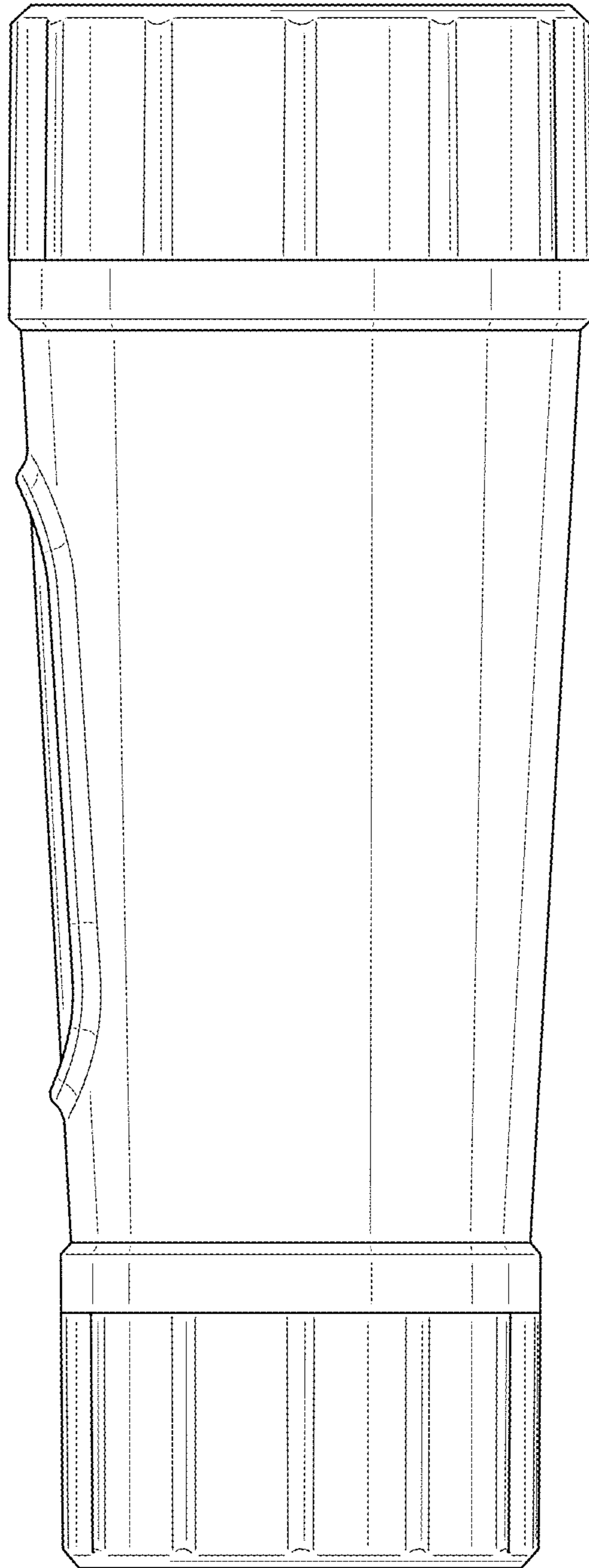


FIG. 5

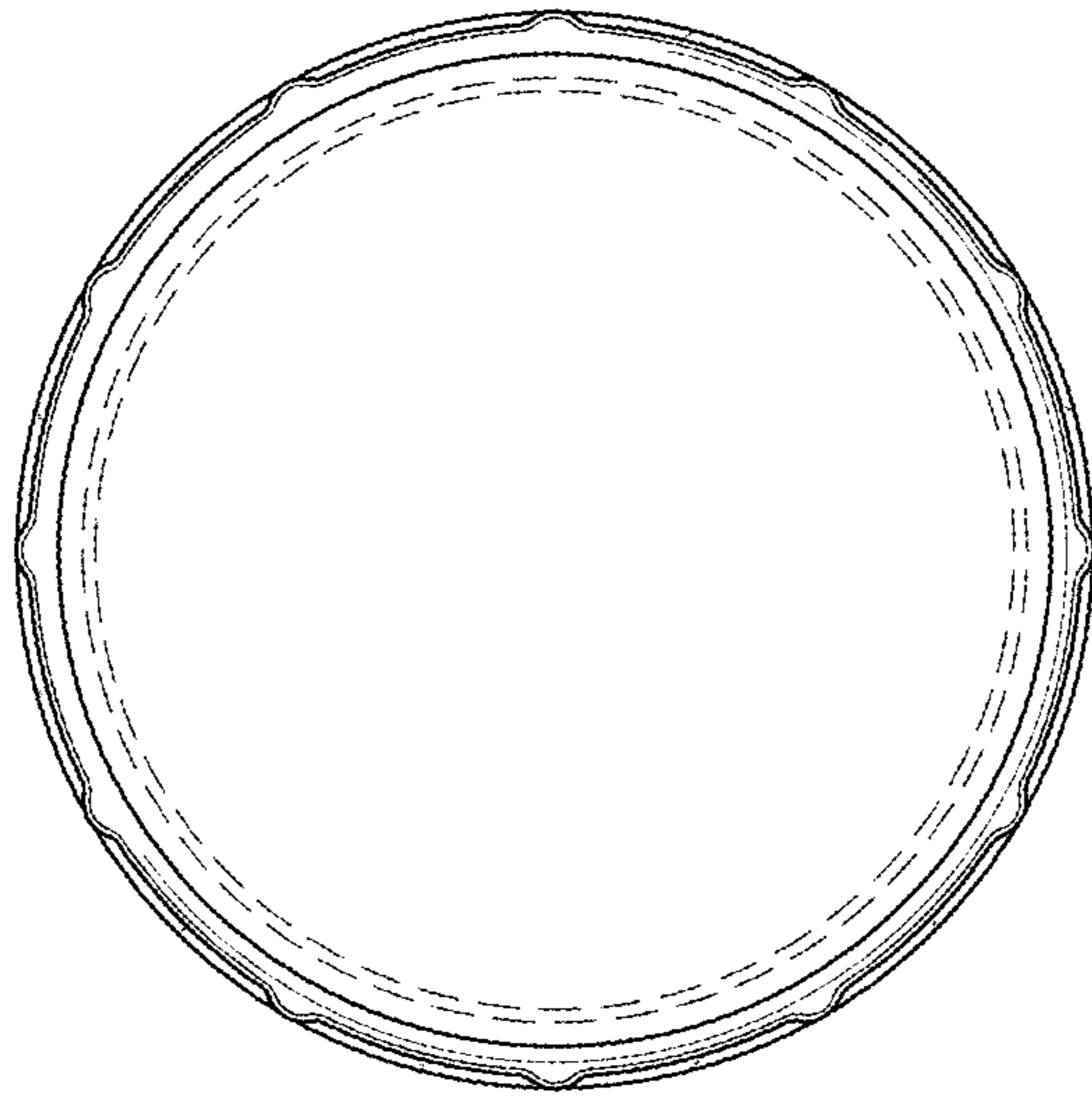


FIG. 6

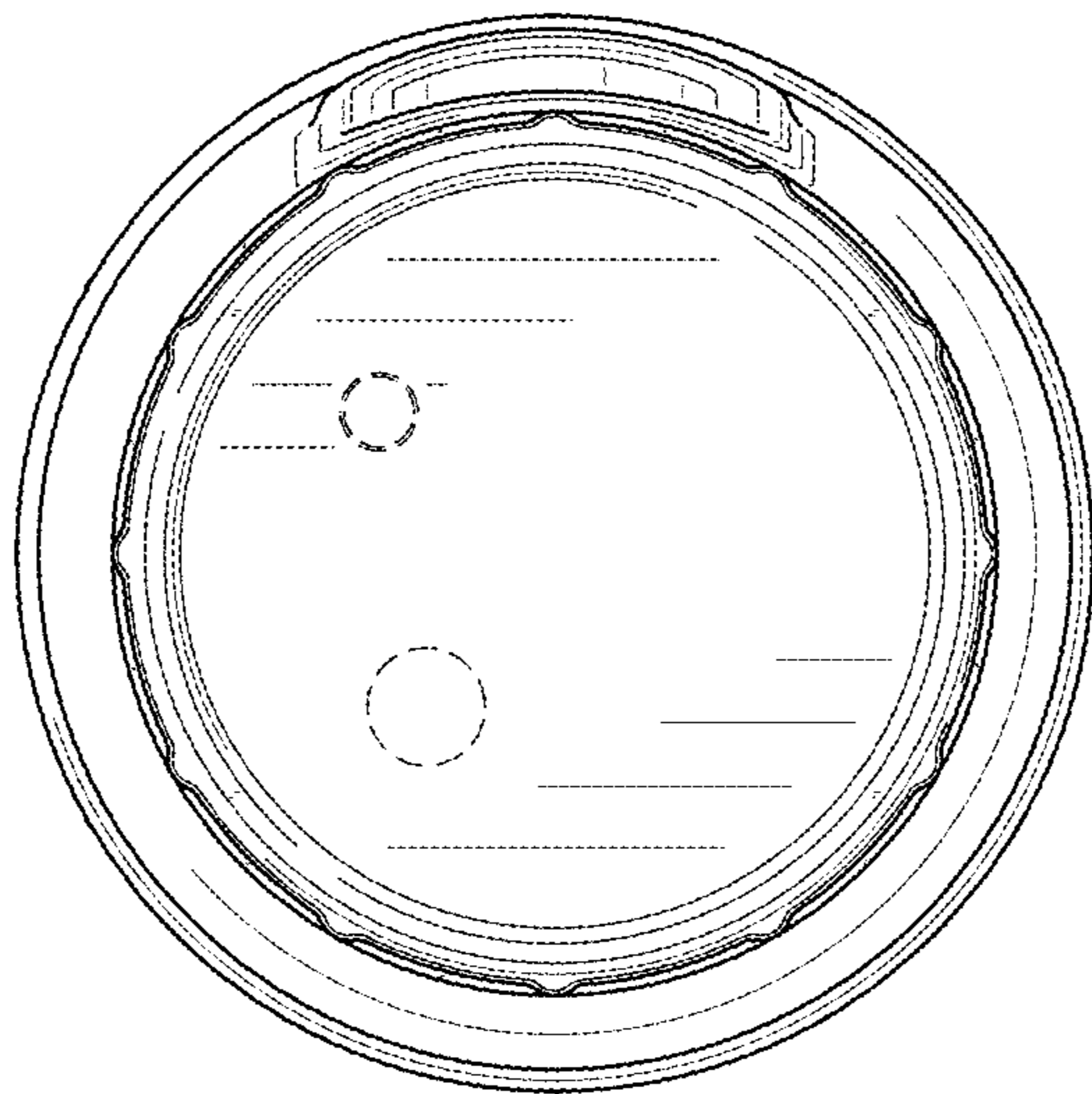


FIG. 7