



US00D955355S

(12) **United States Design Patent** (10) **Patent No.:** **US D955,355 S**
Kim (45) **Date of Patent:** **** *Jun. 21, 2022**

(54) **ELECTRONIC DEVICE**
(71) Applicant: **Samsung Electronics Co., Ltd.**,
Suwon-si (KR)
(72) Inventor: **Youngsoo Kim**, Suwon-si (KR)
(73) Assignee: **Samsung Electronics Co., Ltd.**,
Suwon-si (KR)

D856,958 S * 8/2019 Seo D14/138 G
D856,959 S * 8/2019 Seo D14/138 G
D859,345 S * 9/2019 Seo D14/138 G
D860,150 S * 9/2019 Seo D14/138 G
D872,042 S * 1/2020 Seo D14/138 G
D872,043 S * 1/2020 Seo D14/138 G
D872,703 S * 1/2020 Seo D14/138 G

(Continued)

(*) Notice: This patent is subject to a terminal disclaimer.

(**) Term: **15 Years**

(21) Appl. No.: **29/746,145**

(22) Filed: **Aug. 12, 2020**

(30) **Foreign Application Priority Data**

Jun. 8, 2020 (KR) 30-2020-0025429

(51) **LOC (13) Cl.** **14-03**

(52) **U.S. Cl.**
USPC **D14/138 G**

(58) **Field of Classification Search**
USPC D14/138 R, 496, 138 G, 138 C, 138 AD,
D14/138 AC, 138 AB, 138 AA, 248,
D14/203.1, 203.3, 203.4, 203.7, 388, 389,
D14/439, 426, 348.342, 341; D13/107,
D13/103; D21/329; D10/50
CPC G06F 3/041; G06F 3/0412; G06F 3/0488;
G06F 3/04883; G06F 1/1613; G06F
1/1692; G06F 1/1626; G06F 2200/1633;
A63H 33/3016

See application file for complete search history.

(56) **References Cited**

U.S. PATENT DOCUMENTS

D803,779 S * 11/2017 Jung D13/107
D831,605 S * 10/2018 Baik D14/138 G
D839,848 S * 2/2019 Baik D14/138 G

FOREIGN PATENT DOCUMENTS

GB 8205573000-1000 * 12/2019
GB 8206124000-1000 * 1/2020
GB 8206124000-2000 * 1/2020

OTHER PUBLICATIONS

Samsung Galaxy A51, www.amazon.com, Dec. 20, 2019. https://
www.amazon.com/Samsung-Galaxy-SM-A515F-DS-Unlocked/dp/
B082YG1L4B/ (Year: 2019).*

(Continued)

Primary Examiner — Llorellys Martinez
Assistant Examiner — Kwabena A. Ankobiah
(74) *Attorney, Agent, or Firm* — NSIP Law

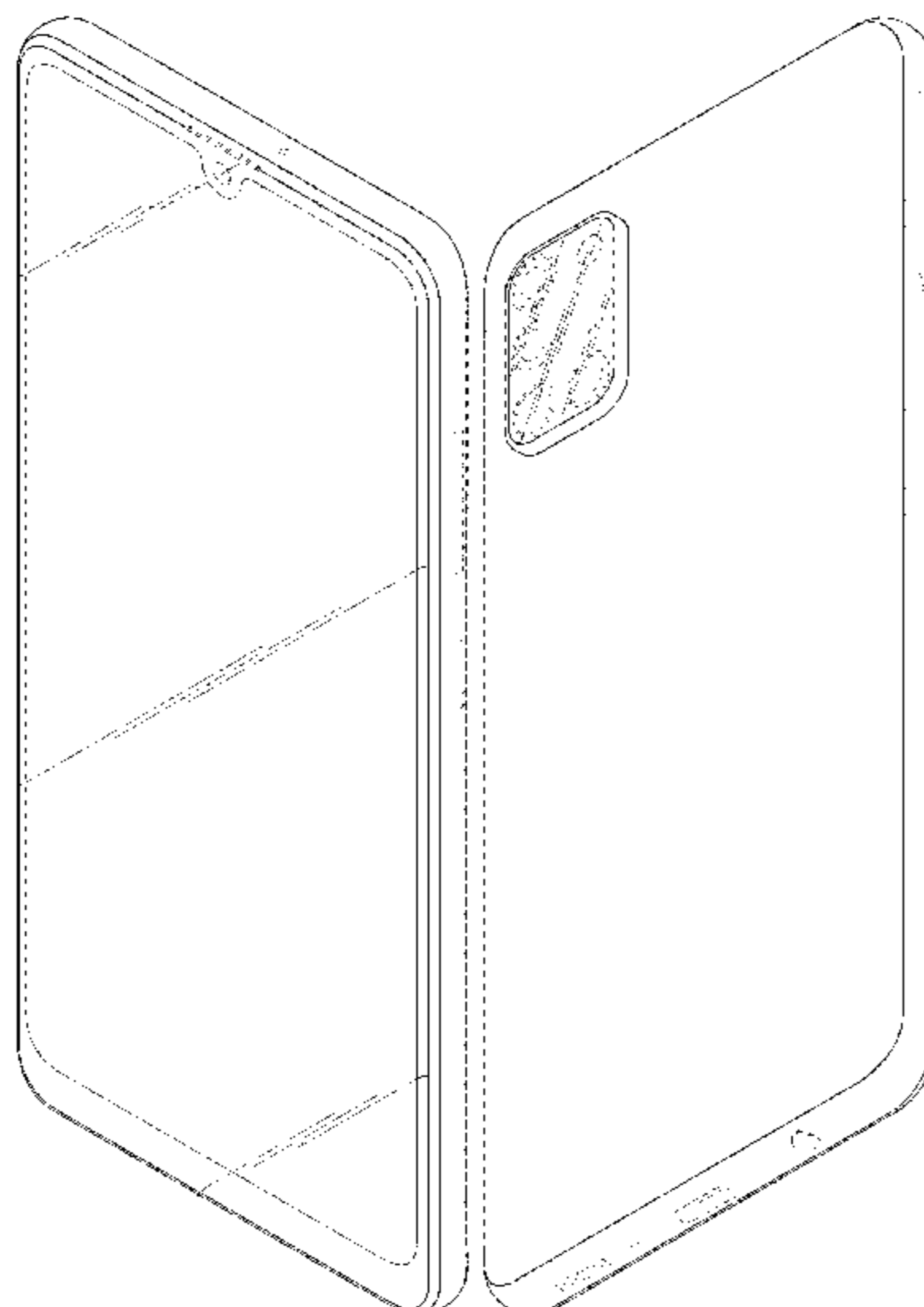
(57) **CLAIM**

I claim the ornamental design for an electronic device, as shown and described.

DESCRIPTION

FIG. 1 is a front perspective view of an electronic device showing my new design;
FIG. 2 is a front view thereof;
FIG. 3 is a rear view thereof;
FIG. 4 is a left-side view thereof;
FIG. 5 is a right-side view thereof;
FIG. 6 is a top view thereof;
FIG. 7 is a bottom view thereof; and,
FIG. 8 is a rear perspective view thereof.
The broken lines in the figures depict portions of the electronic device that form no part of the claimed design.

1 Claim, 6 Drawing Sheets



(56)

References Cited

U.S. PATENT DOCUMENTS

D873,230	S	*	1/2020	Seo	D14/138	G
D875,700	S	*	2/2020	Seo	D14/138	G
D889,425	S	*	7/2020	Choi	D14/138	G
D890,112	S	*	7/2020	Park	D14/138	G
D904,995	S	*	12/2020	Baek	D14/138	G
D912,001	S	*	3/2021	Seo	D14/138	G
D919,589	S	*	5/2021	Ji	D14/138	G
D924,828	S	*	7/2021	Oh	D14/138	G
D933,052	S	*	10/2021	Park	D14/248	
D934,858	S	*	11/2021	Akana	D14/341	
D939,485	S	*	12/2021	Kim	D14/248	
D939,486	S	*	12/2021	Kim	D14/248	
D939,487	S	*	12/2021	Kim	D14/248	

OTHER PUBLICATIONS

New Samsung Note 10 Lite, www.gsmartscenter.com, Feb. 24, 2020. <https://www.gsmartscenter.com/blog/new-samsung-note-10-lite-s10-lite/> (Year: 2020).*

Samsung Galaxy S10 Lite, in mashable.com, Feb. 21, 2020. <https://in.mashable.com/galaxy-s10-lite/11608/samsung-galaxy-s10-lite-review-oneplus-has-serious-competition-and-its-not-from-a-chinese-counterpar> (Year: 2020).*

* cited by examiner

FIG. 1

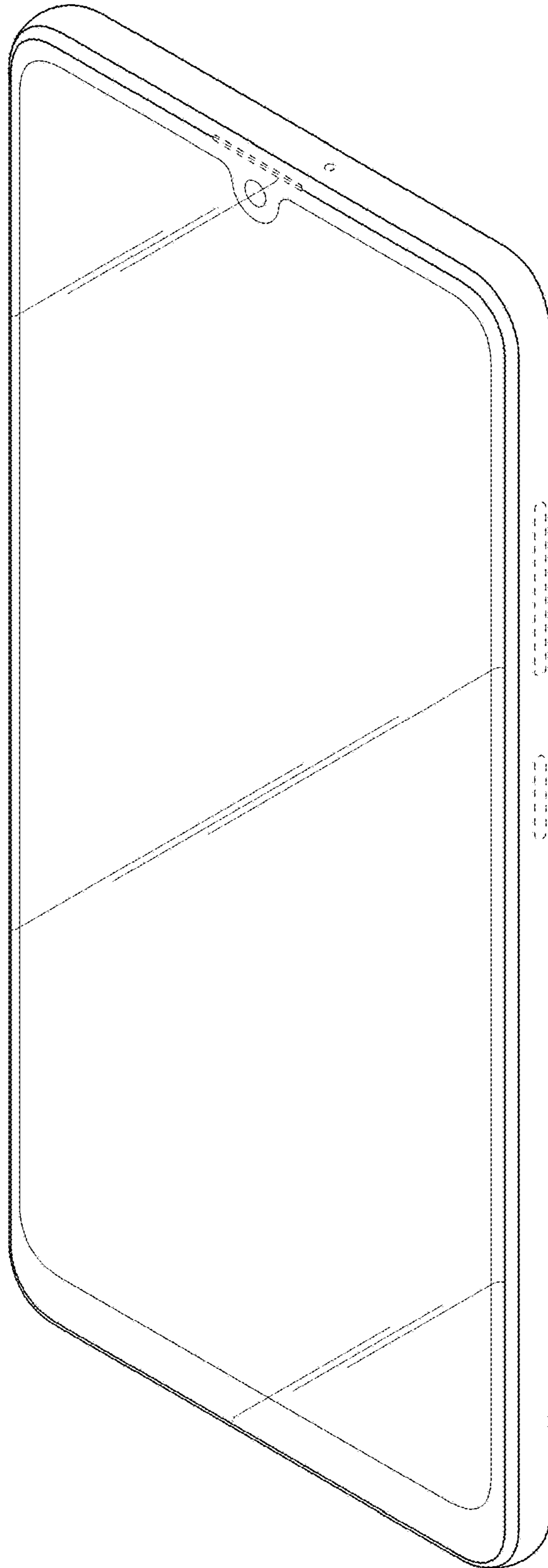


FIG.2




FIG.3




FIG.4



FIG.5




FIG.6

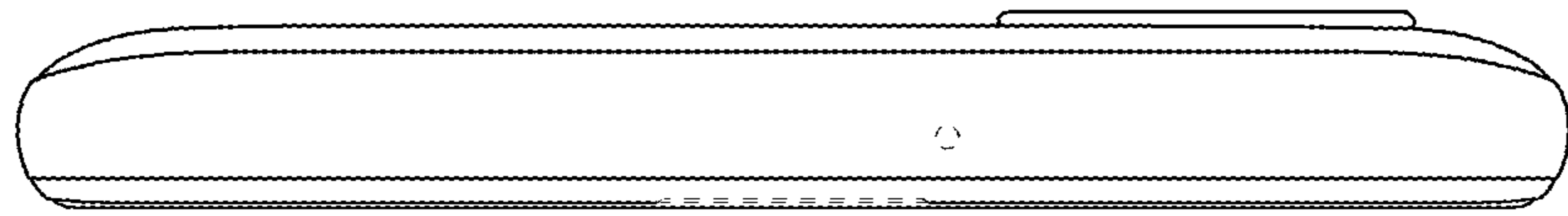


FIG.7

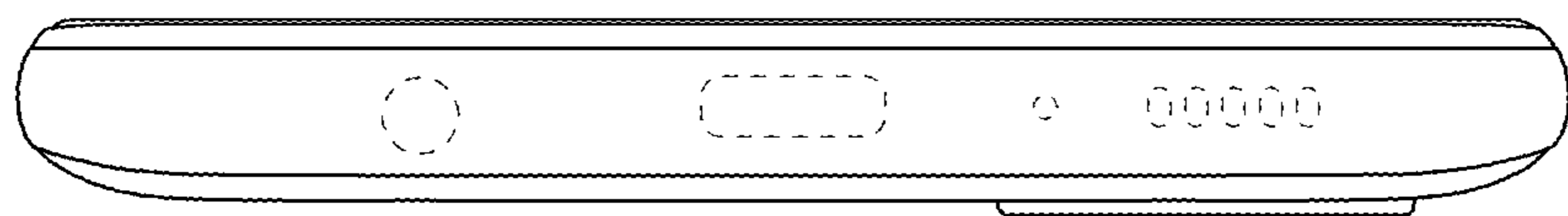


FIG.8

