



US00D951046S

(12) **United States Design Patent** (10) **Patent No.:** **US D951,046 S**
Horne (45) **Date of Patent:** **** May 10, 2022**

(54) **BLADE** 7,020,969 B2 * 4/2006 Roberson B26B 5/00
30/152
(71) Applicant: **Alliance Sports Group, L.P.**, Fort Worth, TX (US) D561,295 S * 2/2008 Taylor D22/118
D562,932 S * 2/2008 Taylor D22/118
D751,882 S * 3/2016 Bloch D8/20
9,687,987 B2 * 6/2017 Bloch B26B 5/00
(72) Inventor: **Gregory Lee Horne**, Euless, TX (US) D869,254 S * 12/2019 Bloch D8/20
D909,170 S * 2/2021 Bloch D8/99
(73) Assignee: **Alliance Sports Group, L.P.**, Fort Worth, TX (US) D912,969 S * 3/2021 Scimone D3/18
D918,683 S * 5/2021 Bloch D8/20
D919,390 S * 5/2021 Bloch D8/20
(**) Term: **15 Years** 2004/0231169 A1 * 11/2004 Roberson B26B 1/04
30/321
(21) Appl. No.: **29/758,622** 2014/0345147 A1 * 11/2014 Frazer B26B 5/00
30/336

FOREIGN PATENT DOCUMENTS

CN 306867913 * 10/2021

* cited by examiner

Primary Examiner — Elizabeth A. Albert
(74) *Attorney, Agent, or Firm* — Thorpe North & Western, LLP

(22) Filed: **Nov. 17, 2020**
(51) **LOC (13) Cl.** **08-03**
(52) **U.S. Cl.**
USPC **D8/20**
(58) **Field of Classification Search**
USPC D8/20, 90, 91, 98-100, 104, 105;
D15/139; D22/118
CPC .. B23D 61/121; B23D 61/123; B23D 61/126;
B23D 61/128; B26B 3/06; B26B 5/00;
B26B 5/001; B26B 1/02; B26B 1/04;
B26B 1/08
See application file for complete search history.

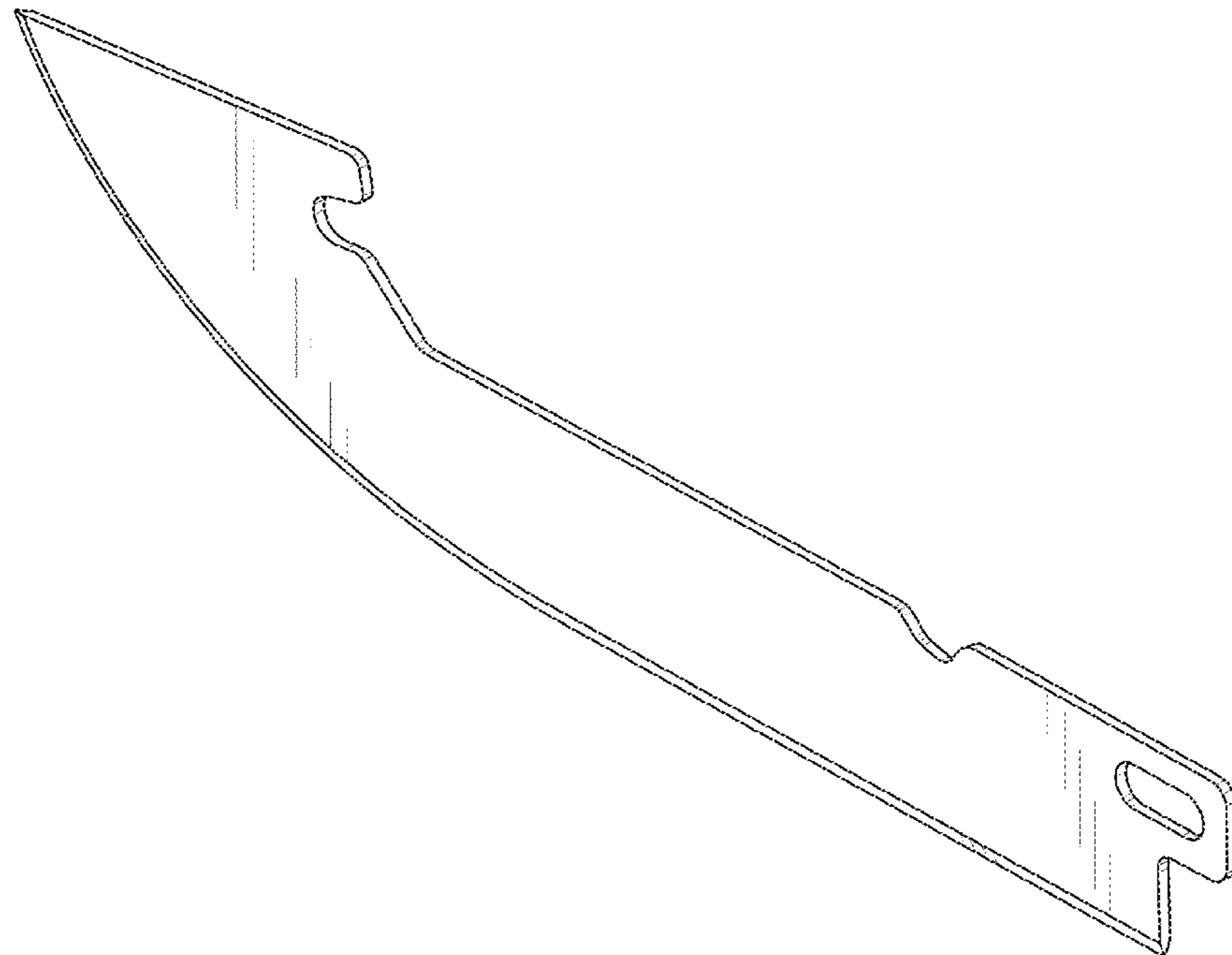
(57) **CLAIM**
The ornamental design for a blade, as shown and described.

DESCRIPTION

FIG. 1 is a perspective view of the blade in accordance with my invention;
FIG. 2 is a front view of the blade shown in FIG. 1;
FIG. 3 is a back view of the blade shown in FIG. 1;
FIG. 4 is a top view of FIG. 1;
FIG. 5 is a bottom view of FIG. 1;
FIG. 6 is a side view of FIG. 1; and,
FIG. 7 is an opposite side view of FIG. 6.

1 Claim, 3 Drawing Sheets

(56) **References Cited**
U.S. PATENT DOCUMENTS
1,835,519 A * 12/1931 Pauli A61B 17/3213
152/212
D143,670 S * 1/1946 Palmer et al. 7/161
5,966,816 A * 10/1999 Roberson B26B 1/046
30/156
6,058,611 A * 5/2000 Rickard B26B 5/00
30/340
D502,526 S * 3/2005 Rae D22/118



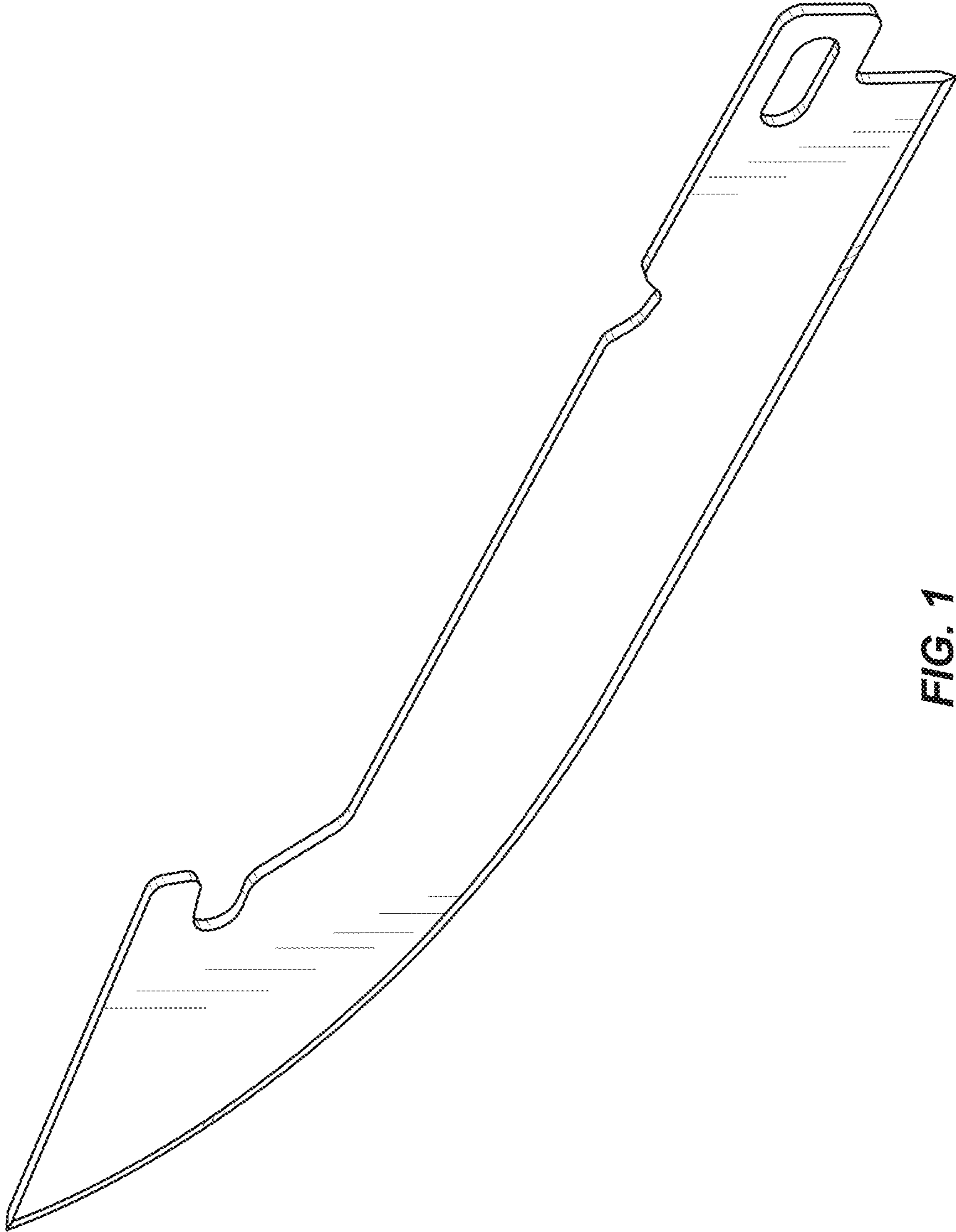


FIG. 1

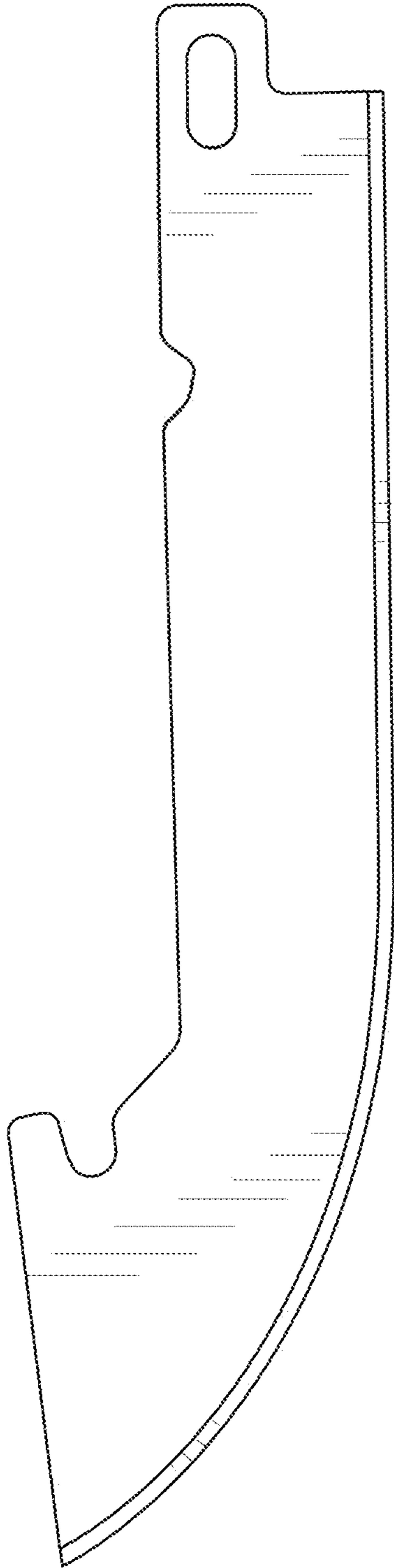


FIG. 2

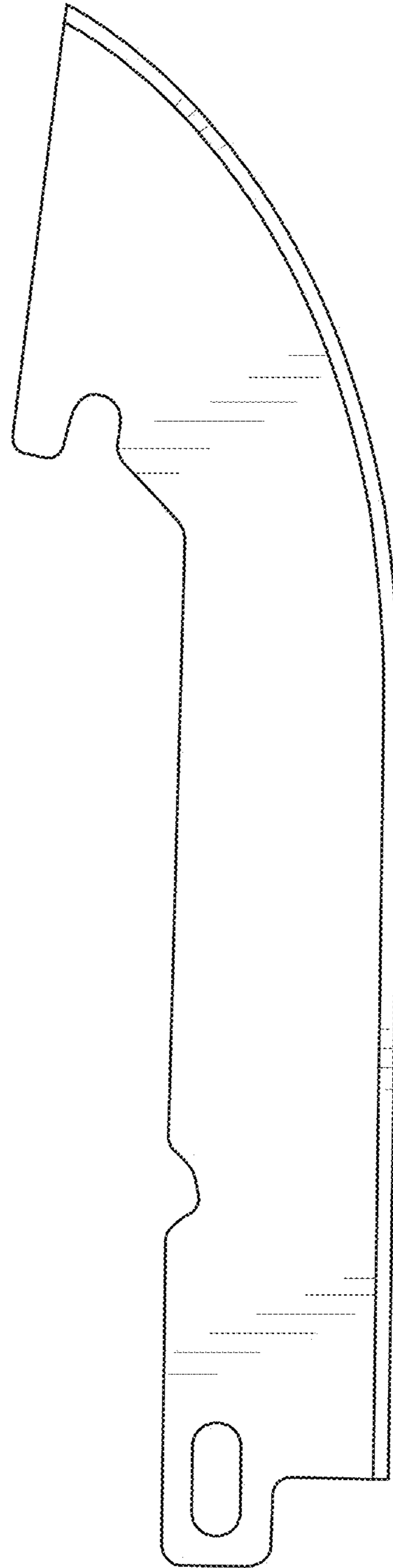


FIG. 3

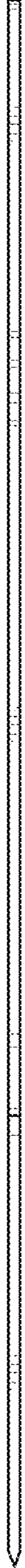


FIG. 4



FIG. 5



FIG. 6



FIG. 7

UNITED STATES PATENT AND TRADEMARK OFFICE
CERTIFICATE OF CORRECTION

PATENT NO. : D951,046 S
APPLICATION NO. : 29/758622
DATED : May 10, 2022
INVENTOR(S) : Hersack et al.

Page 1 of 1

It is certified that error appears in the above-identified patent and that said Letters Patent is hereby corrected as shown below:

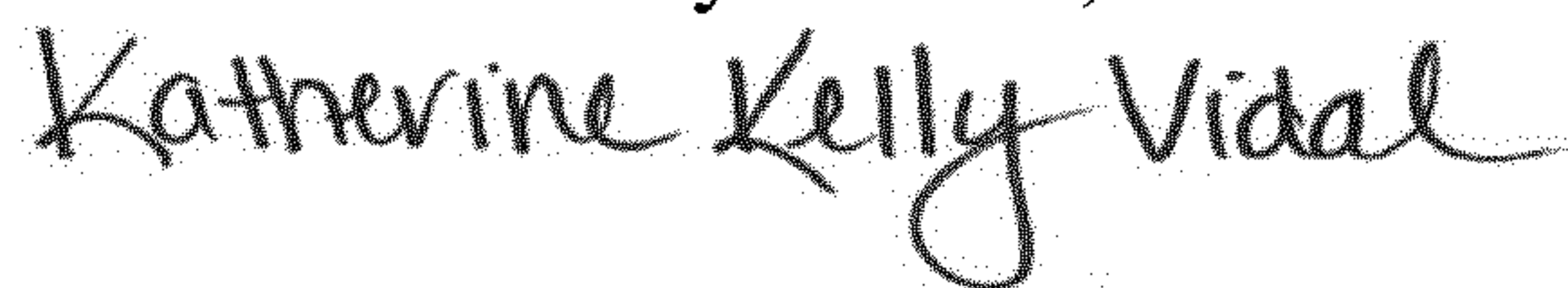
On the Title Page

Item (12), delete "Horne" and insert -- Hersack et al. --

Item (72), should read:

Inventor: Stephen Hersack, Allen, TX (US)
Clark McCune, Roanoke, TX (US)
Gregory Lee Home, Euless, TX (US)

Signed and Sealed this
Eleventh Day of June, 2024



Katherine Kelly Vidal
Director of the United States Patent and Trademark Office