



US00D948367S

(12) **United States Design Patent** (10) **Patent No.:** **US D948,367 S**  
**Christofora** (45) **Date of Patent:** **\*\* Apr. 12, 2022**

(54) **FLOOR SIGN**  
(71) Applicant: **Kevin J. Christofora**, Woodstock, NY (US)  
(72) Inventor: **Kevin J. Christofora**, Woodstock, NY (US)  
(\*\*) Term: **15 Years**  
(21) Appl. No.: **29/724,402**  
(22) Filed: **Feb. 14, 2020**  
(51) **LOC (13) Cl.** ..... **10-05**  
(52) **U.S. Cl.**  
USPC ..... **D10/113.4**  
(58) **Field of Classification Search**  
USPC ..... D10/113.4, 114.1; D20/10, 19, 39, 42, D20/99  
CPC ... G09F 7/00; G09F 9/00; G09F 13/00; G09F 13/04; G09F 15/00; G09F 15/0062; G09F 13/16  
See application file for complete search history.

6,131,320 A 10/2000 Eberle et al.  
6,338,213 B1 1/2002 Young et al.  
7,013,590 B1 3/2006 Bell et al.  
7,302,770 B2 \* 12/2007 Glass ..... G09F 15/0062  
116/63 P  
D558,832 S \* 1/2008 Jedlicka ..... D20/10  
7,562,477 B2 7/2009 Kurple et al.  
D598,798 S 8/2009 Tsui  
D617,841 S 6/2010 Jedlicka  
D703,080 S 4/2014 Greves  
D703,081 S 4/2014 Greves  
8,763,292 B1 7/2014 Morad et al.  
9,262,947 B2 \* 2/2016 Ranger ..... G09F 9/35  
9,286,814 B1 \* 3/2016 Thomaselli ..... E01F 9/012  
D756,831 S 5/2016 Libbey et al.  
D787,969 S 5/2017 Tsui  
9,653,009 B2 \* 5/2017 Rayhanian ..... G09F 23/06  
9,940,796 B2 \* 4/2018 Green, Jr. .... G09F 15/0062  
D868,161 S \* 11/2019 Stokes ..... D20/10

(Continued)

*Primary Examiner* — Joseph Kukella  
*Assistant Examiner* — Lillian Windham  
(74) *Attorney, Agent, or Firm* — Dunlap Bennett & Ludwig, PLLC

(56) **References Cited**

U.S. PATENT DOCUMENTS

4,176,484 A 12/1979 Terris  
4,253,260 A \* 3/1981 Maza ..... G09F 15/0062  
116/63 P  
D260,780 S \* 9/1981 Maza ..... D20/10  
4,318,238 A 3/1982 Macarle, Jr.  
4,928,415 A 5/1990 Walters  
4,977,697 A 12/1990 Genick  
5,458,434 A \* 10/1995 Bent ..... E01F 9/688  
40/610  
D371,807 S 7/1996 Mandell et al.  
5,621,992 A \* 4/1997 Mandell ..... G09F 15/0062  
116/63 P  
D395,334 S 6/1998 Eberle et al.  
D405,708 S 2/1999 Liu  
6,003,257 A 12/1999 Stokes


(57) **CLAIM**

The ornamental design for a floor sign, as shown and described.

**DESCRIPTION**

FIG. 1 is a front perspective view of a floor sign showing my new design;  
FIG. 2 is a front elevation view thereof;  
FIG. 3 is left side elevation view thereof;  
FIG. 4 is a right side elevation view thereof;  
FIG. 5 is a top plan view thereof; and,  
FIG. 6 is a bottom plan view thereof.  
In FIG. 1, the use of stippling indicates a contrasting appearance with the adjacent line-shaded portion of the floor sign.

**1 Claim, 2 Drawing Sheets**



(56)

**References Cited**

U.S. PATENT DOCUMENTS

2003/0145499 A1\* 8/2003 Tarter ..... G09F 15/0062  
40/610  
2005/0204601 A1\* 9/2005 Kurple ..... G09F 19/22  
40/611.02  
2008/0216370 A1\* 9/2008 Glass ..... G09F 15/0062  
40/610  
2011/0239506 A1\* 10/2011 Glass, Jr. .... G09F 15/0062  
40/610  
2016/0140886 A1\* 5/2016 Green, Jr. .... G09F 15/0062  
40/581  
2018/0240381 A1\* 8/2018 Howell ..... G09F 15/0062  
2019/0147777 A1\* 5/2019 Notarkesh ..... G09F 7/22  
40/610

\* cited by examiner



FIG. 1



FIG. 2



FIG. 3




FIG. 4



FIG. 5

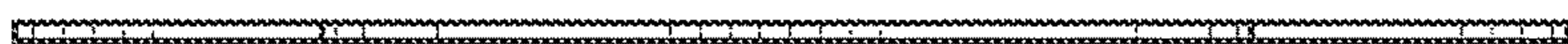


FIG. 6