



US00D914276S

(12) **United States Design Patent**  
**Lai**

(10) **Patent No.:** **US D914,276 S**  
(45) **Date of Patent:** **\*\* Mar. 23, 2021**

(54) **ATOMIZER FOR AN ELECTRONIC CIGARETTE**

(71) Applicant: **Shenzhen Smoore Technology Limited**, Guandong (CN)

(72) Inventor: **Baosheng Lai**, Shenzhen (CN)

(73) Assignee: **SHENZHEN SMOORE TECHNOLOGY LIMITED**, Shenzhen (CN)

(\*\*) Term: **15 Years**

(21) Appl. No.: **29/690,064**

(22) Filed: **May 4, 2019**

(30) **Foreign Application Priority Data**

Nov. 27, 2018 (CN) ..... 201830678145.6

(51) **LOC (13) Cl.** ..... **27-02**

(52) **U.S. Cl.**  
USPC ..... **D27/162**

(58) **Field of Classification Search**  
USPC ..... D27/162, 167, 100, 101, 106, 108,  
D27/163-165, 172, 183, 185-194;  
D24/110, 100.5  
CPC .... A24F 47/002; A24F 47/004; A24F 47/006;  
A24F 47/008; A61M 15/00; A61M 15/06  
See application file for complete search history.

(56) **References Cited**

**U.S. PATENT DOCUMENTS**

D763,502 S \* 8/2016 Verleur ..... D27/167  
D844,235 S \* 3/2019 Cividi ..... D27/167

D866,064 S \* 11/2019 Powell ..... D27/170  
D875,302 S \* 2/2020 Pan ..... D27/162  
D875,303 S \* 2/2020 Pan ..... D27/162  
D875,305 S \* 2/2020 Lai ..... D27/167  
D875,306 S \* 2/2020 Pan ..... D27/167  
D881,460 S \* 4/2020 Han ..... D27/162  
D887,630 S \* 6/2020 Lai ..... D27/162  
D888,329 S \* 6/2020 Qiu ..... D27/167  
D888,330 S \* 6/2020 Verleur ..... D27/167  
D889,736 S \* 7/2020 Han ..... D27/162  
D891,691 S \* 7/2020 Chen ..... D27/162  
D893,094 S \* 8/2020 Wang ..... D27/162  
D895,199 S \* 9/2020 Li ..... D27/162  
2019/0053542 A1 \* 2/2019 Chen ..... A61M 11/042

\* cited by examiner

*Primary Examiner* — Marissa J Cash  
*Assistant Examiner* — Rebecca Tsehaye

(57) **CLAIM**

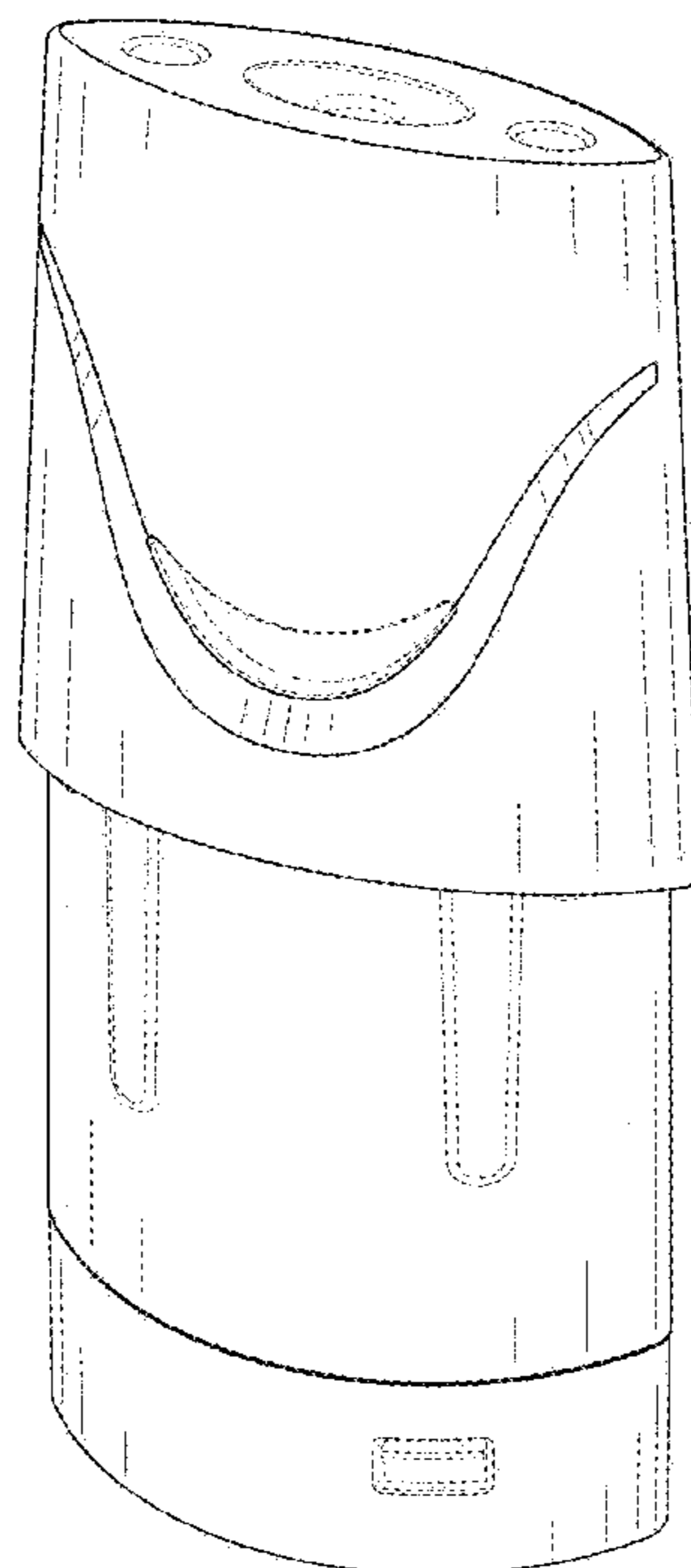
The ornamental design for an atomizer for an electronic cigarette, as shown and described.

**DESCRIPTION**

FIG. 1 is a perspective view of an atomizer for an electronic cigarette according to a first embodiment; FIG. 2 is a front elevational view thereof; FIG. 3 is a rear elevational view thereof; FIG. 4 is a left side elevational view thereof; FIG. 5 is a right side elevational view thereof; FIG. 6 is a top plan view thereof; and, FIG. 7 is a bottom plan view thereof.

The oblique shade lines in the figures indicate transparency. The broken lines in the drawings depict portions of the atomizer for an electronic cigarette that form no part of the claimed design.

**1 Claim, 6 Drawing Sheets**



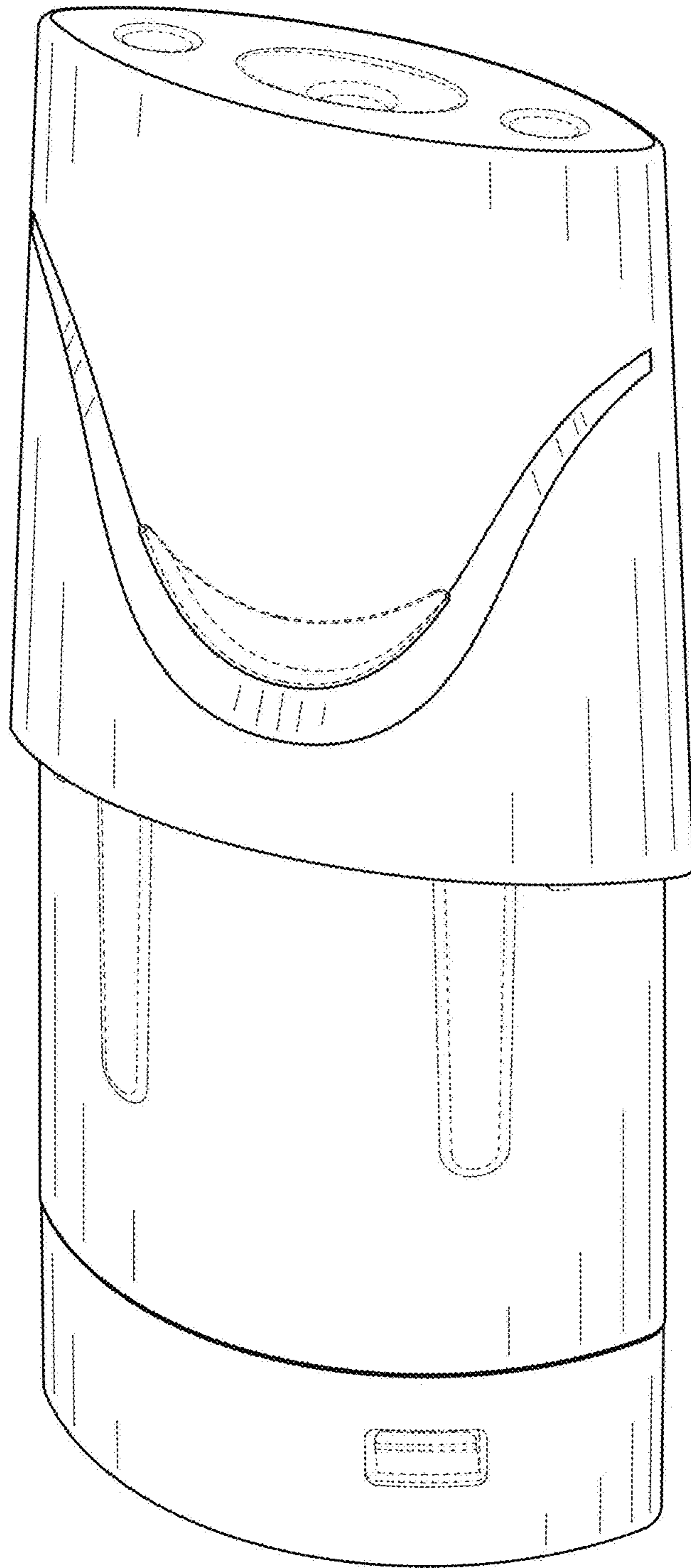


FIG. 1

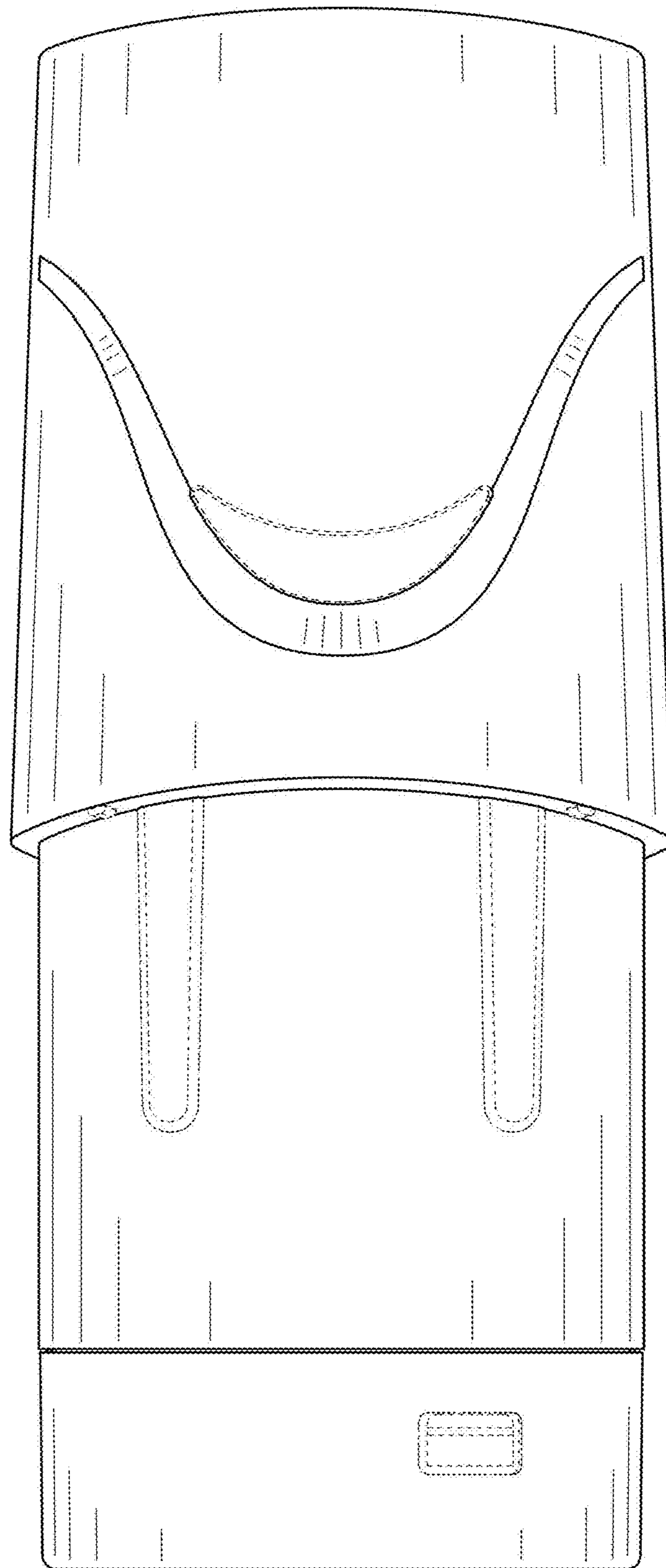


FIG. 2

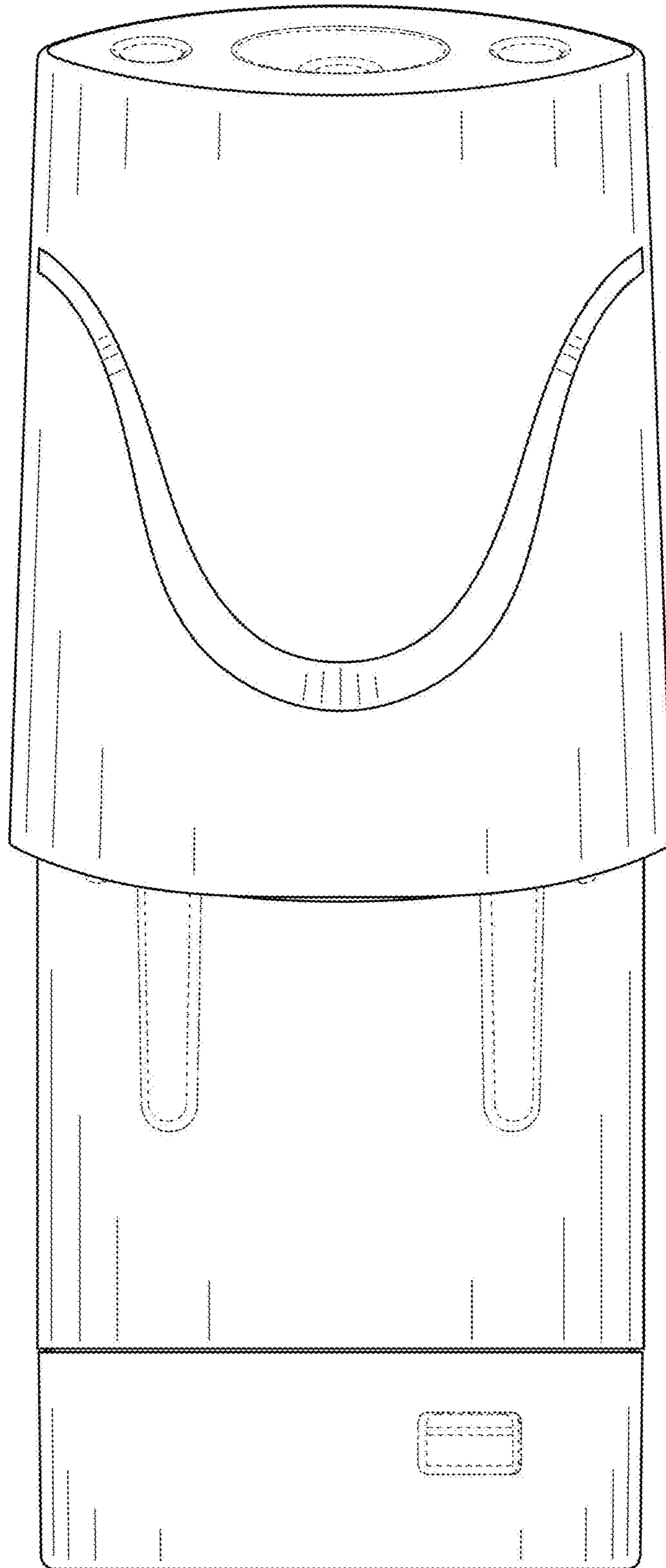


FIG. 3

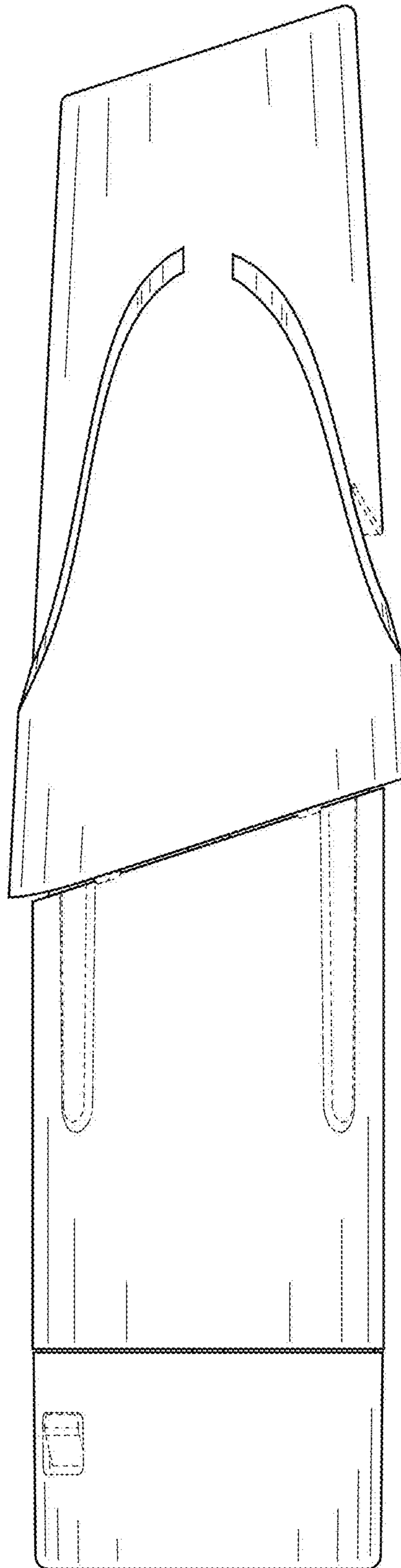


FIG. 4

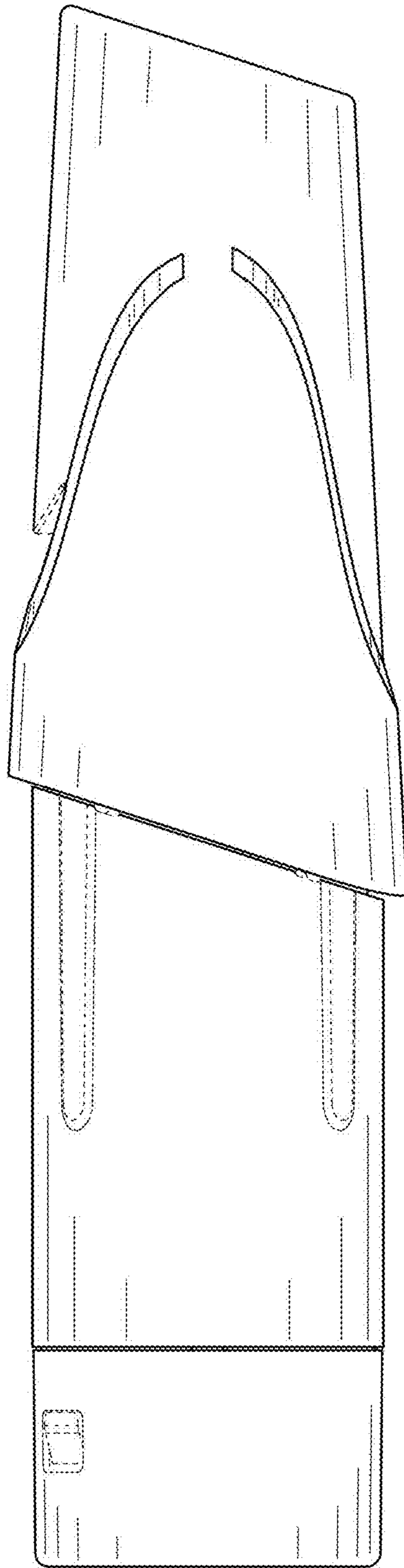


FIG. 5

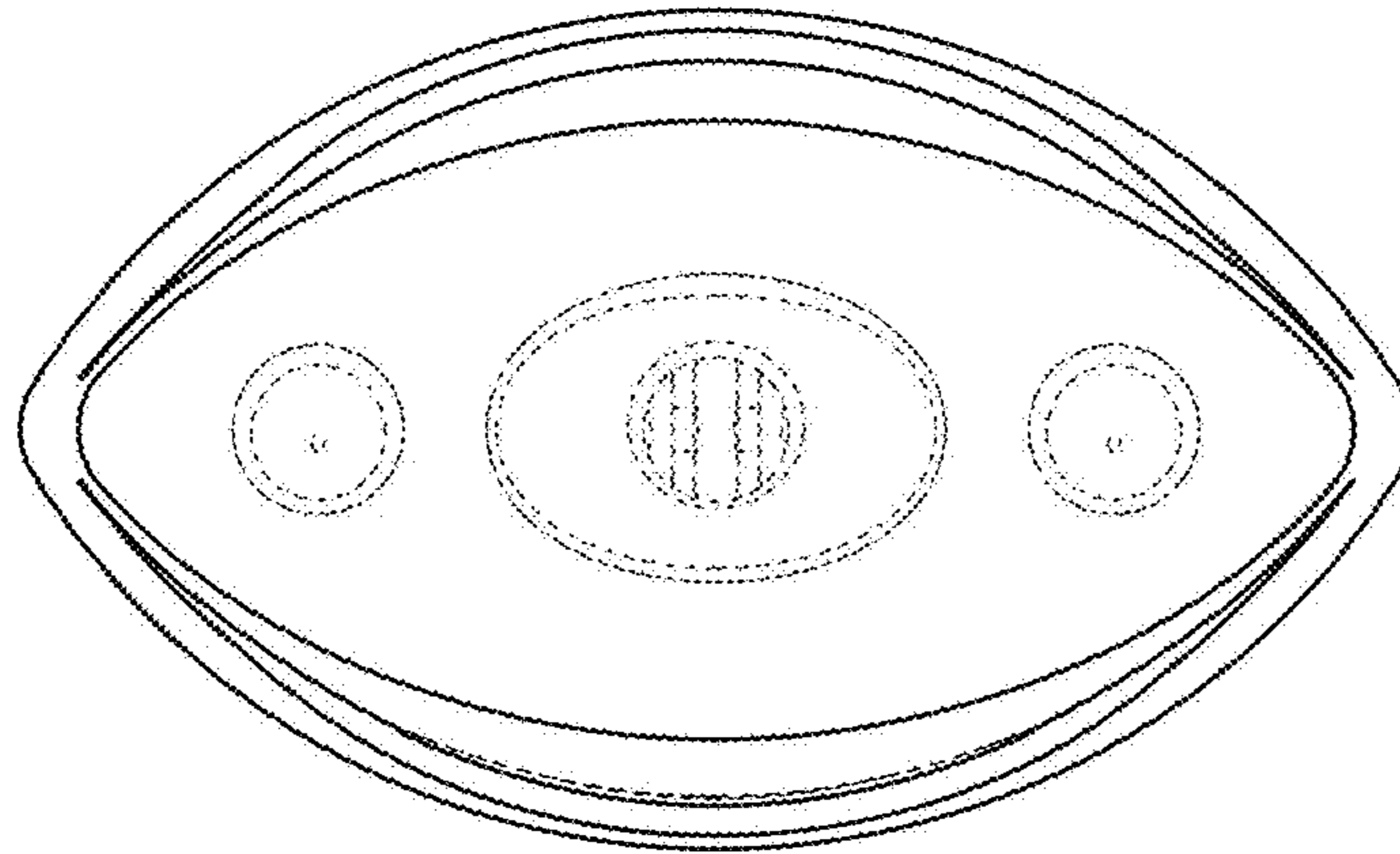


FIG. 6

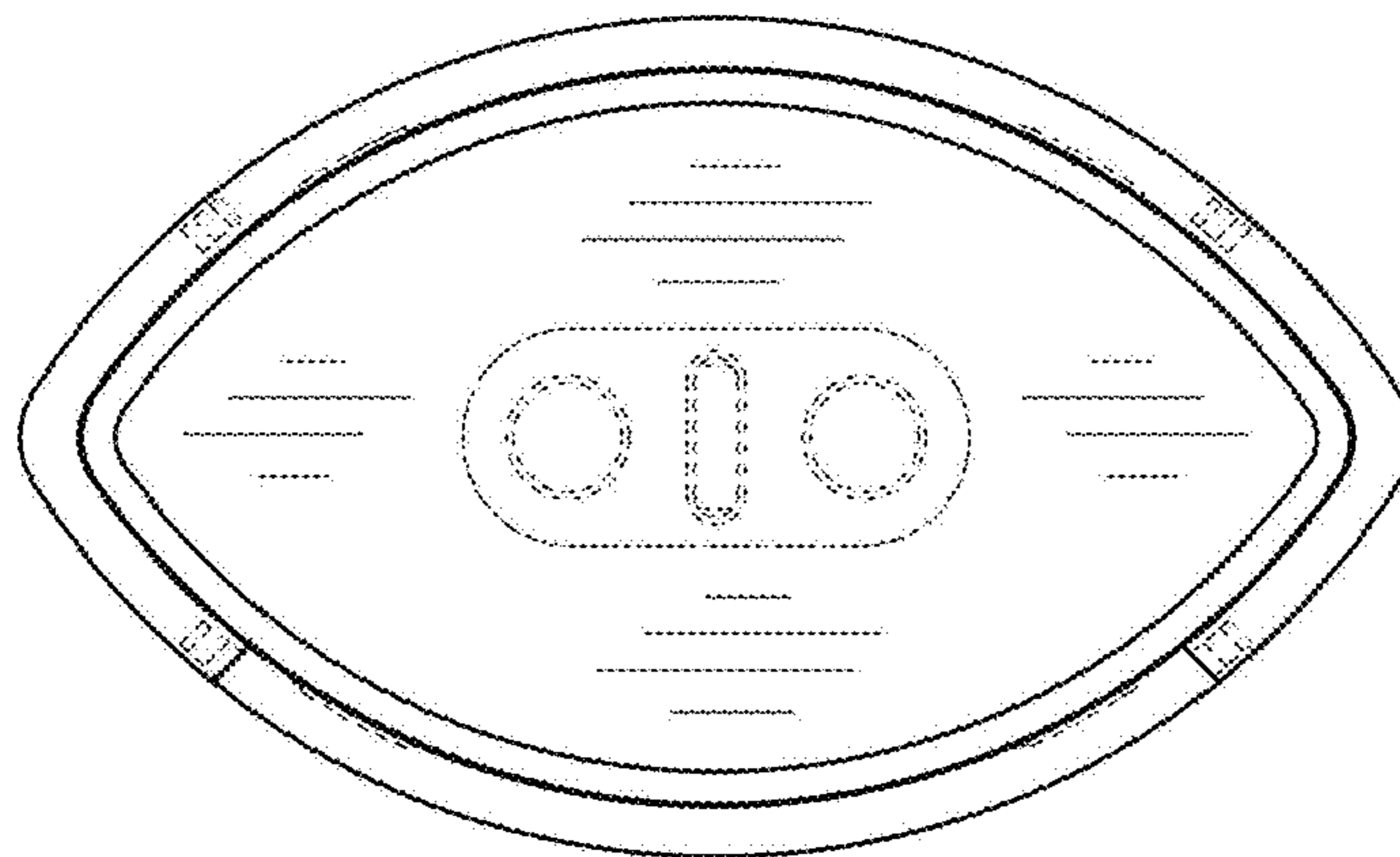


FIG. 7