



US00D883425S

(12) **United States Design Patent**  
**Wang**

(10) **Patent No.:** **US D883,425 S**

(45) **Date of Patent:** **\*\* May 5, 2020**

(54) **FISHING ROD**

(71) Applicant: **Yongsahn Wang**, Shenzhen (CN)

(72) Inventor: **Yongsahn Wang**, Shenzhen (CN)

(\*\*) Term: **15 Years**

(21) Appl. No.: **29/675,480**

(22) Filed: **Jan. 2, 2019**

(51) **LOC (12) Cl.** ..... **22-05**

(52) **U.S. Cl.**  
USPC ..... **D22/137**

(58) **Field of Classification Search**  
USPC ..... D22/137-142; 43/18.1 R, 19-23  
CPC ..... A01K 87/00; A01K 87/06; A01K 91/00;  
A01K 97/08; F41A 19/35; A47L 9/26  
See application file for complete search history.

(56) **References Cited**

**U.S. PATENT DOCUMENTS**

D294,625 S *	3/1988	Rumbaugh	.....	D22/142
4,848,022 A *	7/1989	Ozeki	.....	A01K 97/08
				43/23
5,363,585 A *	11/1994	Ohmura	.....	A01K 87/08
				43/18.1 R
6,378,238 B1 *	4/2002	Lu	.....	A01K 87/06
				43/18.1 R
D470,213 S *	2/2003	Smith	.....	D22/138

D518,868 S *	4/2006	von Mohr	.....	D22/137
D590,911 S *	4/2009	Mohr	.....	D22/137
D607,531 S *	1/2010	Chen	.....	D22/137
D750,195 S *	2/2016	Leffler	.....	D22/137
D779,031 S *	2/2017	von Mohr	.....	D22/137
D805,160 S *	12/2017	Goldy	.....	D22/138

\* cited by examiner

*Primary Examiner* — Catherine R Oliver-Garcia  
(74) *Attorney, Agent, or Firm* — Law Offices of Steven W. Weinrieb

(57) **CLAIM**

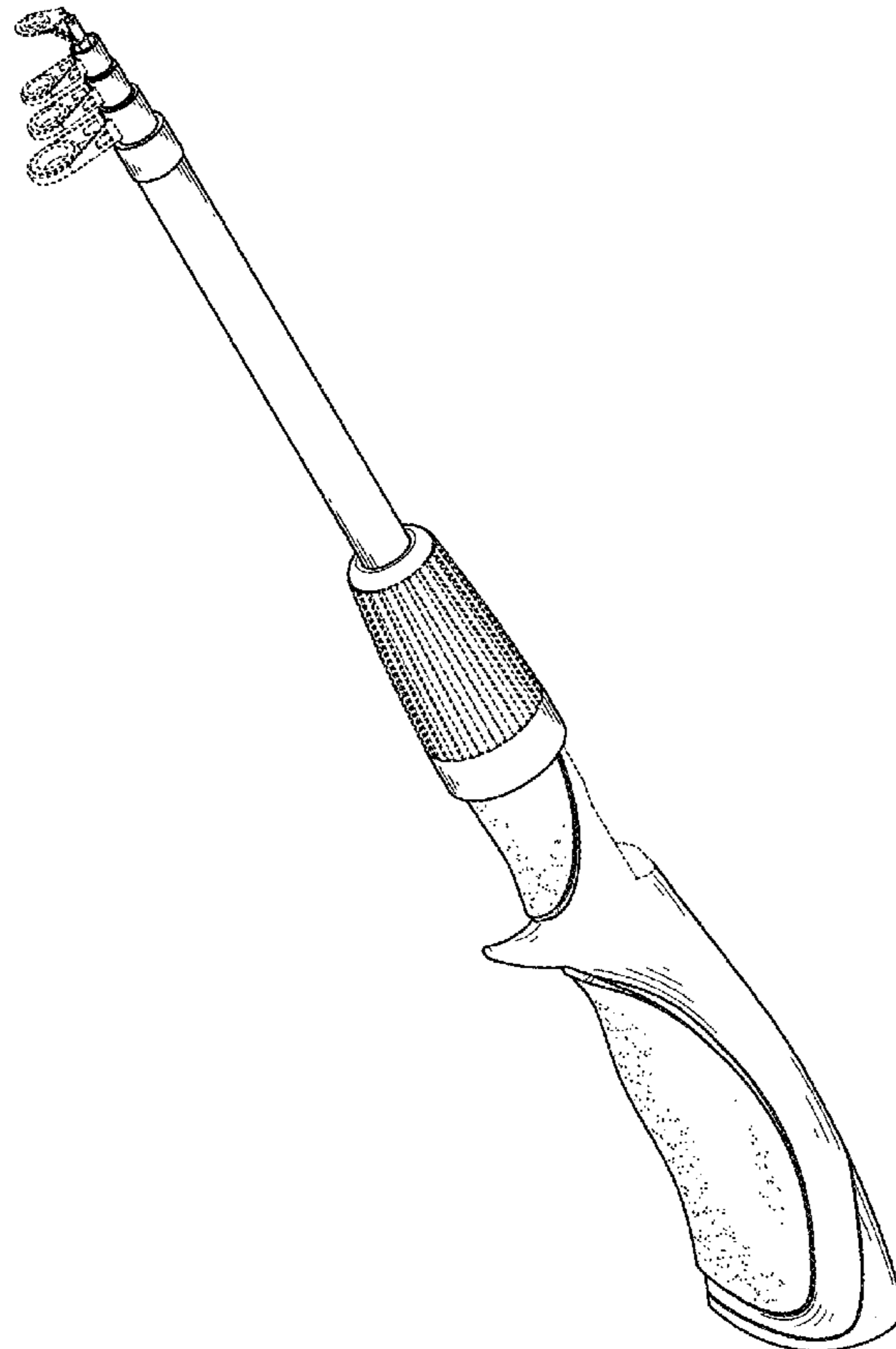
The ornamental design for a fishing rod, as shown and described.

**DESCRIPTION**

FIG. 1 is a front, right side, top perspective view of the fishing rod showing my new design;  
FIG. 2 is a left side, front, bottom, perspective view thereof;  
FIG. 3 is a right side elevational view thereof;  
FIG. 4 is a left side elevational view thereof;  
FIG. 5 is a front elevational view thereof;  
FIG. 6 is a rear elevational view thereof;  
FIG. 7 is a top plan view thereof; and,  
FIG. 8 is a bottom plan view thereof.

The broken lines immediately adjacent to the claimed portions are boundaries, all other broken lines are environmental structures; all the broken lines form no part of the claimed design.

**1 Claim, 8 Drawing Sheets**



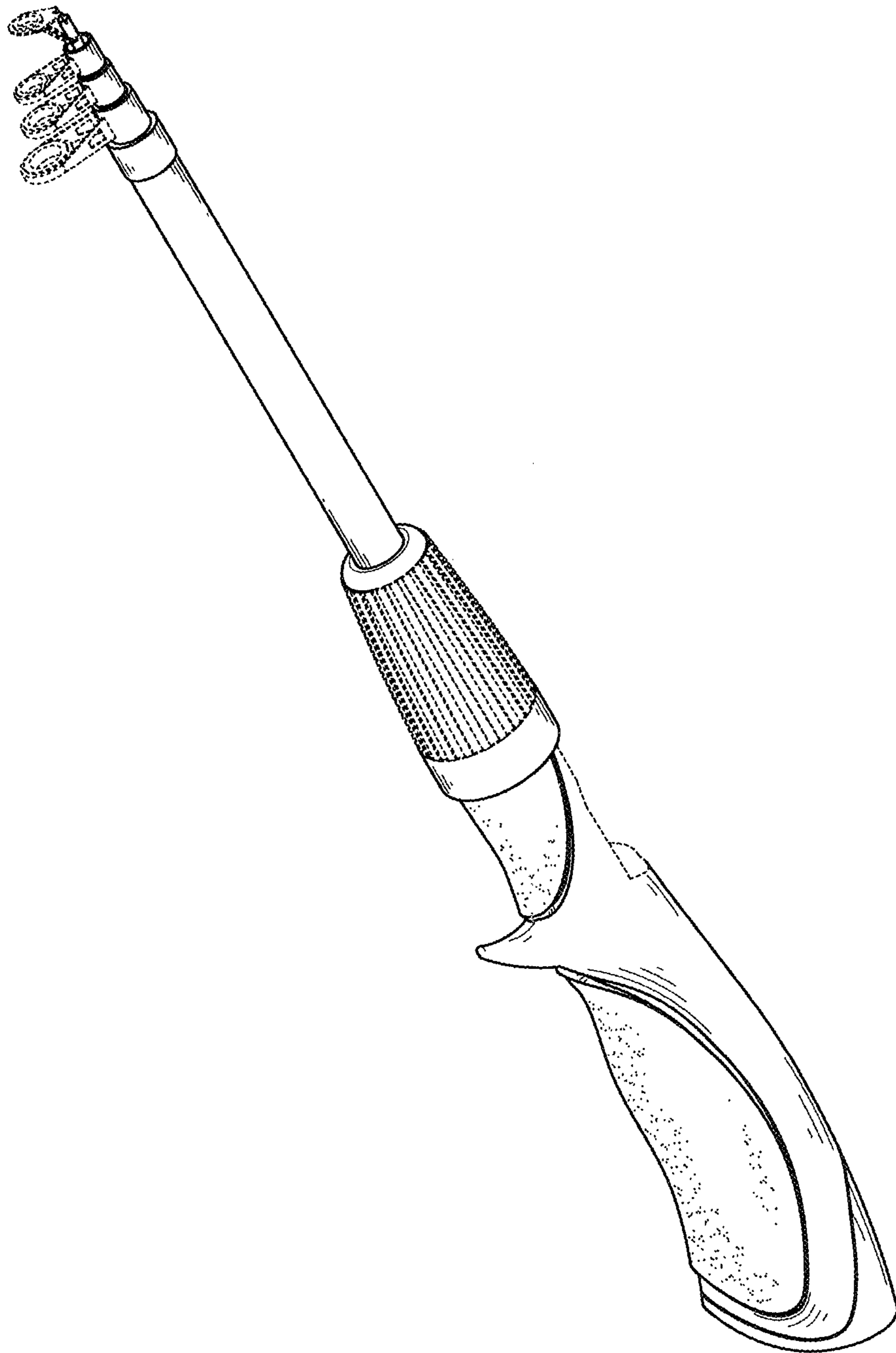


FIG. 1

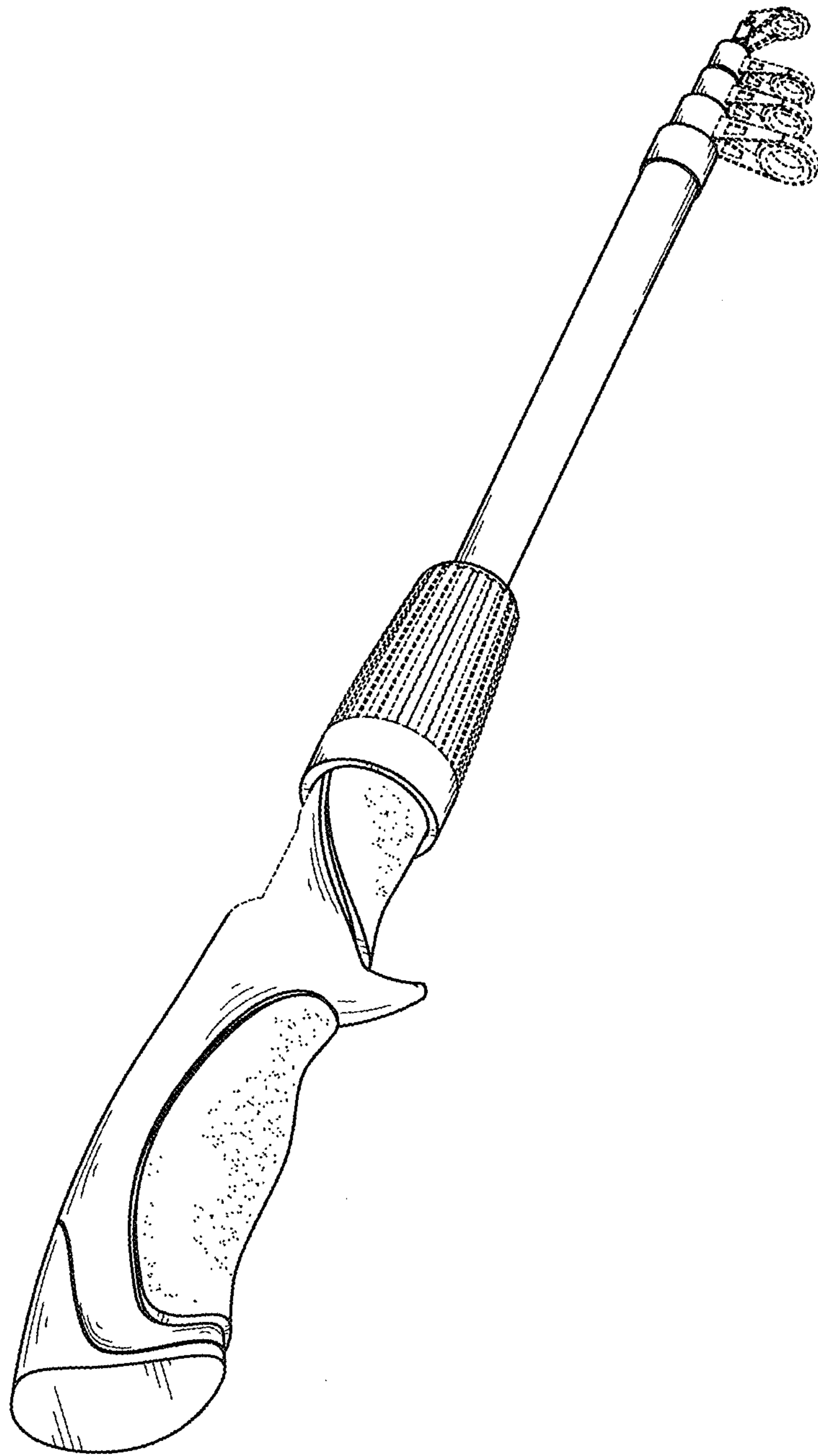


FIG. 2

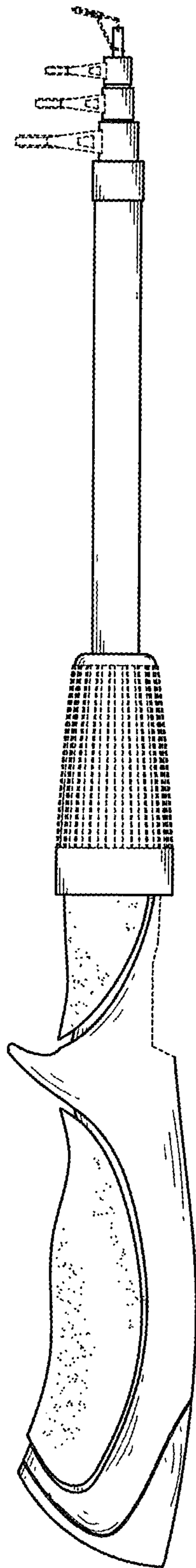


FIG. 3

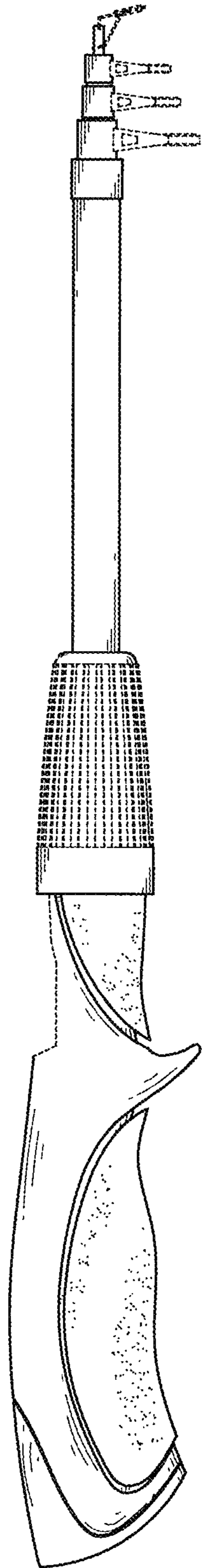


FIG. 4




FIG. 5




FIG. 6

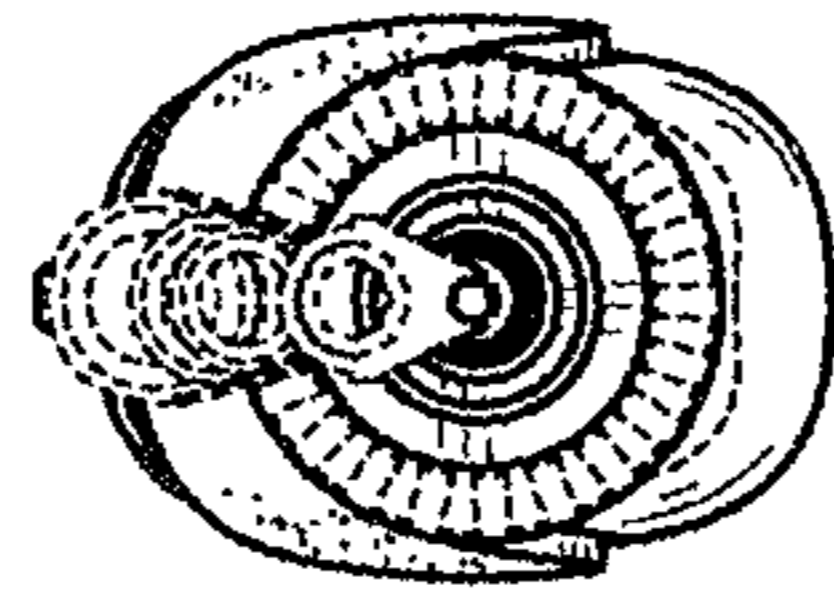


FIG. 7



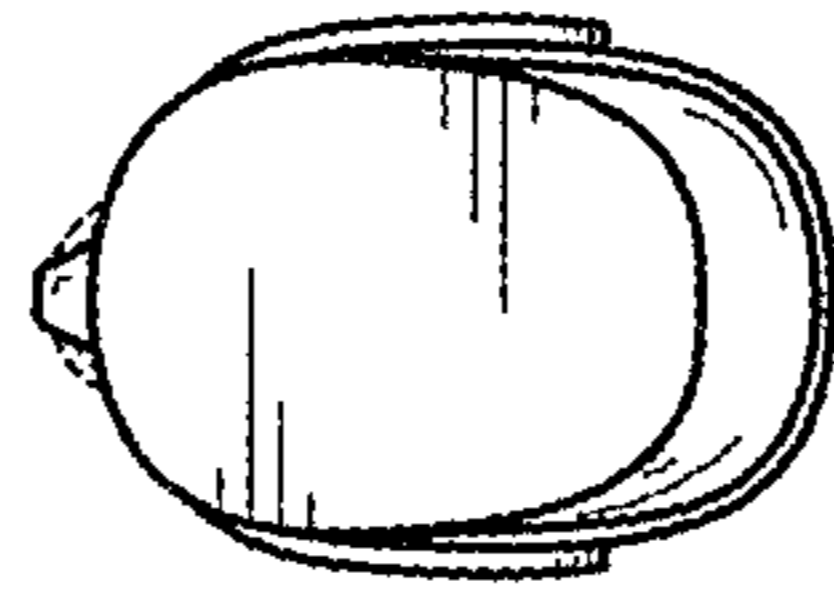


FIG. 8