



US00D868133S

(12) **United States Design Patent** (10) **Patent No.:** **US D868,133 S**
Disciullo et al. (45) **Date of Patent:** **** Nov. 26, 2019**

(54) **CAMERA COVER**
(71) Applicants: **Palma Disciullo**, Concord (CA); **Paola Casciato**, Concord (CA)
(72) Inventors: **Palma Disciullo**, Concord (CA); **Paola Casciato**, Concord (CA)
(**) Term: **15 Years**
(21) Appl. No.: **29/633,926**

D721,396 S * 1/2015 Gustaveson, II D16/237
D723,698 S * 3/2015 Cockley D24/172
9,124,792 B2 9/2015 Barangan
D740,952 S * 10/2015 Kawahara D24/189
D752,764 S * 3/2016 Peters D24/187
9,305,538 B2 4/2016 Tyson et al.
D759,828 S * 6/2016 Riedle D24/189
9,411,379 B2 8/2016 Rinner et al.
D768,945 S * 10/2016 Chen D32/35
D812,762 S * 3/2018 Waldleben D24/189
D827,840 S * 9/2018 Sobczyk D24/186
RE47,100 E * 10/2018 Smith D24/189

(Continued)

(22) Filed: **Jan. 17, 2018**
(51) **LOC (12) Cl.** **16-05**
(52) **U.S. Cl.**
USPC **D16/219**; D16/237
(58) **Field of Classification Search**
USPC D16/101, 208, 213-219, 235, 237-250,
D16/317; D14/217, 229, 250-253;
D8/363, 373, 394; D24/187, 189, 190,
D24/206; D17/20
CPC B44C 5/005; B24B 13/005
See application file for complete search history.

OTHER PUBLICATIONS

Vermed ECG Electrodes. Online, published date May 9, 2017.
Retrieved on Jun. 5, 2019 from URL: <https://vermed.com/Electrodes/>.*

(Continued)

Primary Examiner — Susan Bennett Hattan
Assistant Examiner — Omeed Agilee

(57) **CLAIM**

The ornamental design for a camera cover, as shown and described.

(56) **References Cited**

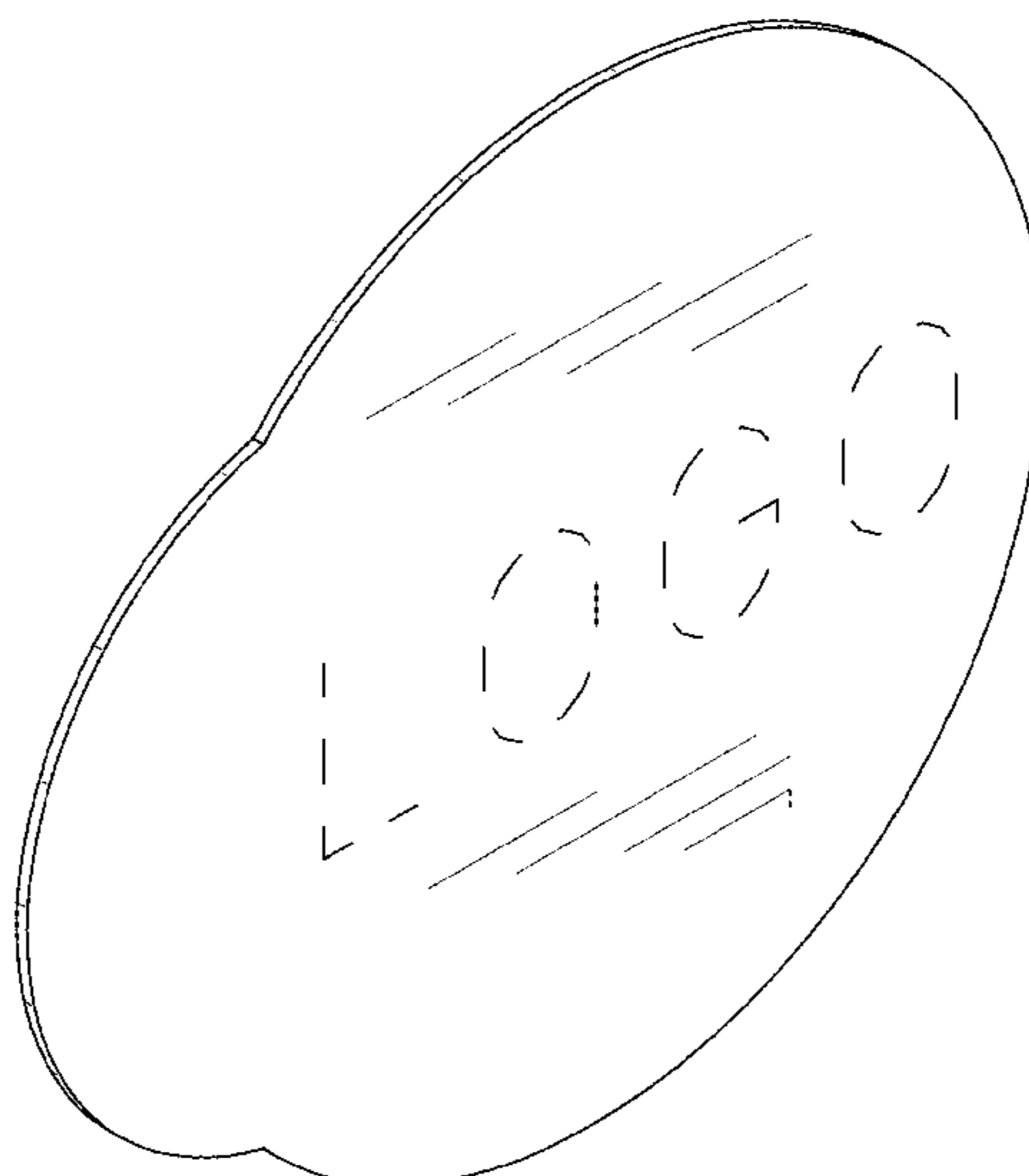
U.S. PATENT DOCUMENTS

D121,576 S * 7/1940 Scholl D24/189
D198,474 S * 6/1964 Holly D16/317
3,342,183 A * 9/1967 Edenbaum A61L 15/44
424/448
D274,262 S * 6/1984 Heilman D24/168
D307,753 S * 5/1990 Oliver 379/452
D372,787 S * 8/1996 Dozier D24/189
D400,901 S * 11/1998 Chapman D16/219
D480,811 S * 10/2003 Horhota D24/189
D516,727 S * 3/2006 Neri D24/189
D544,607 S * 6/2007 Henry D24/189
D617,463 S * 6/2010 Tokumoto D24/189
D618,357 S * 6/2010 Navies D24/189
D620,123 S * 7/2010 Igwebuike D24/189
D674,903 S * 1/2013 Harder D24/189
D694,811 S 12/2013 Houck, Jr.

DESCRIPTION

FIG. 1 is a front view of a camera cover showing our new design;
FIG. 2 is a rear view of the camera cover;
FIG. 3 is a left side view of the camera cover;
FIG. 4 is a right side view of the camera cover;
FIG. 5 is a top view of the camera cover, a bottom view being a mirror image thereof; and,
FIG. 6 is a top front side perspective view of the camera cover.
The broken lines depict environmental subject matter that forms no part of the claimed design.

1 Claim, 4 Drawing Sheets



(56)

References Cited

U.S. PATENT DOCUMENTS

D851,261 S * 6/2019 Ricks D24/189
2011/0034849 A1* 2/2011 Cooks A61F 13/124
602/74
2011/0058255 A1 3/2011 Weiss
2012/0301132 A1 11/2012 Mitskog et al.
2014/0198439 A1 7/2014 De Pietro et al.
2014/0220269 A1* 8/2014 Ogufere Ogufere ... B44C 5/005
428/34.1

OTHER PUBLICATIONS

Medi-Trace 535 ECG Electrodes Case Of 600. Online, published date unknown. Retrieved on Jun. 5, 2019 from URL: <https://www.emrn.ca/en/medi-trace-535-ecg-electrodes-case-of-600.html>.*

Mooyee / Mo Also Relaxer M1 Electrode Piece For The Relaxer 2 Pairs Of Replacement Replacement Patch. Online, published date unknown. Retrieved on Jun. 5, 2019 from URL: <http://www.chinaglobalmall.com/products/538880543754>.*

* cited by examiner




FIG. 1

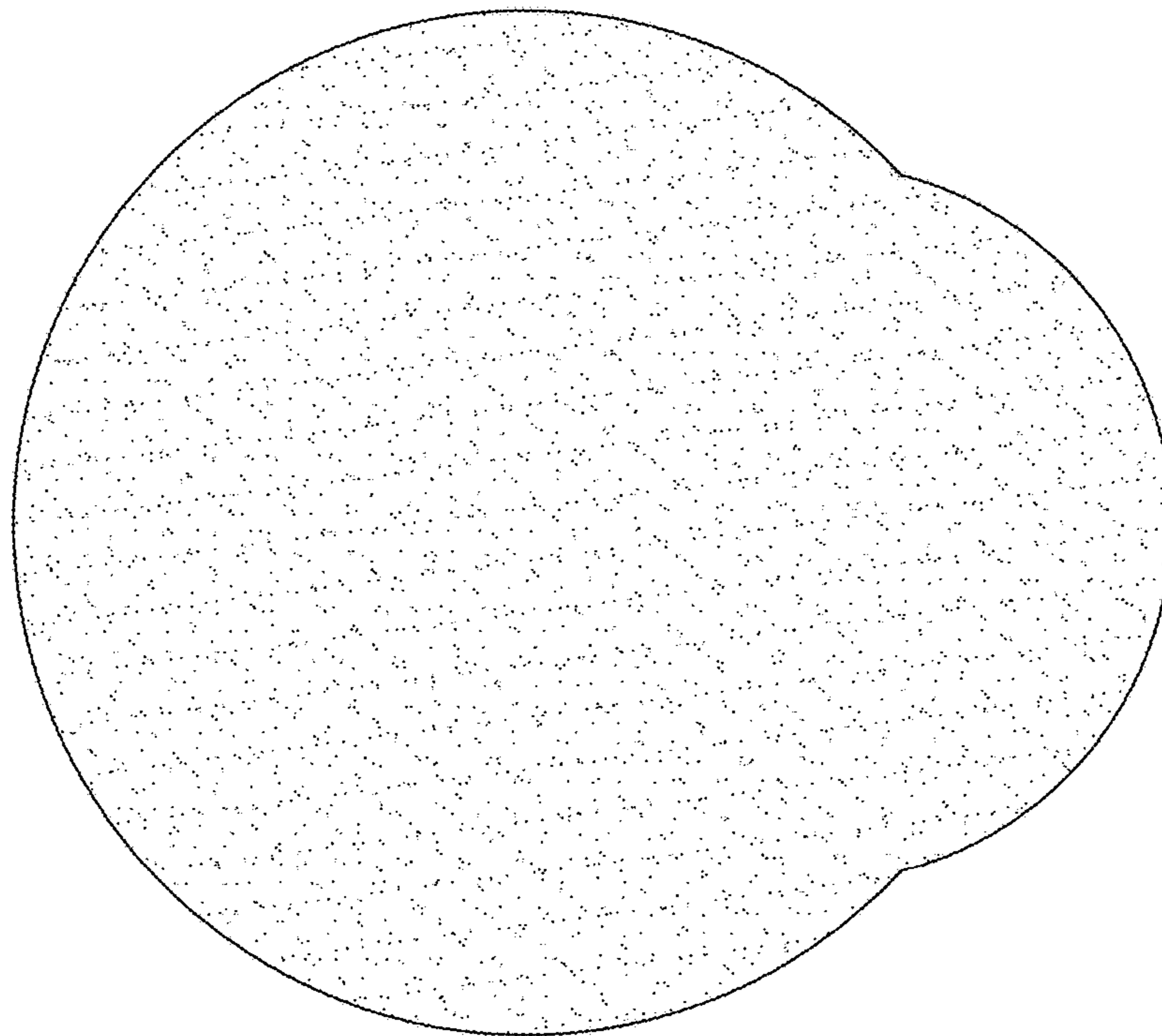


FIG. 2



FIG. 3

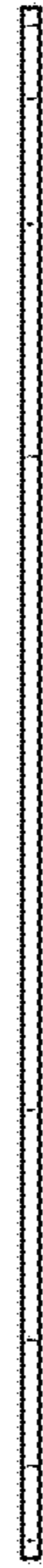


FIG. 4




FIG. 5

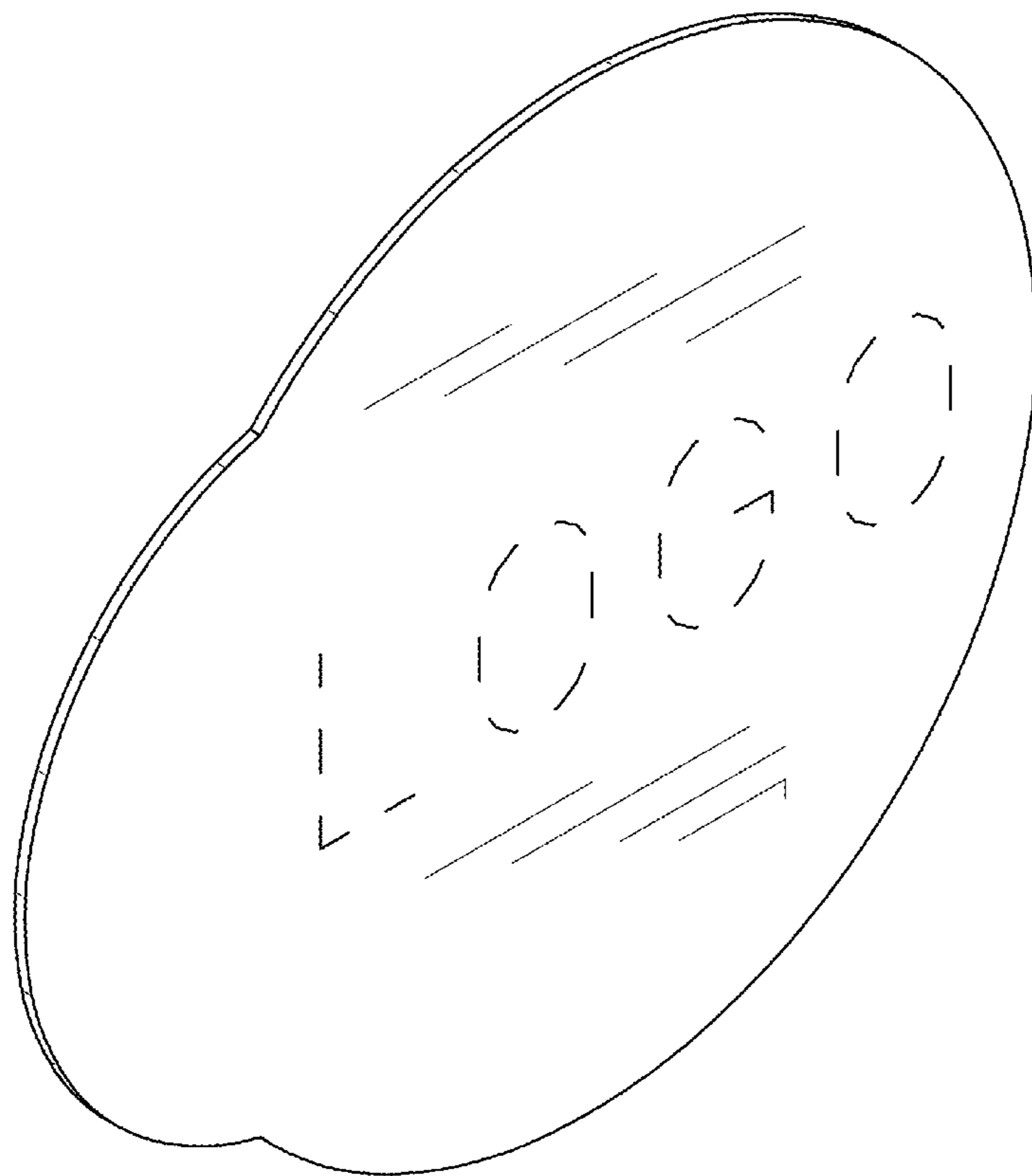


FIG. 6