

US00D864346S

(12) **United States Design Patent** (10) **Patent No.:** **US D864,346 S**
Pride (45) **Date of Patent:** **** Oct. 22, 2019**

(54) **OPTICAL SIGHT LENS HAVING A RETICLE**

(71) Applicant: **John Pride**, San Dimas, CA (US)

(72) Inventor: **John Pride**, San Dimas, CA (US)

(**) Term: **15 Years**

(21) Appl. No.: **29/640,340**

(22) Filed: **Mar. 14, 2018**

(51) **LOC (12) Cl.** **22-01**

(52) **U.S. Cl.**
USPC **D22/109**

(58) **Field of Classification Search**
USPC D22/108, 109; D16/130-136; D14/404
CPC F41G 3/08; F41G 1/34
See application file for complete search history.

(56) **References Cited**

U.S. PATENT DOCUMENTS

D567,324 S *	4/2008	Pride	D22/109
D567,896 S *	4/2008	Pride	D22/109
D613,363 S *	4/2010	Huber	D22/109
D632,754 S *	2/2011	Pride	D22/109
D684,653 S *	6/2013	Smith	D22/109
D722,360 S *	2/2015	Pride	D22/109
D741,445 S *	10/2015	Pride	D22/109
D781,989 S *	3/2017	Pride	D16/136
D783,763 S *	4/2017	Pride	D16/136
D793,517 S *	8/2017	Pride	D16/136
2011/0132983 A1 *	6/2011	Sammur	F41G 1/38 235/404

OTHER PUBLICATIONS

YouTube-pficustomerservice, PFI RR-Evolution-3G 1-6x24mm, Published on Nov. 14, 2017, Site visited Dec. 30, 2018, Available on the Internet URL: <https://www.youtube.com/watch?v=wDBG-NFttMg>.*

* cited by examiner

Primary Examiner — Karen S Acker

Assistant Examiner — Steven B Reinholdt, Jr.

(57) **CLAIM**

The ornamental design for an optical sight lens having a reticle, as shown and described.

DESCRIPTION

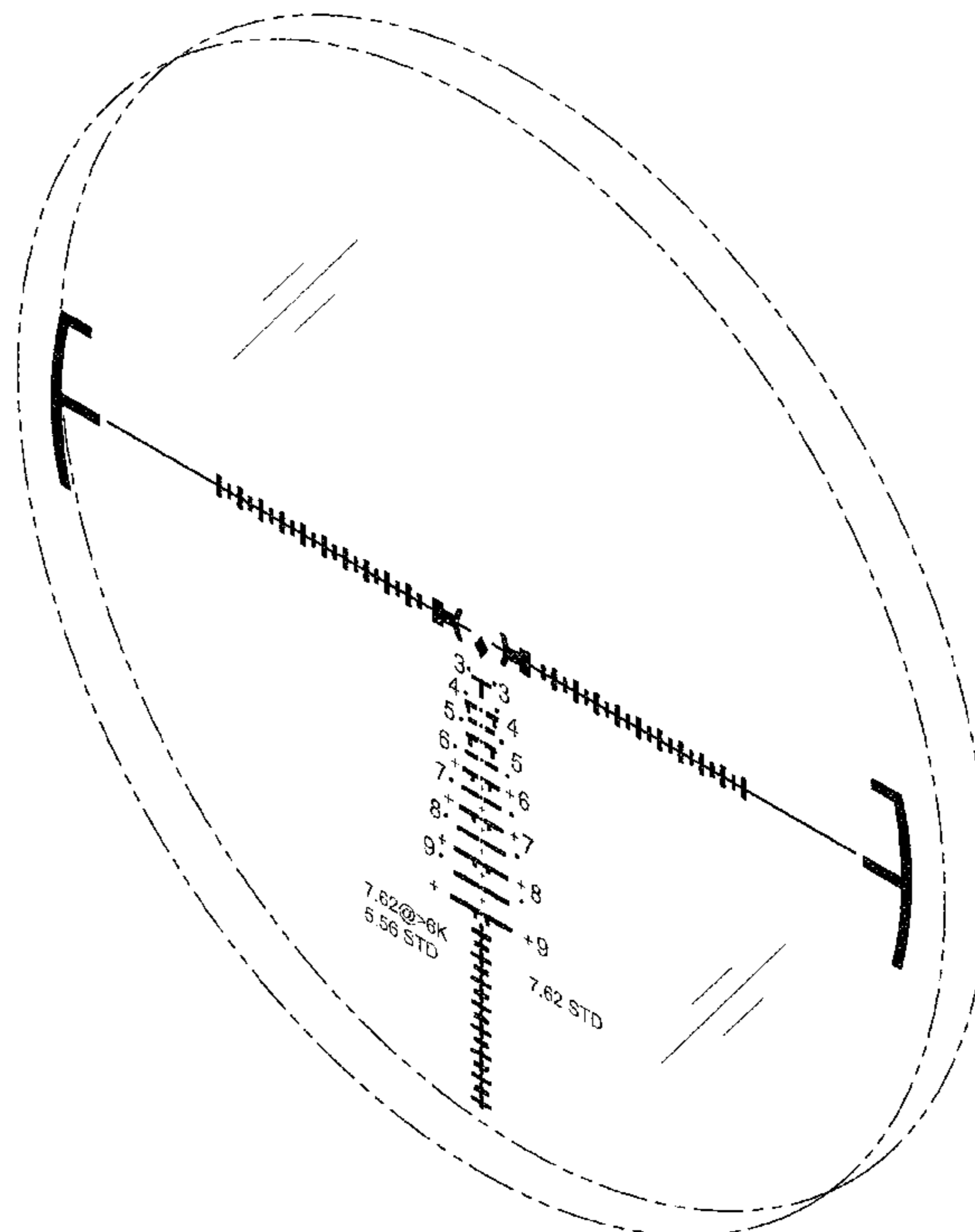
FIG. 1 is a front view of an optical sight lens having a reticle showing my new design;

FIG. 2 is a rear view of the optical sight lens having a reticle; and,

FIG. 3 is a front perspective view of the optical sight lens having a reticle.

The side is a portion of the optical sight lens having a reticle that is not included in the claim. The dot dash dot broken line edges enclosing the side of the optical sight lens having a reticle depict portions of the article that are not claimed. The dot dash dot broken lines also depict the boundaries of the claim and form no part thereof.

1 Claim, 3 Drawing Sheets



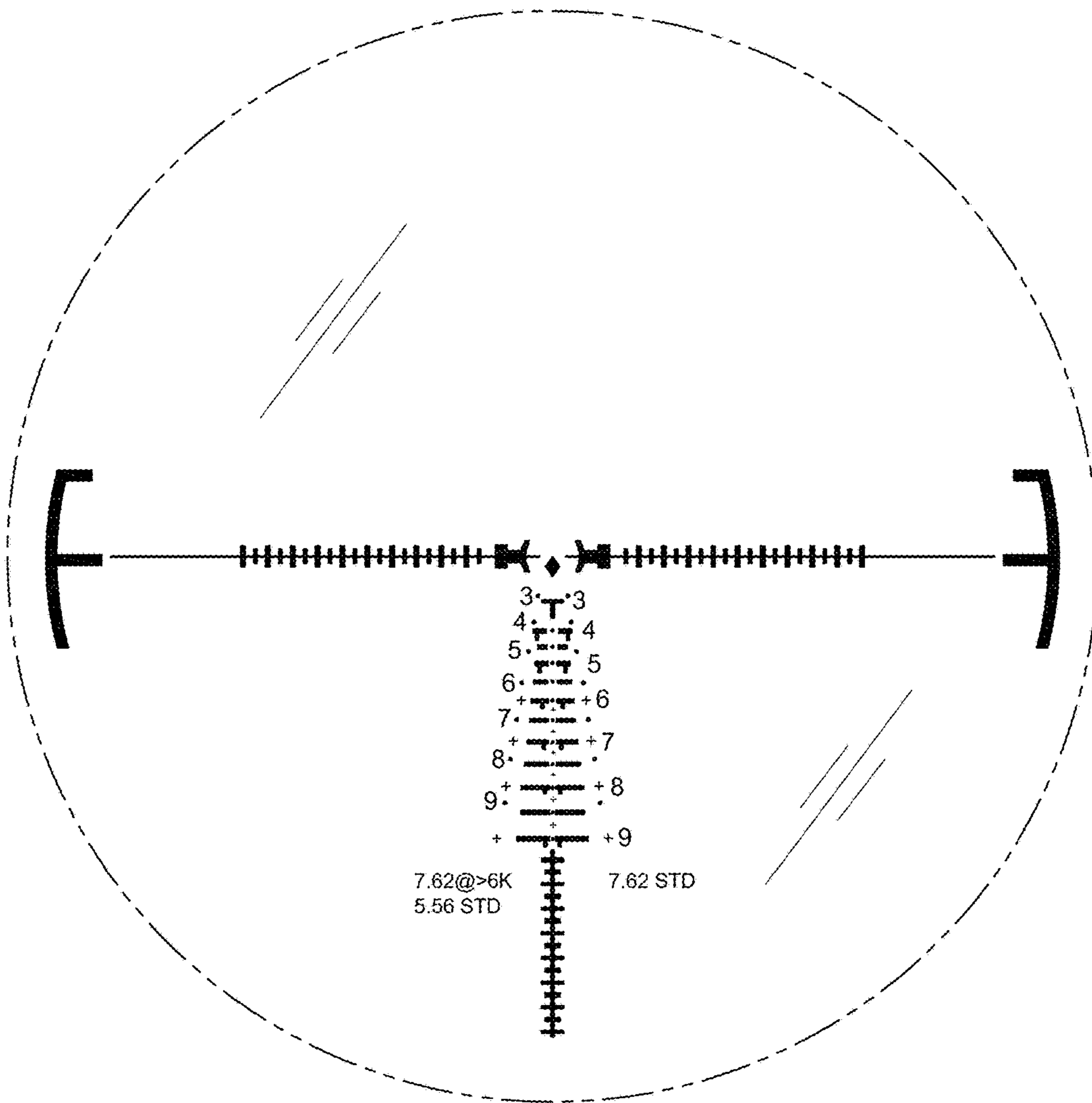


FIG. 1

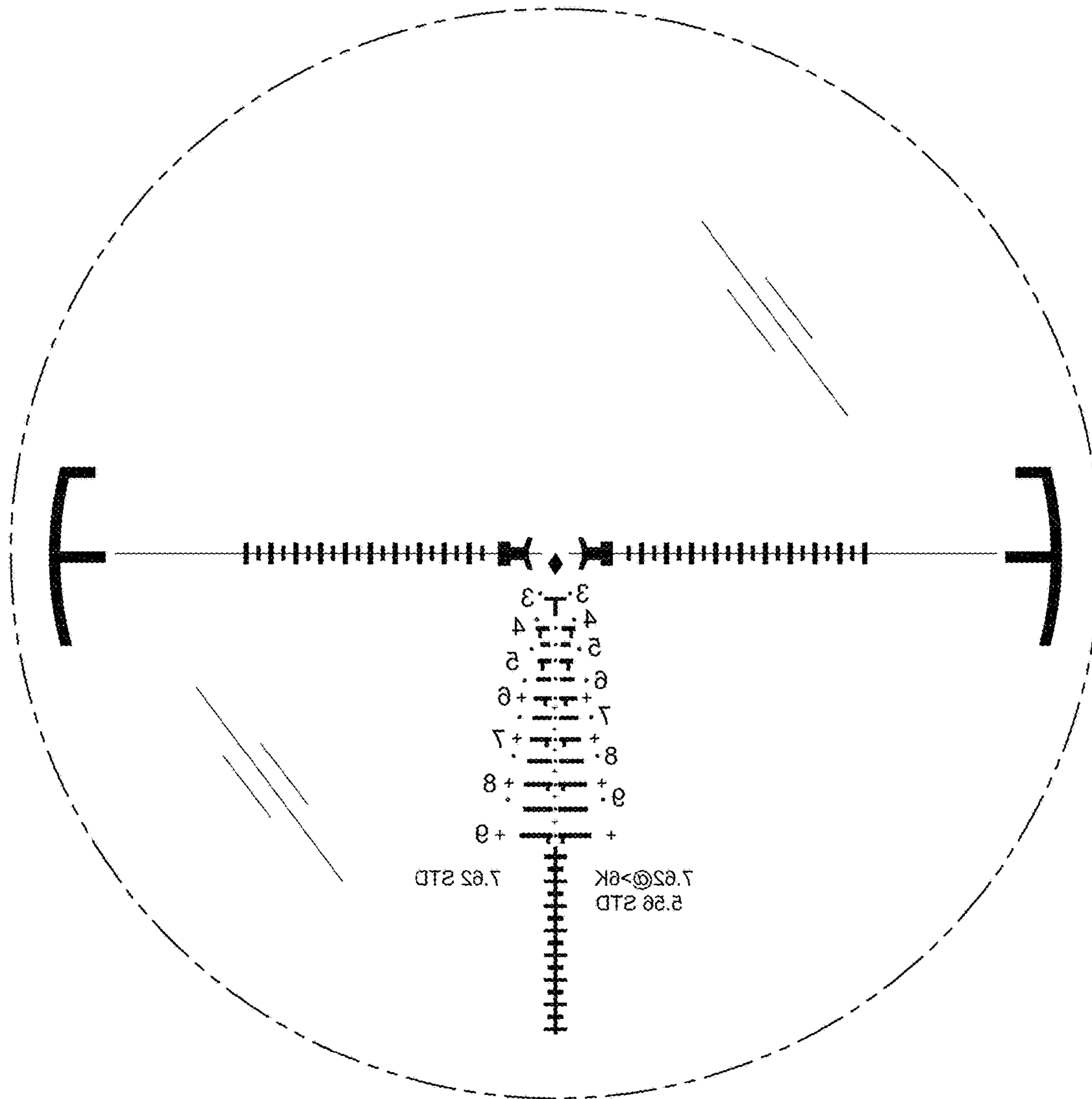


FIG. 2

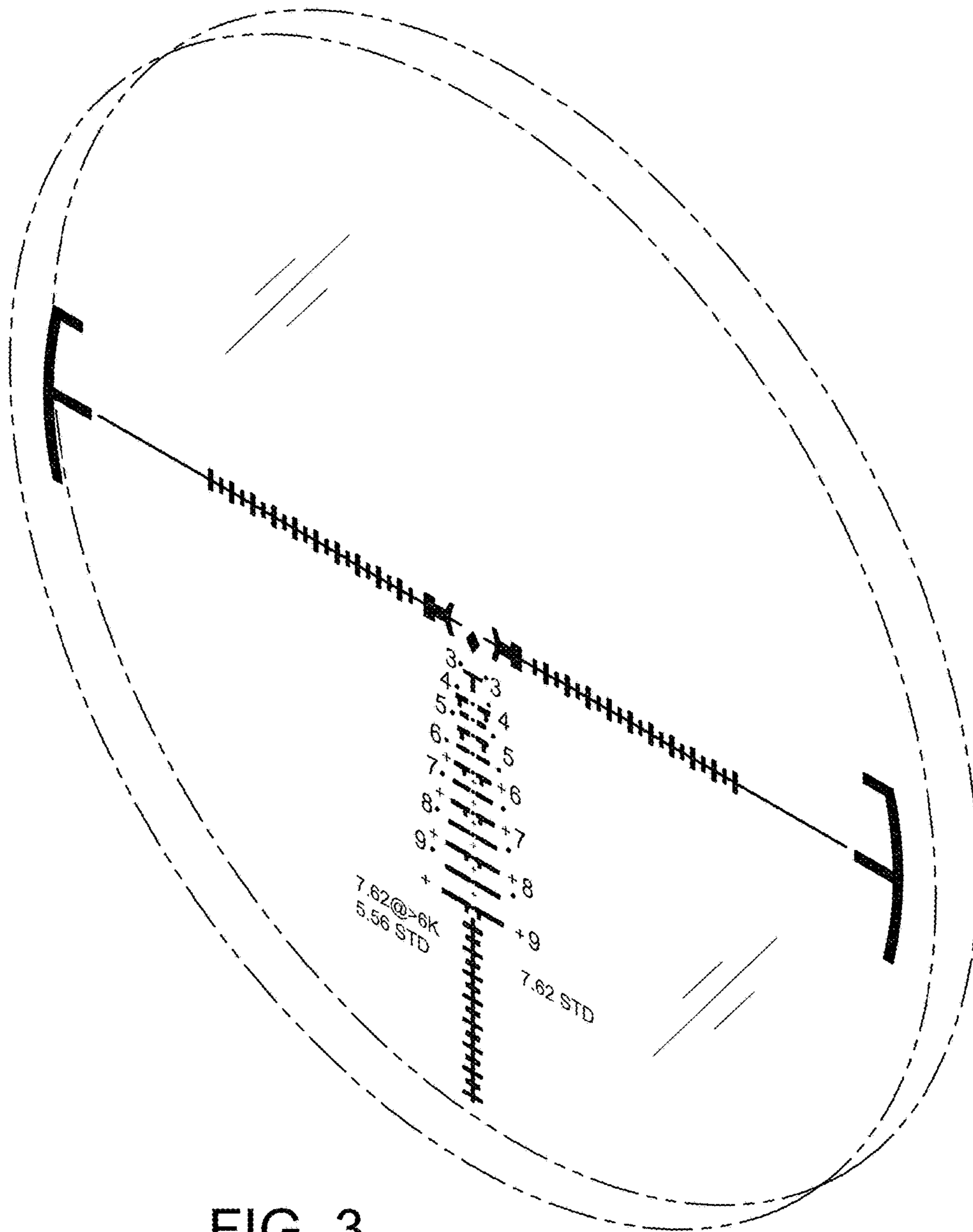


FIG. 3