



US00D861912S

(12) **United States Design Patent** (10) **Patent No.:** **US D861,912 S**
Ehret (45) **Date of Patent:** **** Oct. 1, 2019**

(54) **PERSONAL MASSAGER**
(71) Applicant: **Lovehoney Group Limited**, Bath (GB)
(72) Inventor: **Susan Ann Ehret**, Queensland (AU)
(73) Assignee: **LoveHoney Group Limited**, Bath (GB)
(**) Term: **15 Years**
(21) Appl. No.: **29/679,329**
(22) Filed: **Feb. 5, 2019**

D552,748 S * 10/2007 Gromosaik D24/215
D552,749 S * 10/2007 Gromosaik D24/215
D563,557 S * 3/2008 Fink D24/200
D564,666 S * 3/2008 Klearman D24/215
D567,951 S * 4/2008 Fink D24/200
D567,953 S * 4/2008 Fink D24/200
D576,736 S * 9/2008 Hagege D24/215
D658,825 S * 5/2012 Wolfe, Jr. D30/160
D667,131 S * 9/2012 Faussett D24/215
D741,502 S * 10/2015 Gomez D24/215
D747,832 S * 1/2016 Setser D30/160
D762,309 S * 7/2016 Cohen D24/211
D765,873 S * 9/2016 Hetzel D24/214
D773,066 S * 11/2016 Sedic D24/215
D844,800 S * 4/2019 Ehret D24/215
D846,754 S * 4/2019 Nelson D24/215

Related U.S. Application Data

(62) Division of application No. 29/601,664, filed on Apr. 25, 2017, now Pat. No. Des. 844,800.
(51) **LOC (12) Cl.** **28-03**
(52) **U.S. Cl.**
USPC **D24/215**
(58) **Field of Classification Search**
USPC 601/15, 18, 19, 27, 28, 29, 30, 31, 32, 601/46, 47, 48, 52, 72, 99, 112, 113, 118, 601/135, 137, DIG. 12, DIG. 14, DIG. 15, 601/DIG. 16, DIG. 17; D24/200, 211, D24/212, 213, 214, 215; D30/160; 600/38; D23/366, 367
CPC A61H 2201/0153; A61H 19/30; A61H 19/50; A61H 2201/0192; A61H 19/00
See application file for complete search history.

OTHER PUBLICATIONS

Lovehoney, "Oxballs Squeeze 2-Inch Ball Stretcher", Dec. 14, 2017. <https://www.lovehoney.com/product.cfm?p=38790>. Shown on p. 1. (Year: 2017) (Year: 2017).*

* cited by examiner

Primary Examiner — Cynthia Ramirez
Assistant Examiner — Michael A Maharajh
(74) *Attorney, Agent, or Firm* — Thomas A. O'Rourke; Bodner & O'Rourke, LLP

(57) **CLAIM**

The ornamental design for a personal massager, as shown and described.

DESCRIPTION

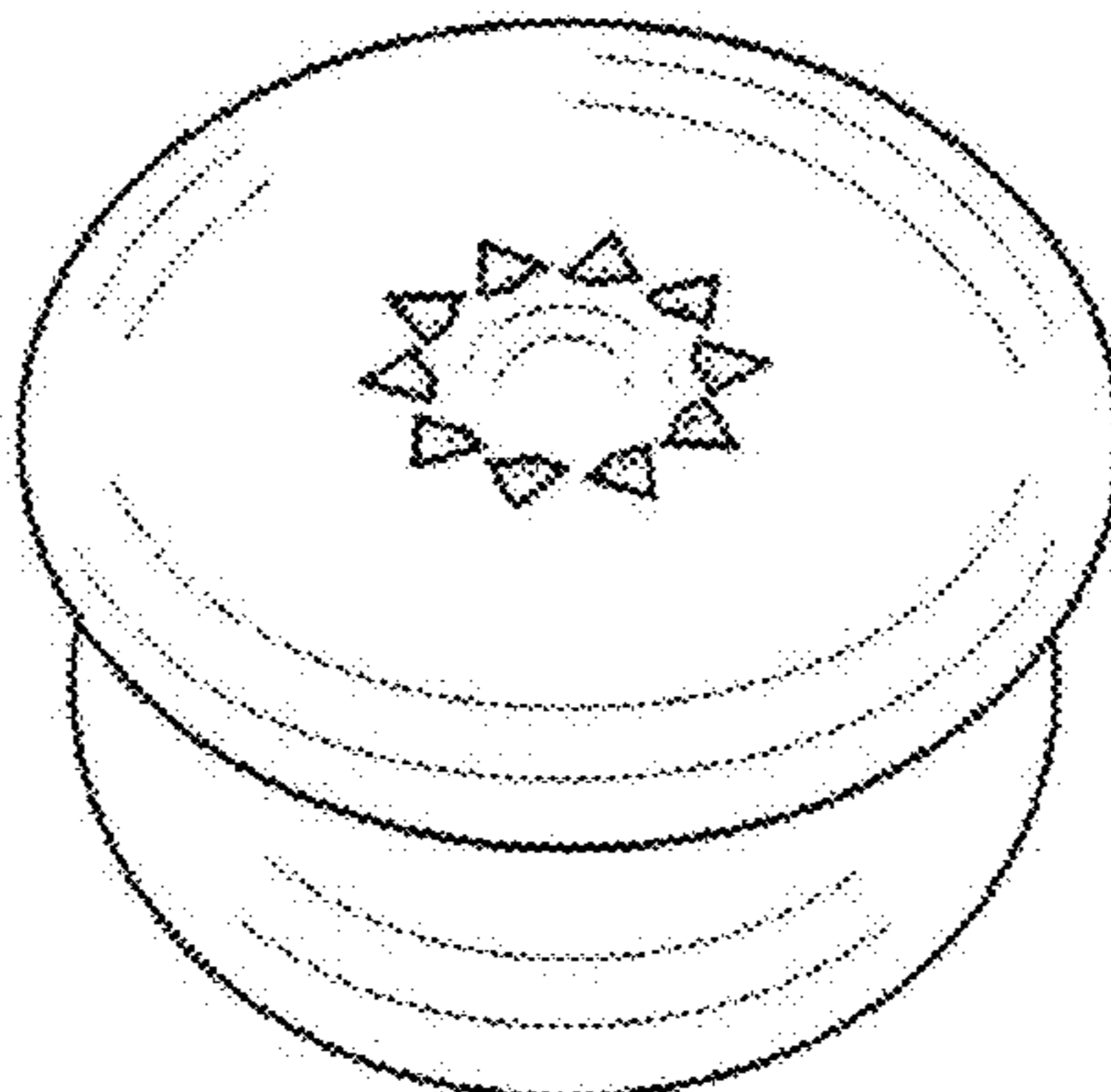
FIG. 1 is a perspective view of a personal massager showing my new design.
FIG. 2 is a top view thereof, the bottom view being identical thereof;
FIG. 3 is a side cutaway view along B-B of FIG. 2 thereof; and,
FIG. 4 is a side view thereof.

1 Claim, 2 Drawing Sheets

(56) **References Cited**

U.S. PATENT DOCUMENTS

2,090,050 A * 8/1937 Jackson A61H 7/003
601/137
D190,896 S * 7/1961 Gerson D24/211
D272,466 S * 1/1984 Masuda D24/211
D322,321 S * 12/1991 Sue D24/214
D350,192 S * 8/1994 Patel D23/366
D378,539 S * 3/1997 Scott D24/211
D403,076 S * 12/1998 York D24/214



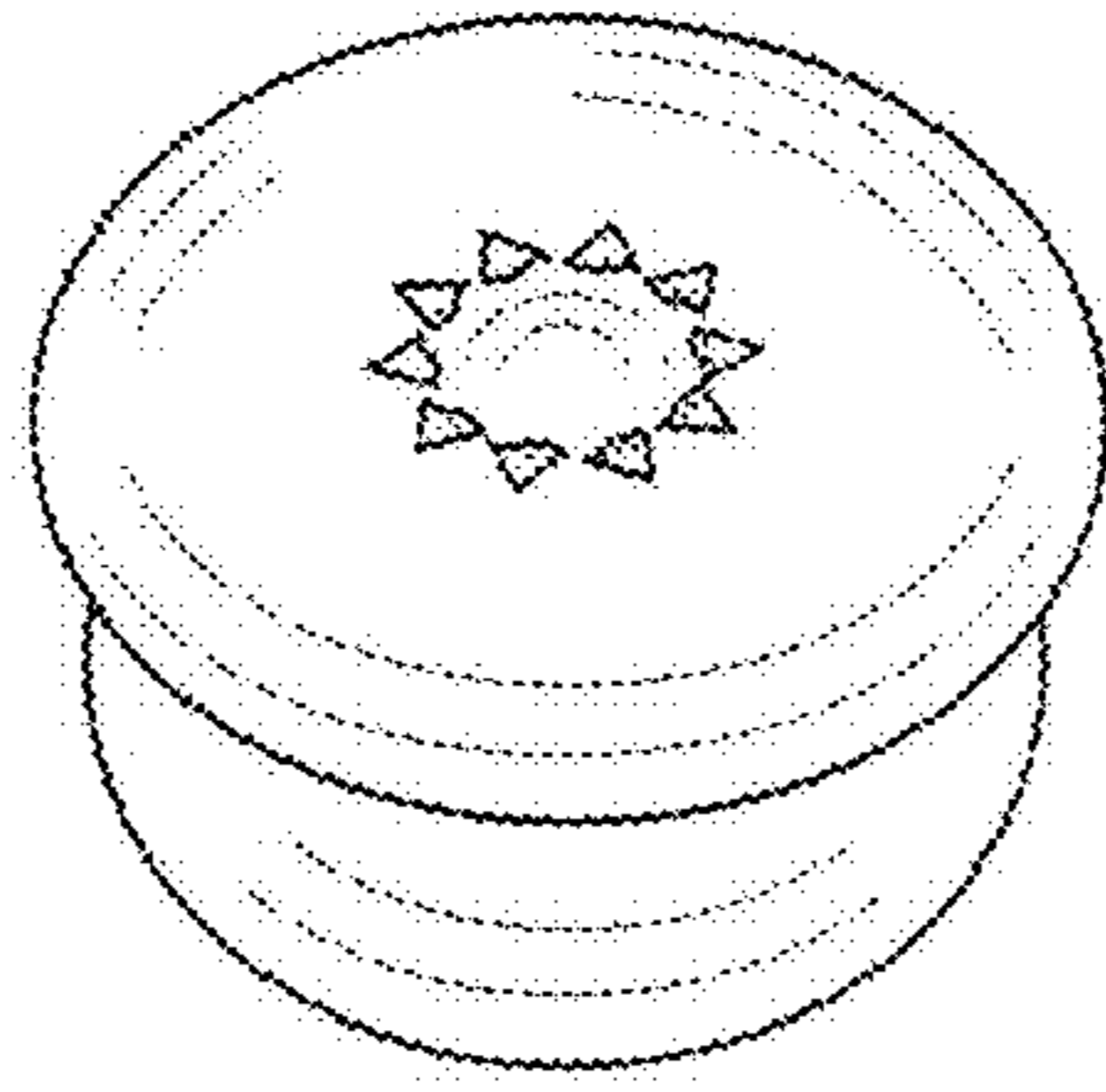


FIG. 1

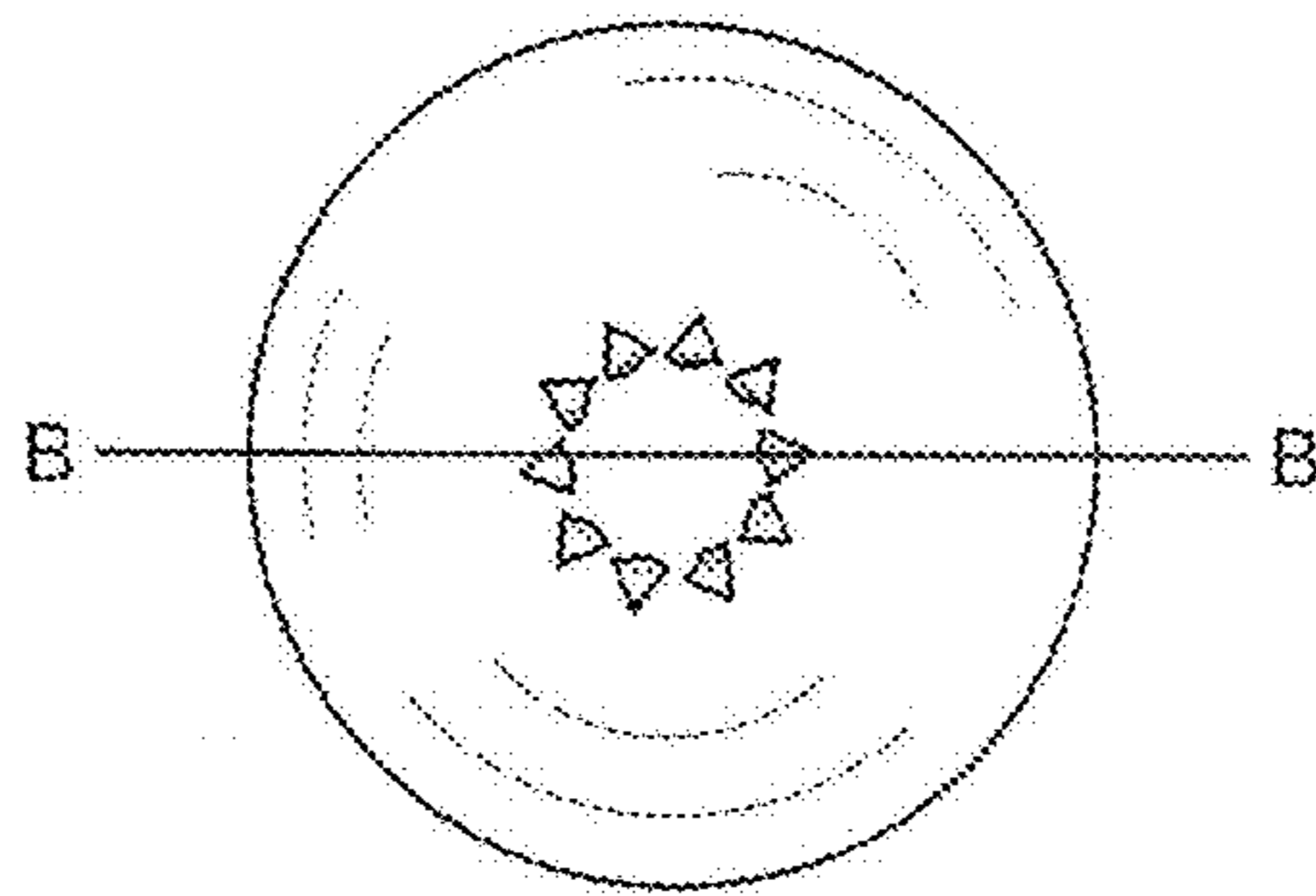


FIG. 2

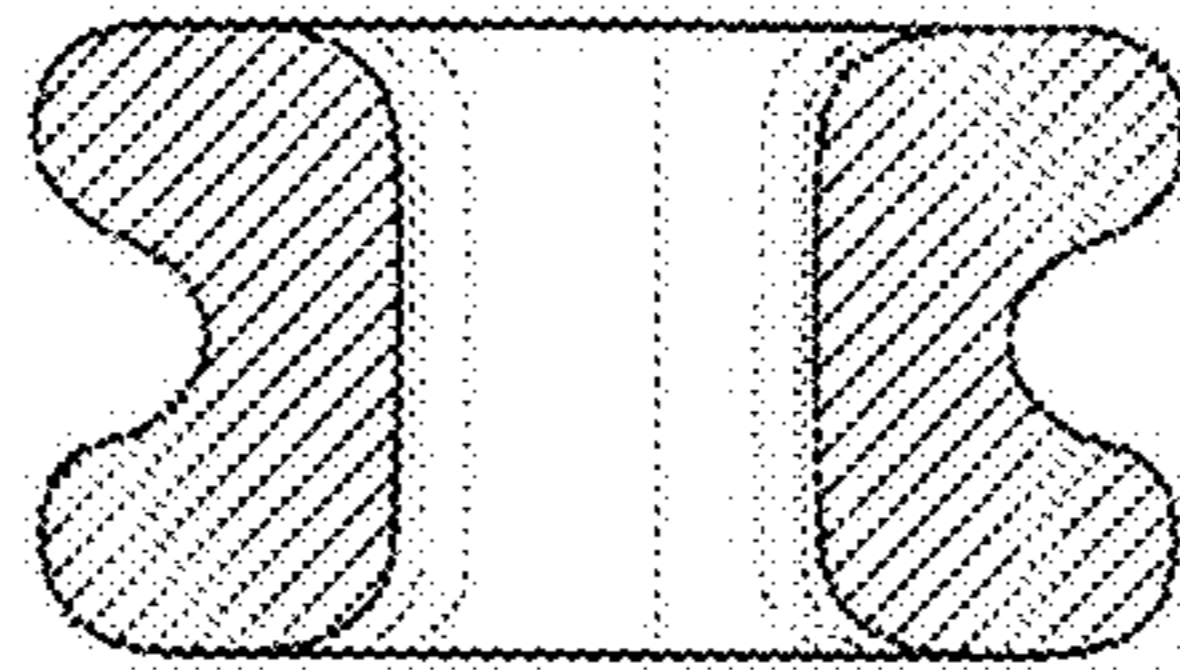


FIG. 3




FIG. 4