



US00D857597S

(12) **United States Design Patent**
Muto

(10) **Patent No.:** **US D857,597 S**

(45) **Date of Patent:** **** Aug. 27, 2019**

(54) **VEHICLE WHEEL, TOY VEHICLE WHEEL,
AND/OR REPLICAS THEREOF**

(71) Applicant: **Bayerische Motoren Werke
Aktiengesellschaft, Munich (DE)**

(72) Inventor: **Shinichi Muto, Shanghai (CN)**

(73) Assignee: **Bayerische Motoren Werke
Aktiengesellschaft, Munich (DE)**

(**) Term: **15 Years**

(21) Appl. No.: **29/635,615**

(22) Filed: **Feb. 1, 2018**

(30) **Foreign Application Priority Data**

Aug. 10, 2017 (DE) 40 2017 100 899

(51) **LOC (12) Cl.** **12-16**

(52) **U.S. Cl.**
USPC **D12/211**

(58) **Field of Classification Search**
USPC D12/204–213; D21/533, 561, 563
CPC B60B 7/00; B60B 7/02; B60B 7/04; B60B
7/06; B60B 3/02; B60B 3/04; B60B 3/06;
B60B 3/10; B60B 1/00; B60B 1/08;
B60B 1/10; B60B 1/12
See application file for complete search history.

(56) **References Cited**

U.S. PATENT DOCUMENTS

D432,974 S 10/2000 Jablonski
D598,834 S 8/2009 Juergens et al.
D663,668 S 7/2012 Pollmann
D667,769 S 9/2012 Pollmann
D671,473 S 11/2012 Zurian

D731,389 S * 6/2015 Gotschke D12/211
D748,558 S * 2/2016 Hans D12/211
D749,029 S * 2/2016 Wheel D12/211
D768,047 S * 10/2016 Hans D12/211
D769,166 S 10/2016 Juergens et al.
D787,415 S 5/2017 Juergens et al.
D793,939 S * 8/2017 Hans D12/211
D828,267 S * 9/2018 Badstuebner D12/209
D828,802 S * 9/2018 McMath D12/211
D835,559 S * 12/2018 Langhals D12/209

FOREIGN PATENT DOCUMENTS

EM 000735758-0004 7/2007
EM 001744640-0003 11/2011
EM 001867169-0005 6/2013
EM 002015602-0004 8/2013
WO WO DM/044406 8/1998

* cited by examiner

Primary Examiner — Sheryl Lane

Assistant Examiner — Calvin E Vansant

(74) *Attorney, Agent, or Firm* — Crowell & Moring LLP

(57) **CLAIM**

The ornamental design for a vehicle wheel, toy vehicle wheel, and/or replicas thereof, as shown and described.

DESCRIPTION

FIG. 1 is a perspective view of a vehicle wheel, toy vehicle wheel, and/or replicas thereof according to the design; FIG. 2 is an additional perspective view thereof; FIG. 3 is an additional perspective view thereof; FIG. 4 is a front view thereof; FIG. 5 is a rear view thereof; and, FIG. 6 is a side view thereof. FIG. 5 is shown in low-contrast rendering to depict environmental subject matter and forms no part of the claim.

1 Claim, 6 Drawing Sheets







Fig. 1



Fig. 2



Fig. 3



Fig. 4




Fig. 5




Fig. 6