



US00D849667S

(12) **United States Design Patent**
Sun et al.

(10) **Patent No.:** **US D849,667 S**

(45) **Date of Patent:** **** May 28, 2019**

(54) **TIRE FOR VEHICLE**

(71) Applicant: **Qingdao Sentury Tire Co., Ltd.**,
Qingdao, Shandong (CN)

(72) Inventors: **Wen Sun**, Shandong (CN); **Yanmei Zhang**, Shandong (CN); **Jingjing Chu**, Shandong (CN); **Yixin Zhang**, Shandong (CN)

(73) Assignee: **Qingdao Sentury Tire Co., Ltd.**,
Qingdao, Shandong (CN)

(**) Term: **15 Years**

(21) Appl. No.: **29/633,458**

(22) Filed: **Jan. 14, 2018**

(51) **LOC (11) Cl.** **12-15**

(52) **U.S. Cl.**
USPC **D12/564**

(58) **Field of Classification Search**
USPC D12/533-567
CPC B60C 11/0302; B60C 2011/0358; B60C 2011/0374; B60C 2011/0386; B60C 2011/0388
See application file for complete search history.

(56) **References Cited**

U.S. PATENT DOCUMENTS

D362,420 S * 9/1995 Heinen D12/564
D448,721 S * 10/2001 Ochi D12/564

D472,516 S * 4/2003 Douce D12/560
D603,785 S * 11/2009 Ochi D12/564
D736,692 S * 8/2015 Fujita D12/564
D819,550 S * 6/2018 Galano D12/545
D829,159 S * 9/2018 Youn D12/564
D829,640 S * 10/2018 Lee D12/564

* cited by examiner

Primary Examiner — George D. Kirschbaum

Assistant Examiner — Joseph J Kukella

(74) *Attorney, Agent, or Firm* — Houtteman Law LLC

(57) **CLAIM**

The ornamental design for a tire for vehicle, as shown and described.

DESCRIPTION

FIG. 1 is a side view of a tire for vehicle showing my new design;
FIG. 2 is a front view of tire for vehicle shown in FIG. 1;
FIG. 3 is a enlarged view of a portion of the tire for vehicle shown in FIG. 1; and,
FIG. 4 is a perspective view of the tire for vehicle shown in FIG. 1.

1 Claim, 4 Drawing Sheets






FIG.1




FIG.2




FIG.3



FIG.4