



US00D848106S

(12) **United States Design Patent** (10) **Patent No.:** **US D848,106 S**
Michel et al. (45) **Date of Patent:** **** May 14, 2019**

(54) **SALT BLOCK**
(71) Applicant: **Morton Salt, Inc.**, Chicago, IL (US)
(72) Inventors: **Evelyne Michel**, Levallois-Perret (FR); **Thorsten Kopp**, Hannover (DE); **Brian Grindley**, Chicago, IL (US); **John MacKinnon**, Vernon Hills, IL (US); **Ronell Scheller**, Chicago, IL (US); **Amy Vemulapalli**, Chicago, IL (US)
(73) Assignee: **MORTON SALT, INC.**, Chicago, IL (US)
(**) Term: **15 Years**
(21) Appl. No.: **29/650,399**
(22) Filed: **Jun. 6, 2018**

Related U.S. Application Data

(62) Division of application No. 29/600,315, filed on Apr. 11, 2017, now Pat. No. Des. 834,280.
(51) **LOC (11) Cl.** **01-01**
(52) **U.S. Cl.**
USPC **D1/100**
(58) **Field of Classification Search**
USPC D1/100-130, 199; 426/104, 108, 138, 426/391, 549, 808, 94, 143, 559, 560; D24/101-104; D28/8.1, 63; D6/601; D32/40, 43; D9/707, 756; D30/160; D18/56; D25/113, 115; D23/366
CPC A23G 3/50; A23G 3/54; A23J 3/26; A23L 1/0067; B41J 2/17593
See application file for complete search history.

References Cited

U.S. PATENT DOCUMENTS

D99,590 S * 5/1936 Torongo D1/100
3,757,365 A * 9/1973 Kretchmer A47G 9/10
5/636

D284,132 S * 6/1986 Larson D1/120
4,682,154 A * 7/1987 Fearon G08B 13/2411
235/493
D319,751 S * 9/1991 Hoff D6/601
5,367,140 A * 11/1994 Jouaneh G02B 6/4226
219/121.64
D357,338 S 4/1995 Bornhorst
D407,745 S * 4/1999 Brown D18/56
D410,026 S * 5/1999 Brown D18/56
D433,068 S 10/2000 Dunlap
D465,858 S 11/2002 Griffith
D562,461 S 2/2008 Nash
D580,553 S 11/2008 Nash
D598,635 S * 8/2009 Geoffrion D1/127
D634,959 S * 3/2011 McNaughton D6/601
D647,686 S 11/2011 Mann
D669,213 S 10/2012 Celia
D676,216 S 2/2013 Peterson
D702,329 S * 4/2014 Cerda D23/269

(Continued)

Primary Examiner — Katie Jane Stofko
(74) *Attorney, Agent, or Firm* — Oblon, McClelland, Maier & Neustadt, L.L.P.

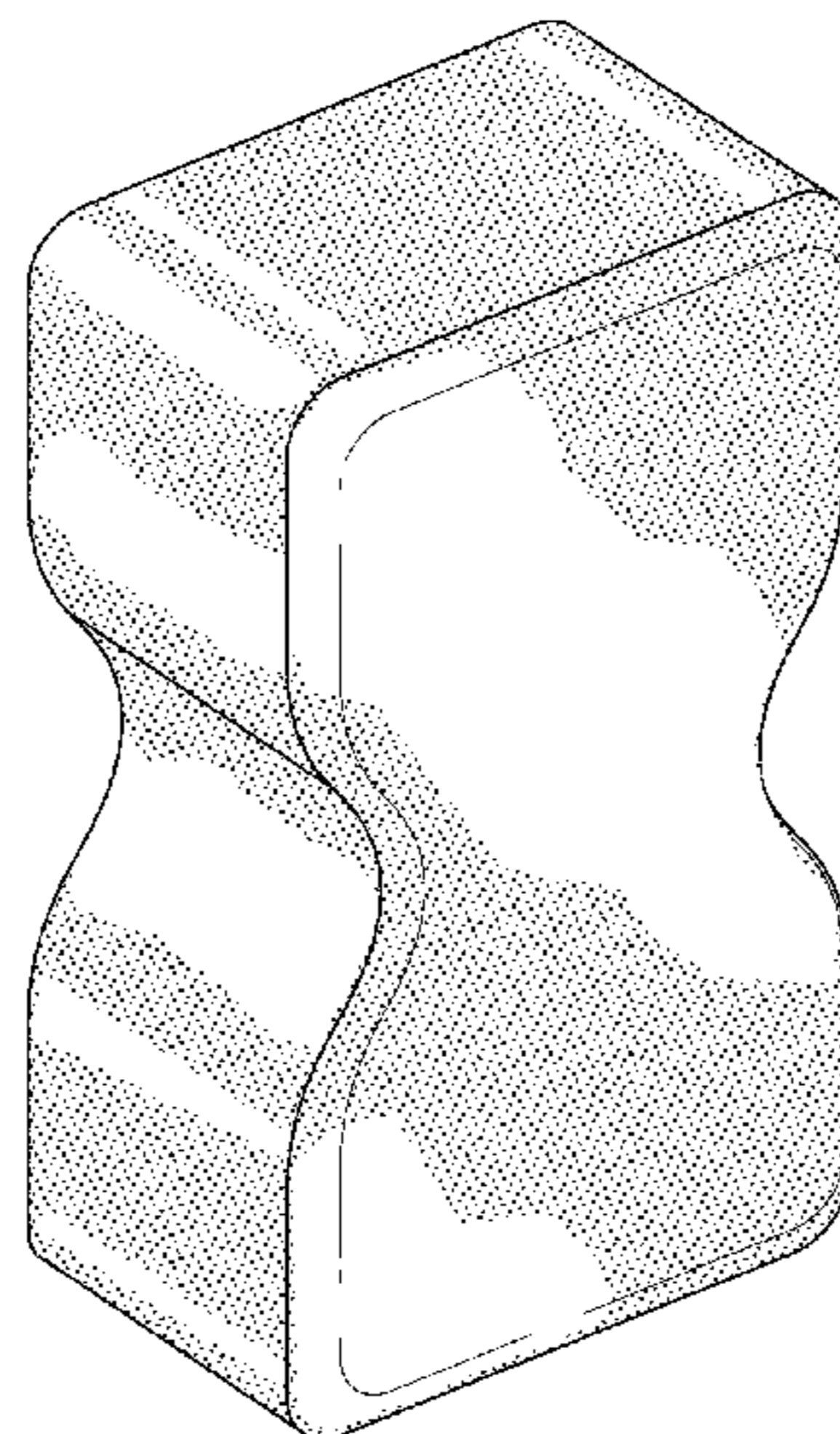
(57) **CLAIM**

The ornamental design for a salt block, as shown and described.

DESCRIPTION

FIG. 1 is a front, top, and left side perspective view of a salt block;
FIG. 2 is a front elevational view thereof, the rear elevational view being a mirror image of the front elevational view;
FIG. 3 is a left side elevational view thereof, the right side elevational view being a mirror image of the left side elevational view; and,
FIG. 4 is a top plan view thereof, the bottom plan view being a mirror image of the top plan view.

1 Claim, 2 Drawing Sheets



(56)

References Cited

U.S. PATENT DOCUMENTS

D714,017 S	9/2014	Rogers	
D763,544 S	8/2016	Mann	
D778,526 S *	2/2017	Martin	D1/125
10,058,108 B2 *	8/2018	Bufton	A23G 1/54

* cited by examiner

FIG.1

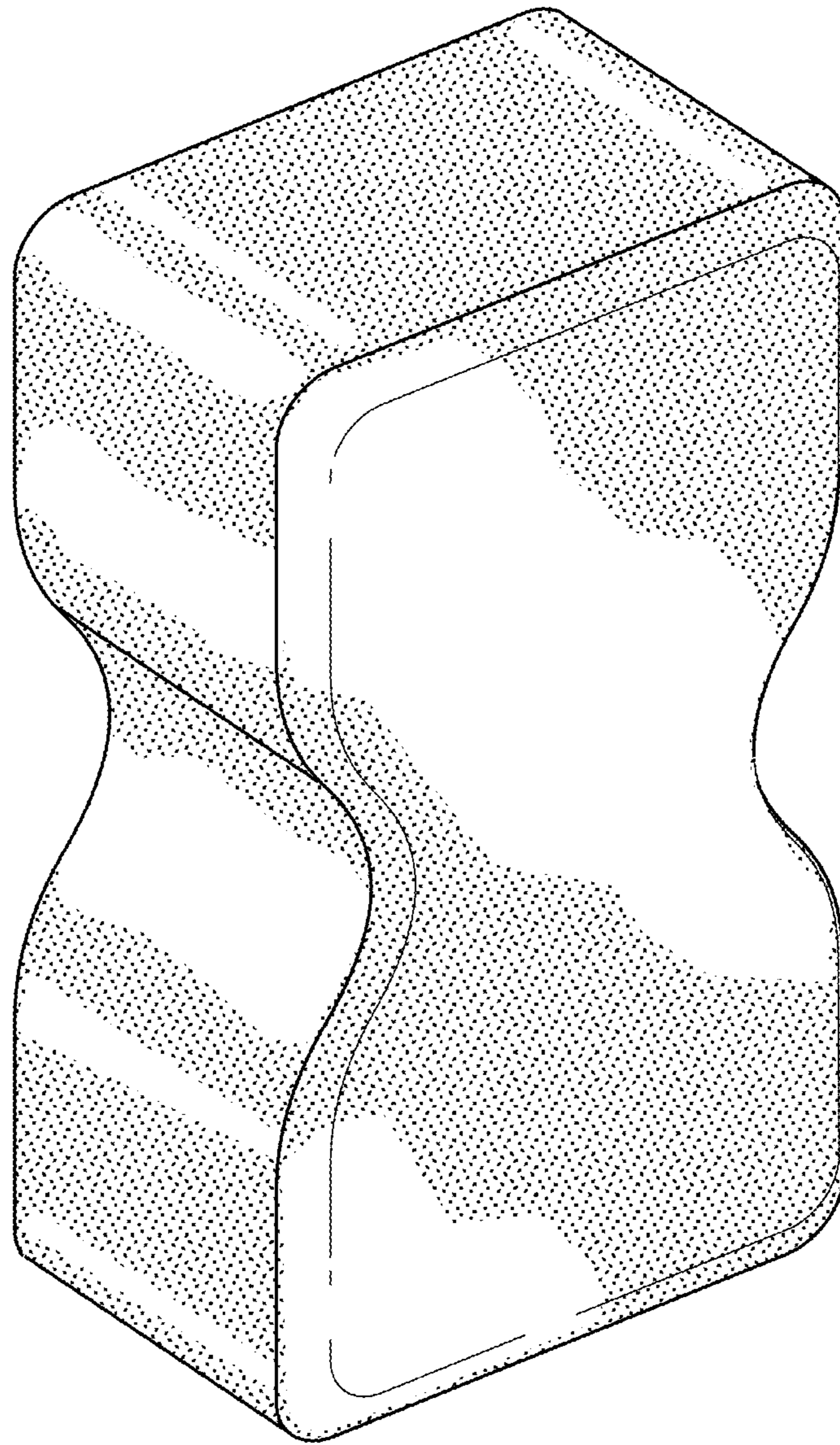


FIG.2

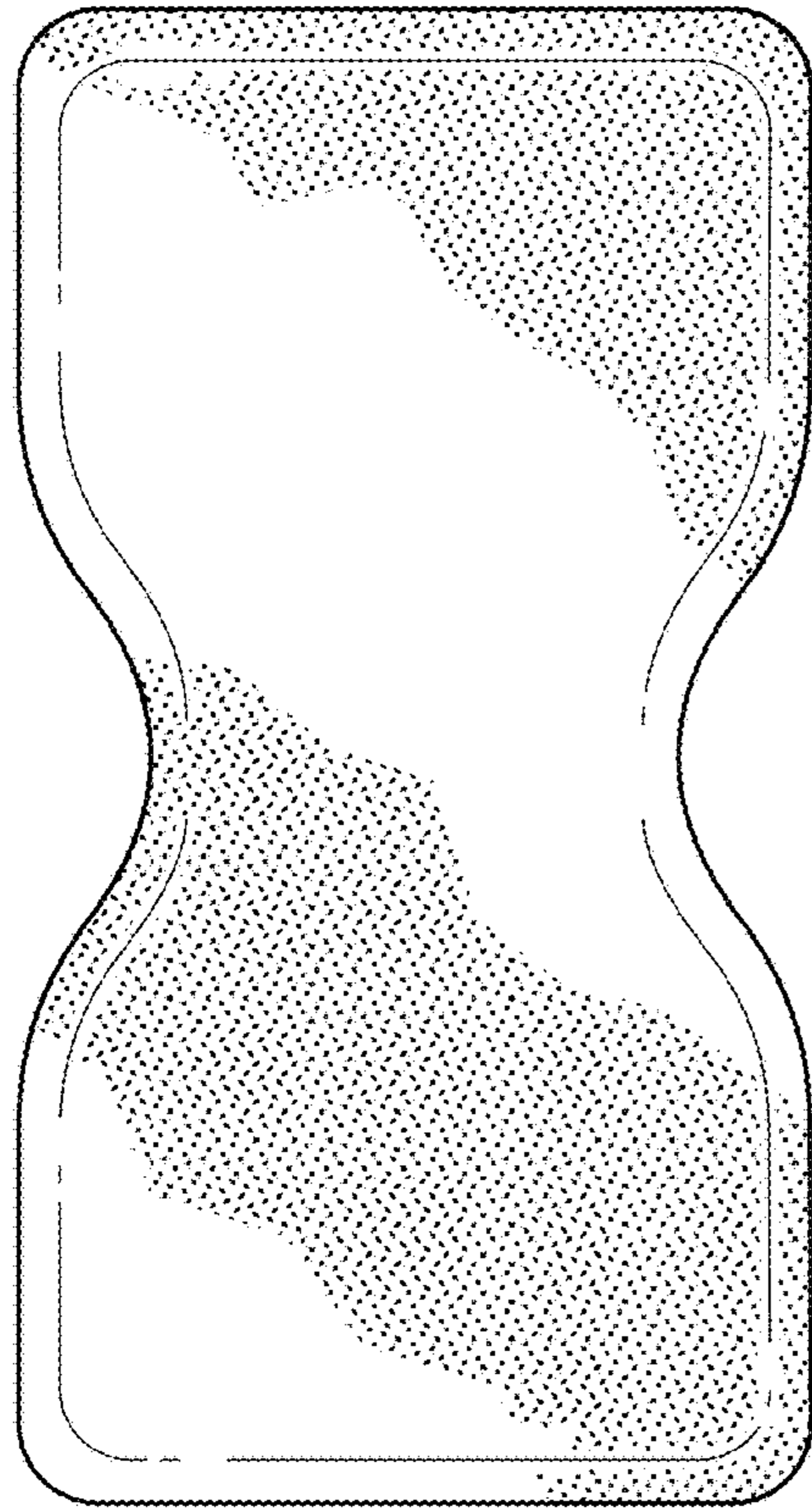


FIG.3

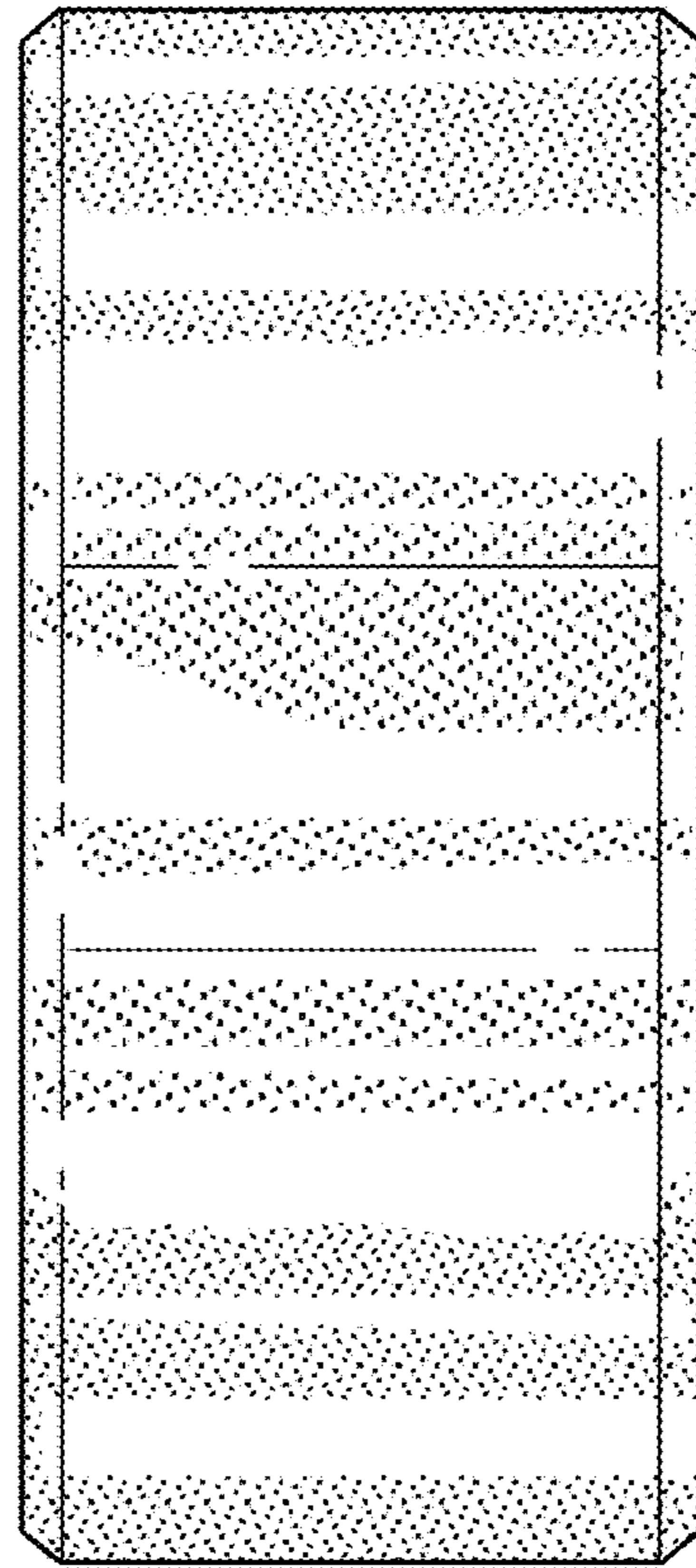


FIG.4

