



US00D847079S

(12) **United States Design Patent** (10) **Patent No.:** **US D847,079 S**
Nightingale et al. (45) **Date of Patent:** **** Apr. 30, 2019**

(54) **VEHICLE ROOF**
(71) Applicant: **Jaguar Land Rover Limited**, Whitley, Coventry (GB)
(72) Inventors: **Hugo Nightingale**, Coventry (GB); **Roman Bertin**, Coventry (GB)
(73) Assignee: **Jaguar Land Rover Limited**, Whitley, Coventry (GB)
(**) Term: **15 Years**
(21) Appl. No.: **29/636,841**
(22) Filed: **Feb. 12, 2018**

(30) **Foreign Application Priority Data**
Aug. 29, 2017 (EM) 004170249
(51) **LOC (11) Cl.** **12-16**
(52) **U.S. Cl.**
USPC **D12/401**
(58) **Field of Classification Search**
USPC D12/40-405; D6/610.611, 596, 601-603, D6/615, 617, 621; D7/332, 334-337
CPC B60J 7/19; B60J 7/0435
See application file for complete search history.

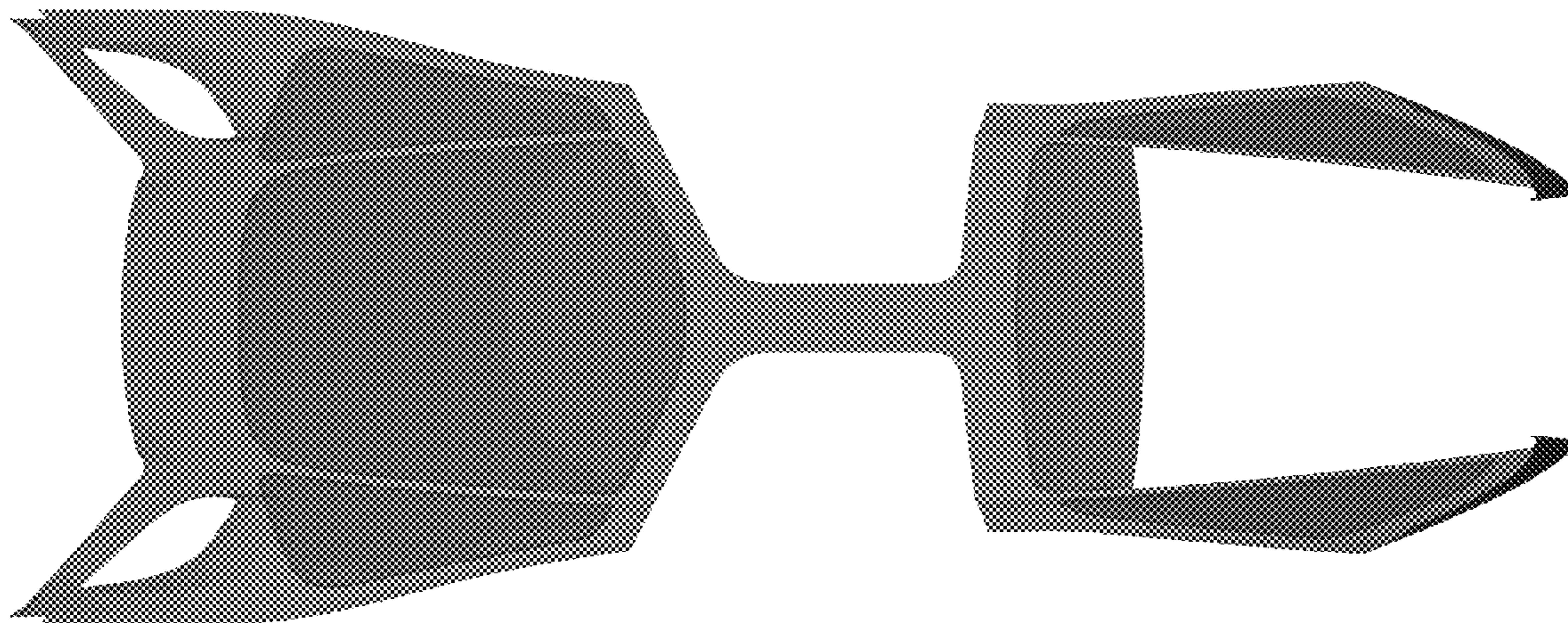
(56) **References Cited**
U.S. PATENT DOCUMENTS
D678,173 S * 3/2013 McIntire D12/401
D686,136 S * 7/2013 Galley D12/401
D690,256 S * 9/2013 Ewringmann D12/401
D728,450 S * 5/2015 Yen D12/401
D730,806 S * 6/2015 Lim D12/401
D776,601 S * 1/2017 McDonald, II D12/401
D793,328 S * 8/2017 Bridges D12/317
D803,141 S * 11/2017 Peat D12/401

D833,366 S * 11/2018 Dowdey D12/401
* cited by examiner
Primary Examiner — Katrina Betton
(74) *Attorney, Agent, or Firm* — Wood Herron & Evans LLP

(57) **CLAIM**
The ornamental design for a vehicle roof, as shown and described.

DESCRIPTION
FIG. 1 is a front right perspective view of a vehicle roof according to the present invention.
FIG. 2 is a front left perspective view of the roof shown in FIG. 1.
FIG. 3 is a rear left perspective view thereof.
FIG. 4 is a rear right perspective view thereof.
FIG. 5 is a front top perspective view thereof.
FIG. 6 is a rear top perspective view thereof.
FIG. 7 is a left top side perspective view thereof.
FIG. 8 is a right top side perspective view thereof.
FIG. 9 is a top view thereof.
FIG. 10 is a bottom view thereof; and,
FIG. 11 is a top view of the roof shown in FIG. 1-10, but with the roof mounted on a vehicle, and the rest of the vehicle shown in de-emphasized and half-tone portions so as to illustrate environmental structure. These portions form no part of the claimed invention. More particularly, in FIG. 11, the inventive roof is shown within the outer broken line, and the lighter elements shown outside the outer broken line form no part of the claimed invention, but are instead included to show environmental aspects thereof. Two smaller inner broken lines also show environmental structure, and form no part of the invention.

1 Claim, 11 Drawing Sheets



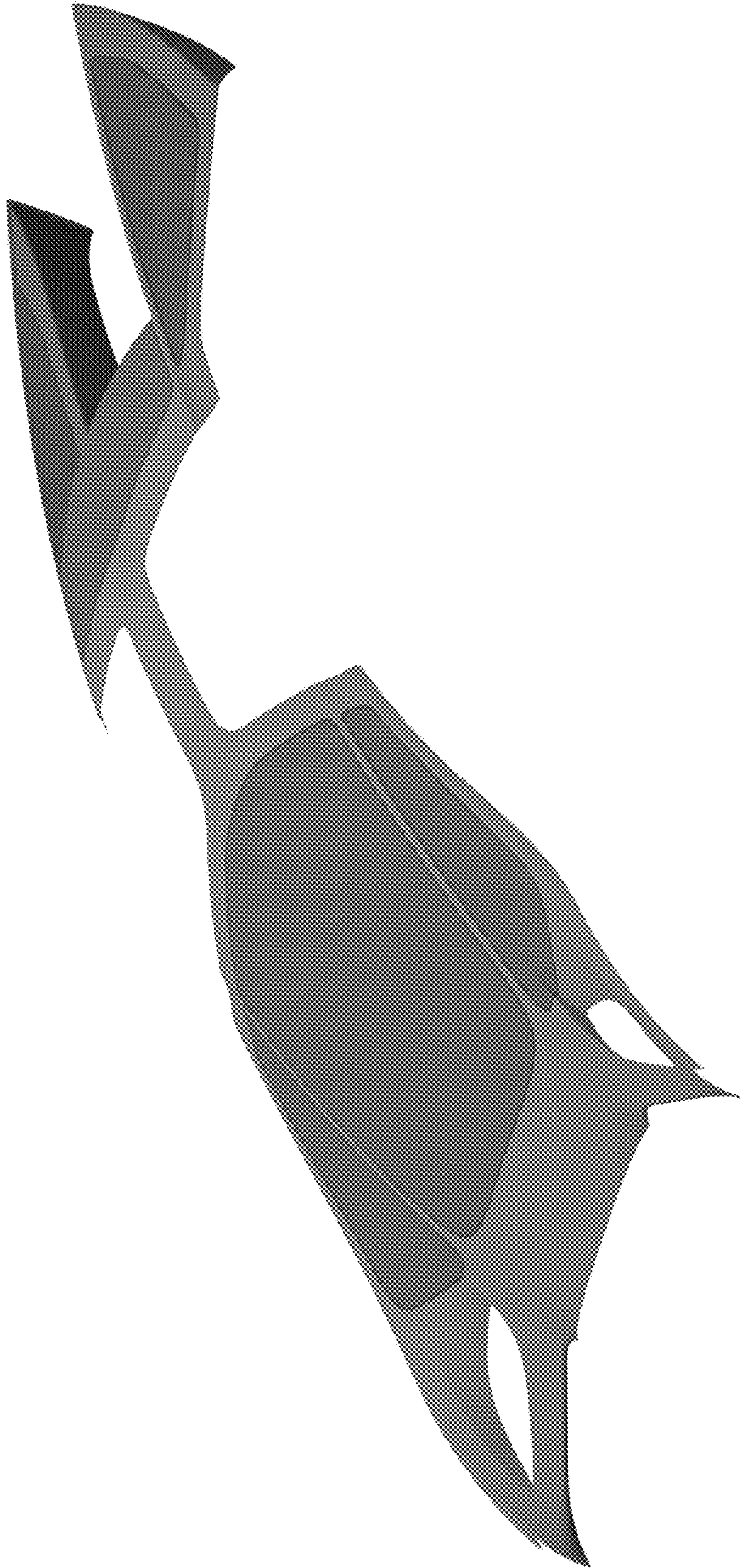


FIG. 1




FIG. 2




FIG. 3




FIG. 4




FIG. 5



FIG. 6

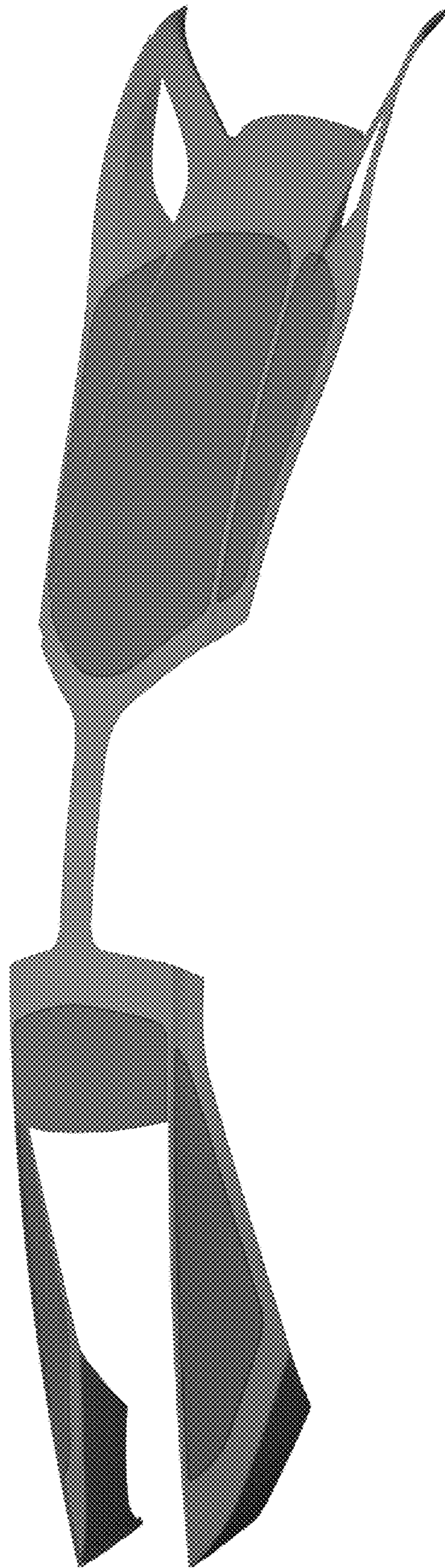


FIG. 7

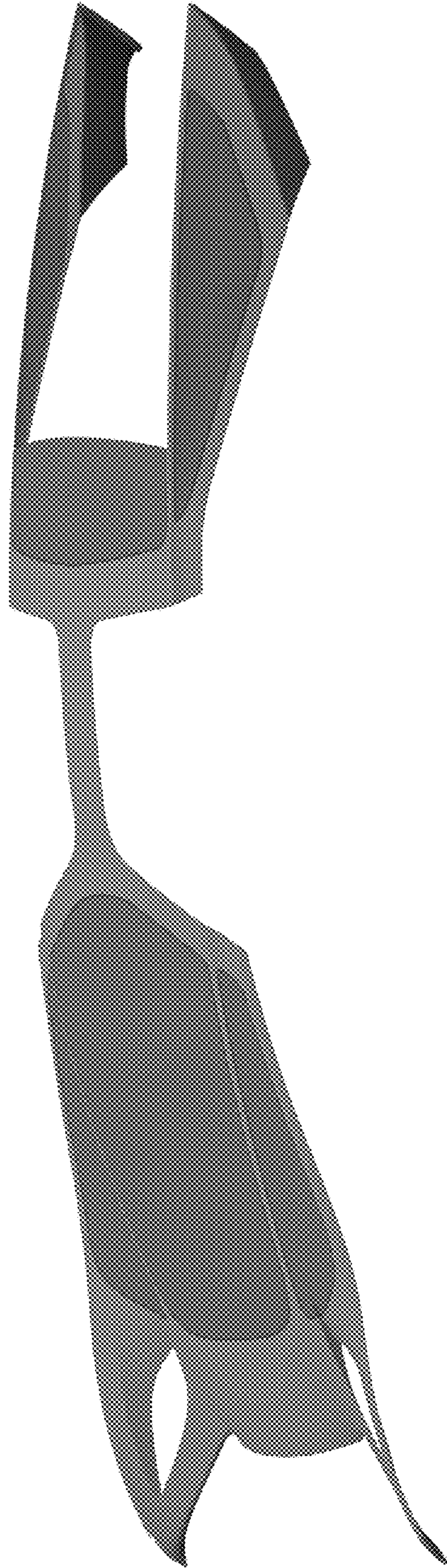


FIG. 8

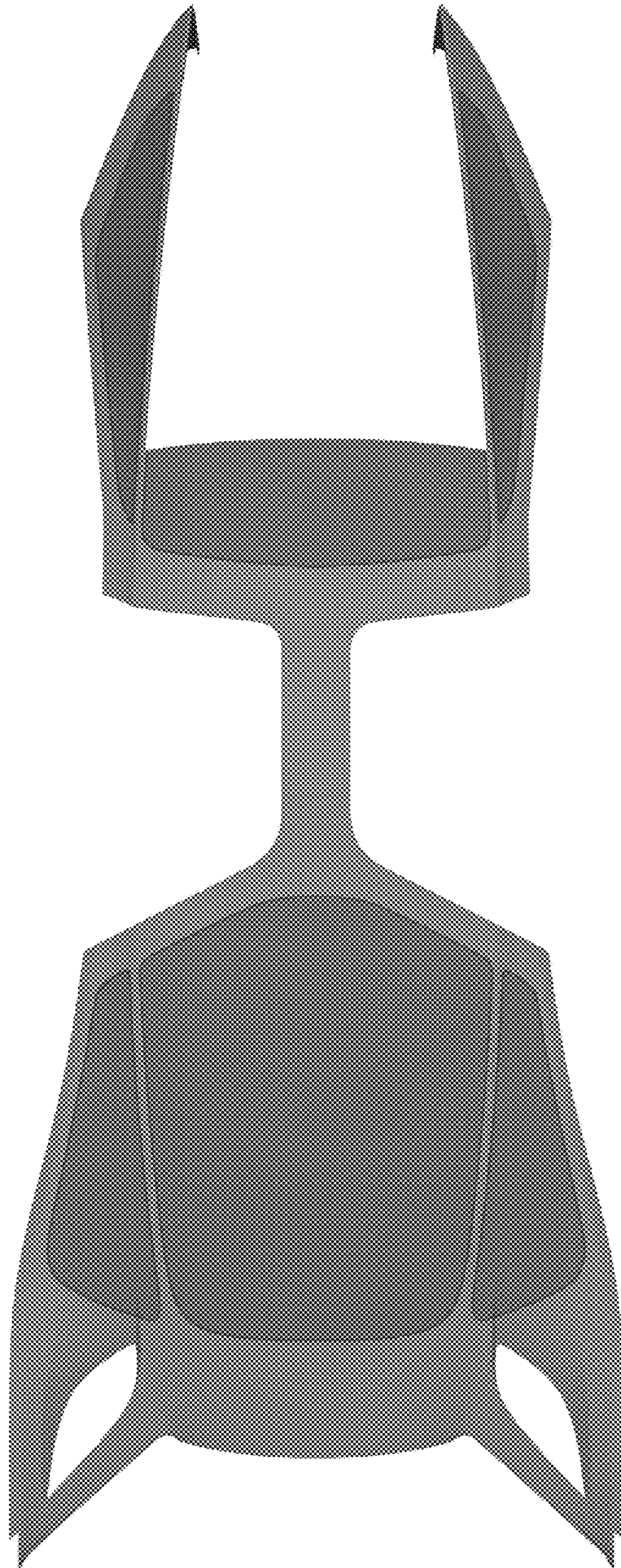


FIG. 9

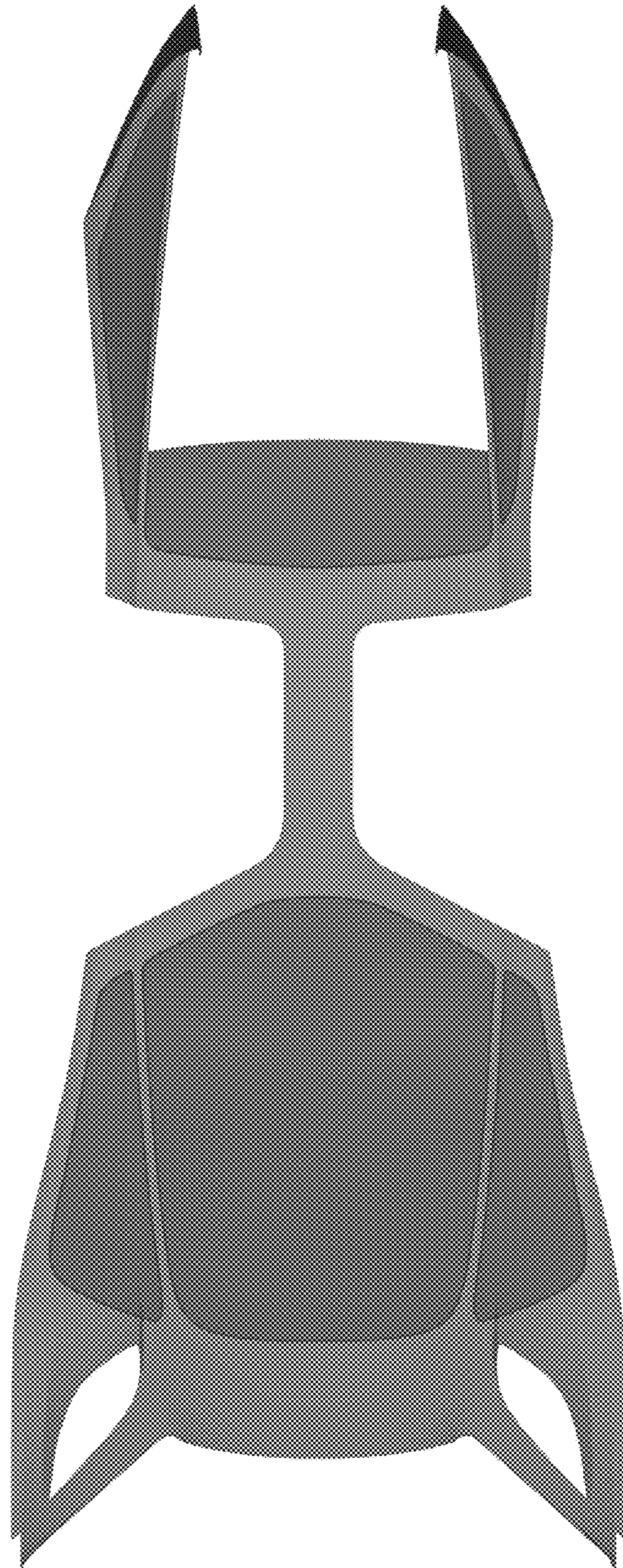


FIG. 10

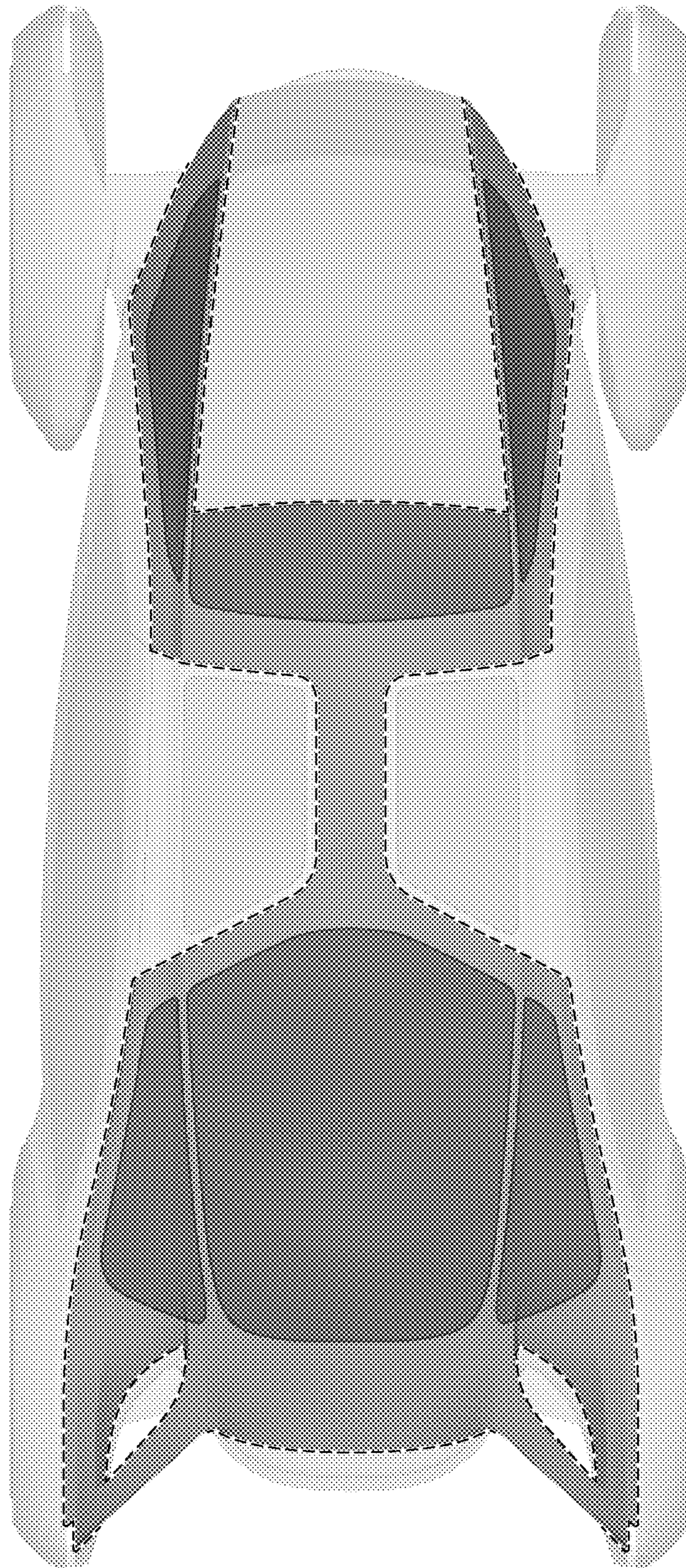


FIG. 11

UNITED STATES PATENT AND TRADEMARK OFFICE
CERTIFICATE OF CORRECTION

PATENT NO. : D847,079 S
APPLICATION NO. : 29/636841
DATED : April 30, 2019
INVENTOR(S) : Hugo Nightingale et al.

Page 1 of 1

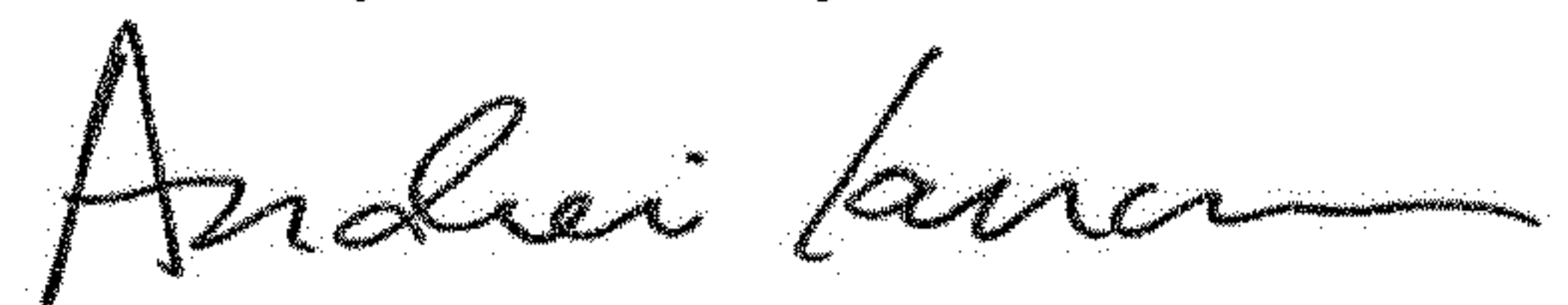
It is certified that error appears in the above-identified patent and that said Letters Patent is hereby corrected as shown below:

On the Title Page

Column 2, Under "Description":

Line 13, the second occurrence of the word "FIG." should be ---FIGS.---

Signed and Sealed this
Twenty-fifth Day of June, 2019



Andrei Iancu
Director of the United States Patent and Trademark Office