



US00D839013S

(12) **United States Design Patent** (10) **Patent No.:** **US D839,013 S**
Ray (45) **Date of Patent:** **** Jan. 29, 2019**

(54) **VEHICLE SEAT**

(71) Applicant: **Jaguar Land Rover Limited**, Whitley, Coventry (GB)

(72) Inventor: **Paul Ray**, Coventry (GB)

(73) Assignee: **Jaguar Land Rover Limited**, Whitley, Coventry (GB)

(**) Term: **15 Years**

(21) Appl. No.: **29/622,595**

(22) Filed: **Oct. 18, 2017**

(51) **LOC (11) Cl.** **06-01**

(52) **U.S. Cl.**
USPC **D6/356**

(58) **Field of Classification Search**

USPC D6/334, 356, 360, 369, 370, 374, 376,
D6/716, 716.1, 716.2, 716.3, 716.4,
D6/716.5, 716.7; D21/521, 533, 548
CPC A61H 2201/0149; B60N 2/06; B60N 2/20;
B60N 2/22; B60N 2/58; B60N 2/68;
B60N 2/80; B60N 2/643; B60N 2/888;
B60N 2/859; B60N 2/1615; B60N
2/7035; B60N 2/42745; B60N 2002/0272;
B60N 2205/35

See application file for complete search history.

(56) **References Cited**

U.S. PATENT DOCUMENTS

D535,485 S * 1/2007 Moburg D6/356
D592,413 S * 5/2009 Higashida D6/356
D723,822 S * 3/2015 Cai D6/356
D747,891 S * 1/2016 Kasparian D6/356
9,415,709 B2 * 8/2016 Ito B60N 2/68

(Continued)

Primary Examiner — Kevin K Rudzinski
Assistant Examiner — Paul D Bohannon

(74) *Attorney, Agent, or Firm* — Wood Herron & Evans LLP

(57) **CLAIM**

The ornamental design for a vehicle seat, as shown and described.

DESCRIPTION

FIG. 1 is a front right perspective view vehicle seat according to the present invention.

FIG. 2 is a front left perspective view of the vehicle seat shown in FIG. 1.

FIG. 3 is a rear left perspective view thereof.

FIG. 4 is a rear right perspective view thereof.

FIG. 5 is a front view thereof.

FIG. 6 is a rear view thereof.

FIG. 7 is a left side view thereof.

FIG. 8 is a right side view thereof.

FIG. 9 is a top view thereof.

FIG. 10 is a front right perspective view of a vehicle seat according to a second embodiment of the present invention.

FIG. 11 is a front left perspective view of the vehicle seat shown in FIG. 10.

FIG. 12 is a rear right perspective view thereof.

FIG. 13 is a rear left perspective view thereof.

FIG. 14 is a front view thereof.

FIG. 15 is a rear view thereof.

FIG. 16 is a left side view thereof.

FIG. 17 is a right side view thereof.

FIG. 18 is a top view thereof.

FIG. 19 is a front right perspective view of a vehicle seat according to a third embodiment of the present invention.

FIG. 20 is a front left perspective view of the vehicle seat shown in FIG. 19.

FIG. 21 is a rear right perspective view thereof.

FIG. 22 is a rear left perspective view thereof.

FIG. 23 is a front view thereof.

FIG. 24 is a rear view thereof.

FIG. 25 is a left side view thereof.

FIG. 26 is a right side view thereof; and,

FIG. 27 is a top view thereof.

1 Claim, 27 Drawing Sheets



(56)

References Cited

U.S. PATENT DOCUMENTS

D771,398 S * 11/2016 Buffery D6/356
9,623,770 B2 * 4/2017 Furuta B60N 2/68
D801,065 S * 10/2017 Willis D6/356
D804,206 S * 12/2017 Varga D6/356
D805,312 S * 12/2017 Varga D6/356
D824,184 S * 7/2018 Willis D6/356
10,011,201 B2 * 7/2018 Nitsuma B60N 2/4228

* cited by examiner



FIG. 1



FIG. 2



FIG. 3



FIG. 4



FIG. 5



FIG. 6



FIG. 7



FIG. 8




FIG. 9



FIG. 10



FIG. 11




FIG. 12



FIG. 13



FIG. 14



FIG. 15



FIG. 16



FIG. 17

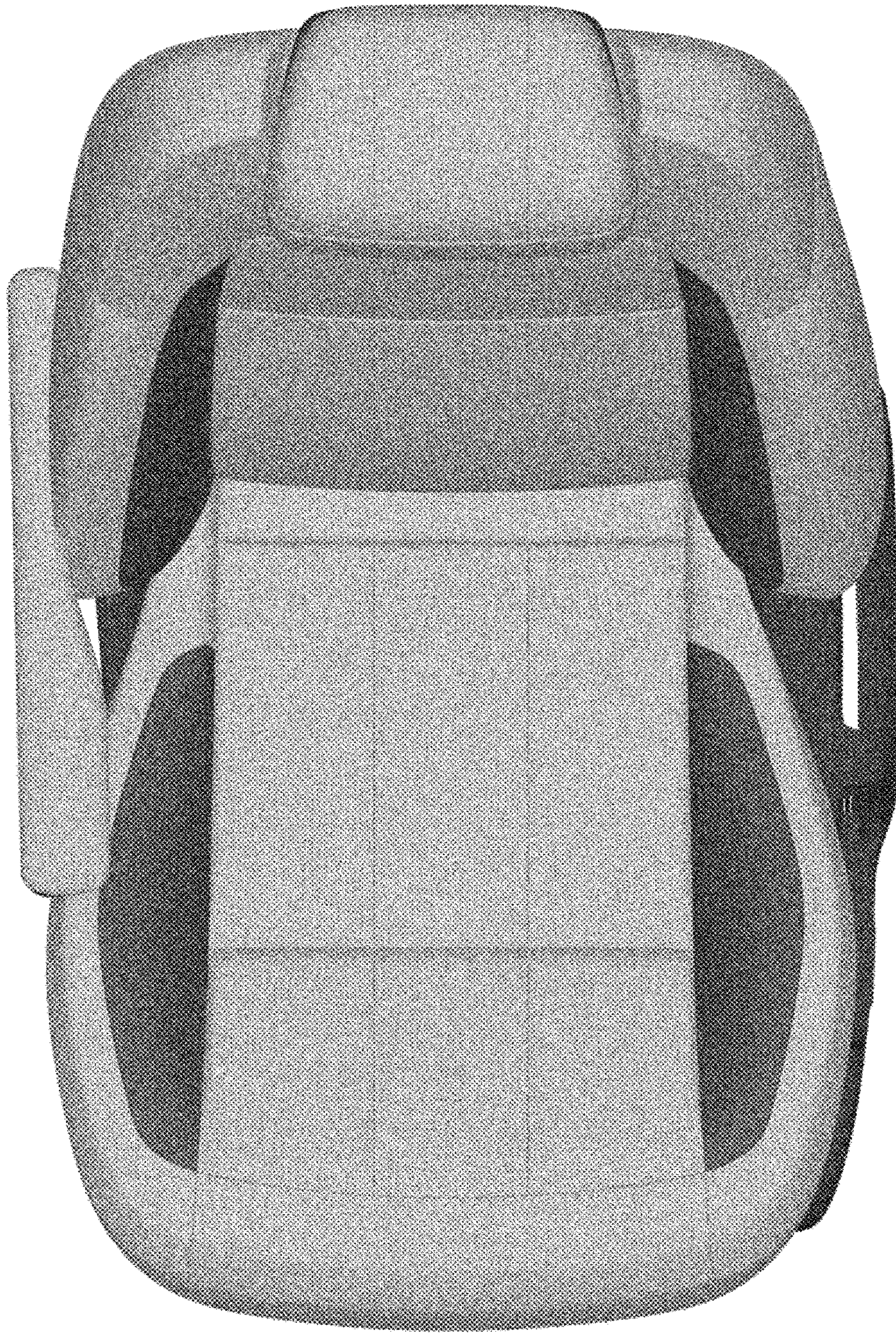


FIG. 18



FIG. 19



FIG. 20



FIG. 21



FIG. 22



FIG. 23




FIG. 24



FIG. 25



FIG. 26

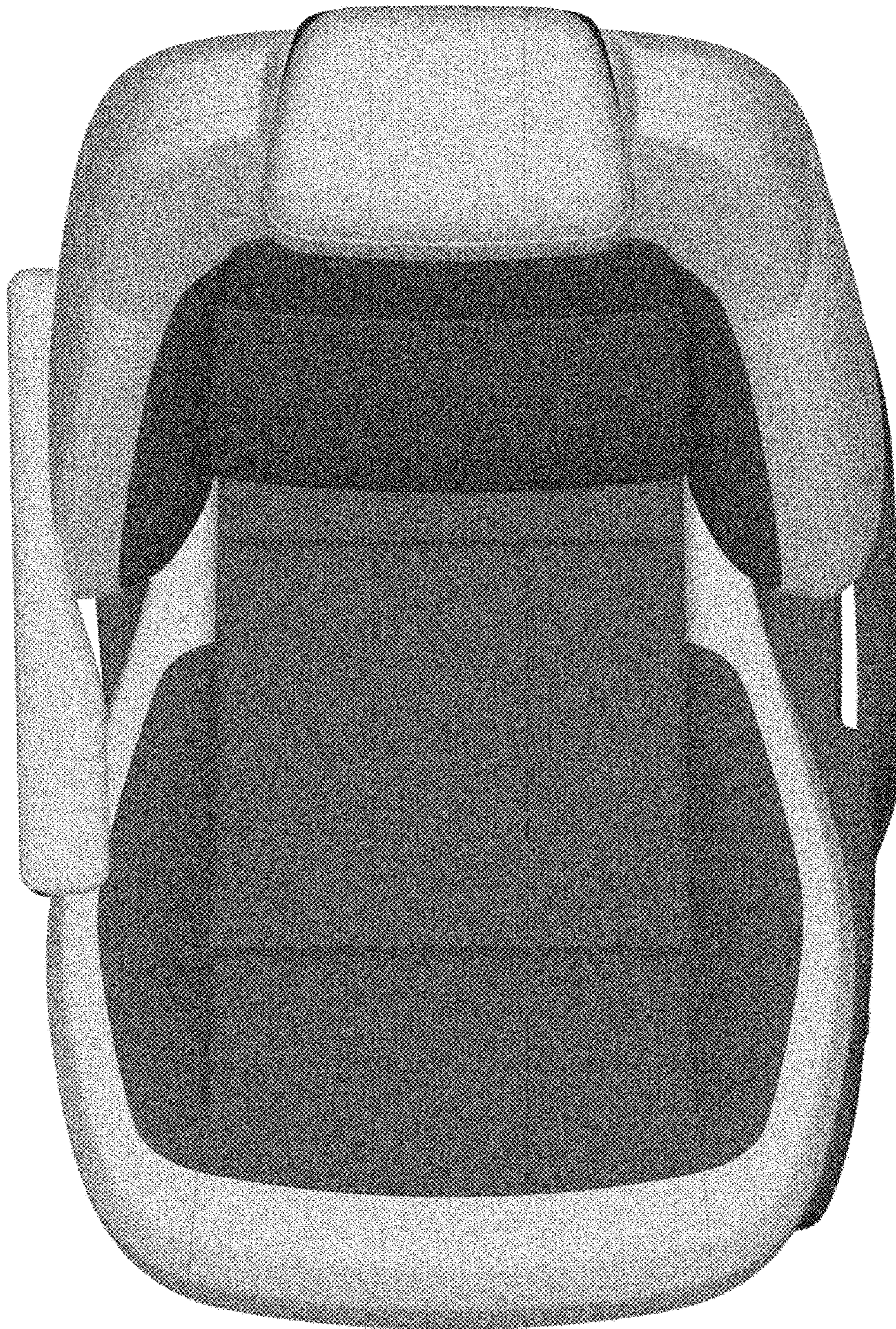


FIG. 27

UNITED STATES PATENT AND TRADEMARK OFFICE
CERTIFICATE OF CORRECTION

PATENT NO. : D839,013 S
APPLICATION NO. : 29/622595
DATED : January 29, 2019
INVENTOR(S) : Paul Ray

Page 1 of 1

It is certified that error appears in the above-identified patent and that said Letters Patent is hereby corrected as shown below:

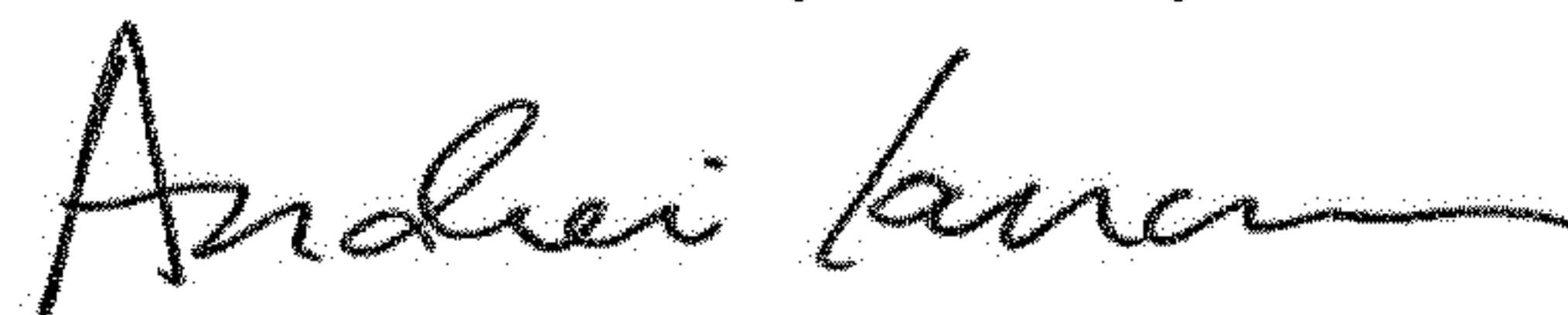
On the Title Page

Column 1, the heading "Foreign Application Priority Data" and the information are missing. It should read as follows:

--(30) Foreign Application Priority Data
April 21, 2017 (EM).....003866938.--.

Item (57), Column 2, under the heading "Description", Line 1, the words --of a-- should be inserted after the word "view".

Signed and Sealed this
Fourteenth Day of May, 2019



Andrei Iancu
Director of the United States Patent and Trademark Office