



US00D825285S

(12) **United States Design Patent**
Bergne

(10) **Patent No.:** **US D825,285 S**

(45) **Date of Patent:** **** Aug. 14, 2018**

(54) **FOOD STORAGE BOX**

(71) Applicant: **TEFAL**, Rumilly (FR)

(72) Inventor: **Sebastian Bergne**, London (GB)

(73) Assignee: **TEFAL**, Rumilly (FR)

(**) Term: **15 Years**

(21) Appl. No.: **29/543,251**

(22) Filed: **Oct. 22, 2015**

(51) **LOC (11) Cl.** **09-07**

(52) **U.S. Cl.**
USPC **D7/629**

(58) **Field of Classification Search**

USPC D7/629, 630, 601, 602, 538-542, 612,
D7/608, 300, 312, 316, 323, 353, 900,
D7/387, 368, 388, 397, 402, 403, 412,
D7/500, 550.1, 552.1, 552.2, 553.1,
D7/553.2, 553.3, 554.4, 555;
D9/424-433, 445, 500, 501, 503, 504,
D9/516, 549, 575, 415-419, 737, 761,
D9/760, 759, 756, 479, 478, 420, 421
CPC B65D 85/50; B65D 85/505; B65D 85/52;
B65D 43/02; B65D 1/26; B65D 43/0206;
B65D 43/0214; B65D 81/18; B65D
53/00; B65D 43/163; B65D 21/0219;
B65D 25/04; B65D 21/0233; B65D
25/18; A47J 47/01; A47J 42/14; A47J
42/34; A47J 42/50; A47J 47/02; A47J
47/08; A47J 47/10

See application file for complete search history.

(56) **References Cited**

U.S. PATENT DOCUMENTS

D220,448 S * 4/1971 Swett et al. D7/542
D229,916 S * 1/1974 Schneider D7/542
D232,065 S * 7/1974 Daenen D7/540
4,412,630 A * 11/1983 Daenen B65D 43/0218
220/792

D272,595 S * 2/1984 Chase D7/629
D277,632 S * 2/1985 Staufenberg D7/629
4,602,719 A * 7/1986 Borst B65D 43/162
220/260
6,142,332 A * 11/2000 Ferrara B65D 43/0218
220/212

(Continued)

Primary Examiner — Shannon W Morgan

(74) *Attorney, Agent, or Firm* — The Webb Law Firm

(57) **CLAIM**

The ornamental design for a food storage box, as shown and described.

DESCRIPTION

FIG. 1 is a perspective view of a food storage box showing my new design in accordance with a first embodiment of the present invention;

FIG. 2 is an exploded perspective view thereof;

FIG. 3 is a front view thereof with the cover in a reverse configuration;

FIG. 4 is a front view of the food storage box shown in FIG. 1;

FIG. 5 is a top view thereof;

FIG. 6 is a bottom view thereof;

FIG. 7 is a side view thereof;

FIG. 8 is a perspective view of a food storage box showing my new design in accordance with a second embodiment of the present invention;

FIG. 9 is an exploded perspective view thereof;

FIG. 10 is a front view thereof with the cover in a reverse configuration;

FIG. 11 is a front view of the food storage box shown in FIG. 8;

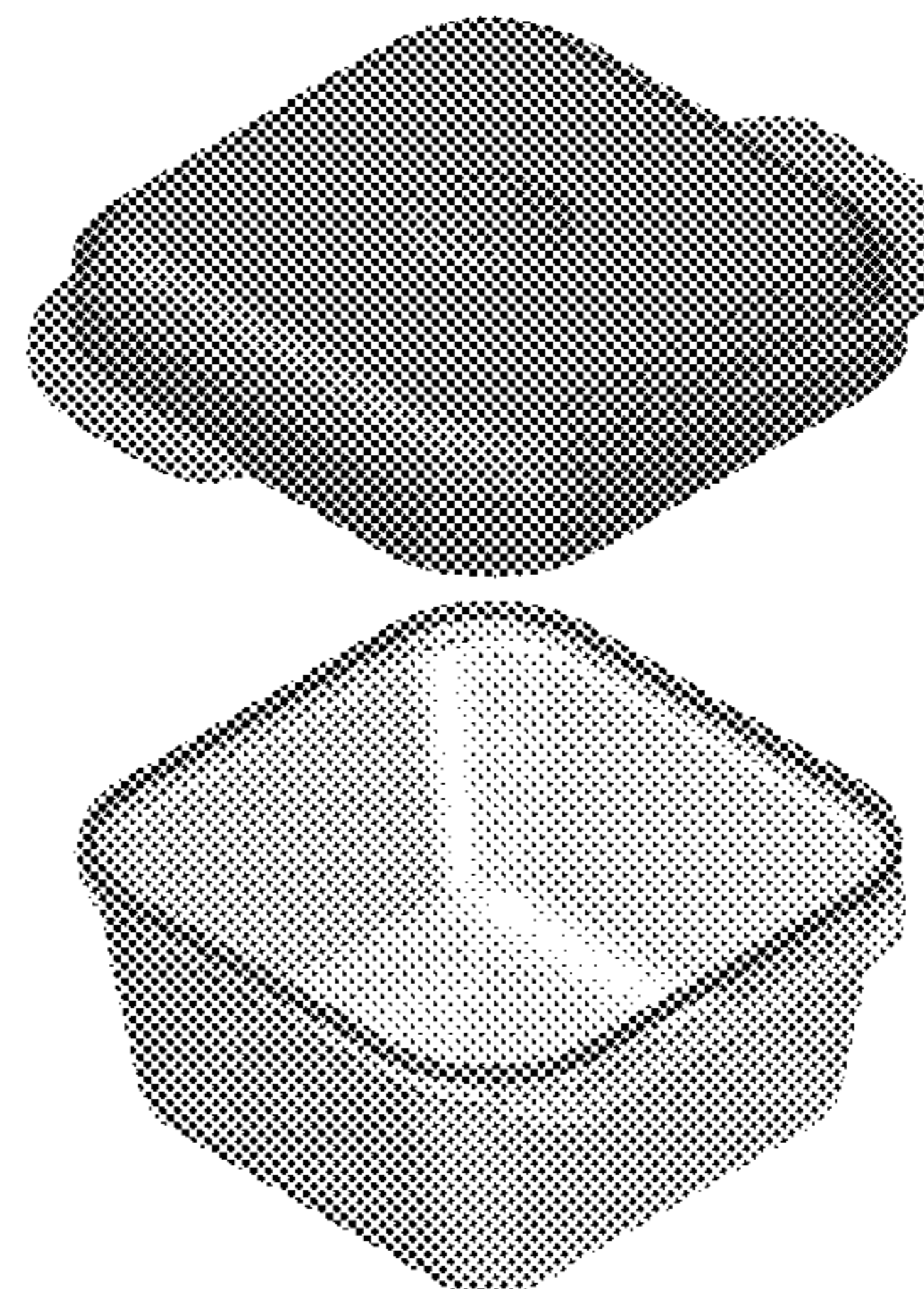
FIG. 12 is a top view thereof;

FIG. 13 is a bottom view thereof; and,

FIG. 14 is a side view thereof.

The rear views of the individual embodiments are not provided, as the rear view of each embodiment is a mirror image of the corresponding front view.

1 Claim, 14 Drawing Sheets



(56)

References Cited

U.S. PATENT DOCUMENTS

6,305,546	B1 *	10/2001	Saunders	B65D 1/36				
						206/459.1			
D473,138	S *	4/2003	Jowett	D9/425				
D473,139	S *	4/2003	Jowett	D9/425				
6,557,462	B1 *	5/2003	Wang	A47J 47/10				
						219/732			
D490,278	S *	5/2004	Welsh	D7/629				
D507,939	S *	8/2005	Mitchell, Jr.	D7/629				
D518,265	S *	3/2006	Prokop	D32/53.1				
D541,598	S *	5/2007	Kim	D7/629				
D542,100	S *	5/2007	Kim	D7/629				
D568,693	S *	5/2008	Furlong	D7/629				
D568,694	S *	5/2008	Furlong	D7/629				
D573,846	S *	7/2008	Moghavem	D7/629				
D610,878	S *	3/2010	Kim	D7/629				
D610,879	S *	3/2010	Kim	D7/629				
D646,127	S *	10/2011	Lindsay	D7/629				
D646,128	S *	10/2011	Cetti	D7/629				
D660,094	S *	5/2012	Kyung	D7/629				
D660,095	S *	5/2012	Kyung	D7/629				
D730,127	S *	5/2015	Maxwell	D7/629				
2003/0015450	A1 *	1/2003	Ferretti	B65D 43/0212				
						206/459.1			
2003/0116572	A1 *	6/2003	Klock	A47J 36/027				
						220/367.1			
2004/0011794	A1 *	1/2004	Heil	A23B 7/152				
						220/371			
2004/0079757	A1 *	4/2004	Cicccone	B65D 43/0256				
						220/836			
2004/0206766	A1 *	10/2004	Law	B65D 43/0212				
						220/784			
2004/0232026	A1 *	11/2004	Goeking	A47J 36/027				
						206/459.1			
2007/0241107	A1 *	10/2007	Matsumoto	B65D 39/12				
						220/238			
2008/0006629	A1 *	1/2008	Roth	B65D 21/0233				
						220/215			
2009/0120937	A1 *	5/2009	Vovan	B65D 43/0206				
						220/266			
2009/0200296	A1 *	8/2009	Iwasaki	B29C 45/33				
						219/735			
2012/0124942	A1 *	5/2012	Shani	A47J 47/10				
						53/408			
2015/0053240	A1 *	2/2015	Woodlock	A47J 47/02				
						134/22.1			
2015/0166222	A1 *	6/2015	Danesin	B65D 21/0217				
						426/119			
2015/0298871	A1 *	10/2015	Charron	B65D 77/2028				
						220/324			
2016/0000271	A1 *	1/2016	Park	B65D 81/2038				
						220/203.29			
2016/0045054	A1 *	2/2016	Su	A47J 47/14				
						99/403			
2016/0152387	A1 *	6/2016	Loaiza Alvarez	A47J 36/027				
						220/203.09			

* cited by examiner



FIG. 1




FIG. 2




FIG. 3




FIG. 4



FIG. 5



FIG. 6




FIG. 7



FIG. 8



FIG. 9




FIG. 10




FIG. 11



FIG. 12



FIG. 13




FIG. 14

UNITED STATES PATENT AND TRADEMARK OFFICE
CERTIFICATE OF CORRECTION

PATENT NO. : D825,285 S
APPLICATION NO. : 29/543251
DATED : August 14, 2018
INVENTOR(S) : Sebastian Bergne

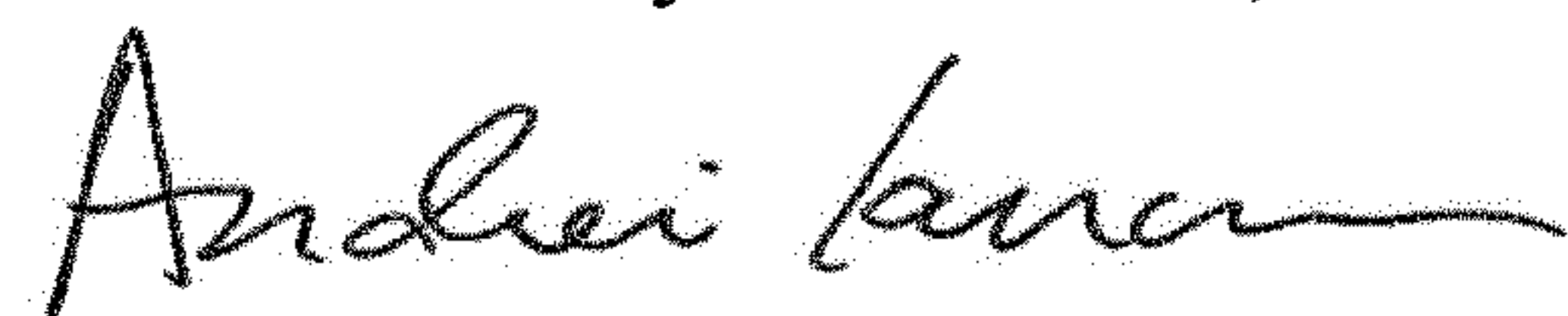
Page 1 of 1

It is certified that error appears in the above-identified patent and that said Letters Patent is hereby corrected as shown below:

On the Title Page

Column 1, Line 1, below "(22) Filed: October 22, 2015" insert -- Jul. 03, 2015 (EU) 002731364-0001
Jul. 03, 2015 (EU) 002731364-0002 Jul. 03, 2015 (EU) 002731364-0003 --

Signed and Sealed this
Thirtieth Day of October, 2018



Andrei Iancu
Director of the United States Patent and Trademark Office