



US00D815477S

(12) **United States Design Patent**
Molteni

(10) **Patent No.:** **US D815,477 S**
(45) **Date of Patent:** **** Apr. 17, 2018**

(54) **HEIGHT ADJUSTABLE TABLE LEG**

(71) Applicant: **UNIFOR S.p.A.**, Turate, Como (IT)

(72) Inventor: **Piero Molteni**, Turate (IT)

(73) Assignee: **UNIFOR S.p.A.** (IT)

(**) Term: **15 Years**

(21) Appl. No.: **29/588,502**

(22) Filed: **Dec. 21, 2016**

(30) **Foreign Application Priority Data**

Jun. 27, 2016 (EM) 003244029-0001

(51) **LOC (11) Cl.** **06-06**

(52) **U.S. Cl.**
USPC **D6/709**

(58) **Field of Classification Search**
USPC D6/337, 642, 663, 671, 677, 686, 687,
D6/690, 691, 691.1, 691.2, 691.3, 691.4,
D6/691.5, 693, 689, 691.9, 695, 695.2,
D6/709

CPC A47B 7/00; A47B 13/08; A47B 13/10;
A47B 21/00; A47B 2009/006; A47B
11/00; A47B 2200/002; A47B 2200/0051;
A47B 2200/0052; A47B 2200/0053;
A47B 2200/0054; A47B 2200/0055

See application file for complete search history.

(56) **References Cited**

U.S. PATENT DOCUMENTS

2,368,748 A * 2/1945 Doty A47B 9/04
108/147
2,852,883 A * 9/1958 Walsh A47B 91/04
126/304 R
3,150,853 A * 9/1964 Lisbin A47B 91/024
248/188.4
D289,478 S * 4/1987 Vogtherr D6/709

D343,312 S * 1/1994 Burdick D25/122
D371,703 S * 7/1996 Muller-Deisig D6/656.13
D379,127 S * 5/1997 Schacht D6/709
5,626,328 A * 5/1997 Schneider A47B 9/04
254/98
D391,789 S * 3/1998 Schacht D25/125
5,957,062 A * 9/1999 Cox A47B 3/0815
108/133
D418,699 S * 1/2000 Burns D6/709.21
D519,305 S * 4/2006 Pessa D6/709
D562,631 S * 2/2008 Finkelstein D7/403

(Continued)

Primary Examiner — Mary Ann Calabrese

Assistant Examiner — Sloan Rozin

(74) *Attorney, Agent, or Firm* — Saidman DesignLaw
Group, LLC


(57) **CLAIM**

The ornamental design for a height adjustable table leg, as shown and described.

DESCRIPTION

FIG. 1 is a perspective view of a height adjustable table leg showing my new design in an extended position;
FIG. 2 is a front view thereof;
FIG. 3 is a rear view thereof;
FIG. 4 is a right side view thereof;
FIG. 5 is a left side view thereof;
FIG. 6 is a top view thereof;
FIG. 7 is a bottom view thereof;
FIG. 8 is a perspective view thereof in a contracted position;
FIG. 9 is a front view thereof;
FIG. 10 is a rear view thereof;
FIG. 11 is a right side view thereof;
FIG. 12 is a left side view thereof;
FIG. 13 is a top view thereof; and,
FIG. 14 is a bottom view thereof.
The broken lines illustrate structure or features which form no part of the claimed design.

1 Claim, 14 Drawing Sheets



(56)

References Cited

U.S. PATENT DOCUMENTS

D644,046 S * 8/2011 Cronk D6/656.17
D719,386 S * 12/2014 Mueller D6/709
D723,848 S * 3/2015 Mueller D6/709
D760,523 S * 7/2016 Bonuccelli D25/122
D784,060 S * 4/2017 Davidsen D6/691
D794,367 S * 8/2017 Cheng D6/709.21
D795,619 S * 8/2017 Labrosse D6/709
D795,620 S * 8/2017 Labrosse D6/709
D802,405 S * 11/2017 Chang D8/374
9,814,306 B2 * 11/2017 Koder A47B 9/20
9,826,825 B1 * 11/2017 Jones A47B 9/02
2006/0130713 A1 * 6/2006 Jones A47B 9/00
108/106
2014/0020606 A1 * 1/2014 Benden A47B 13/00
108/50.14
2014/0103174 A1 * 4/2014 Koder A47B 9/04
248/188.5
2017/0325580 A1 * 11/2017 Bus F16B 7/1463

* cited by examiner

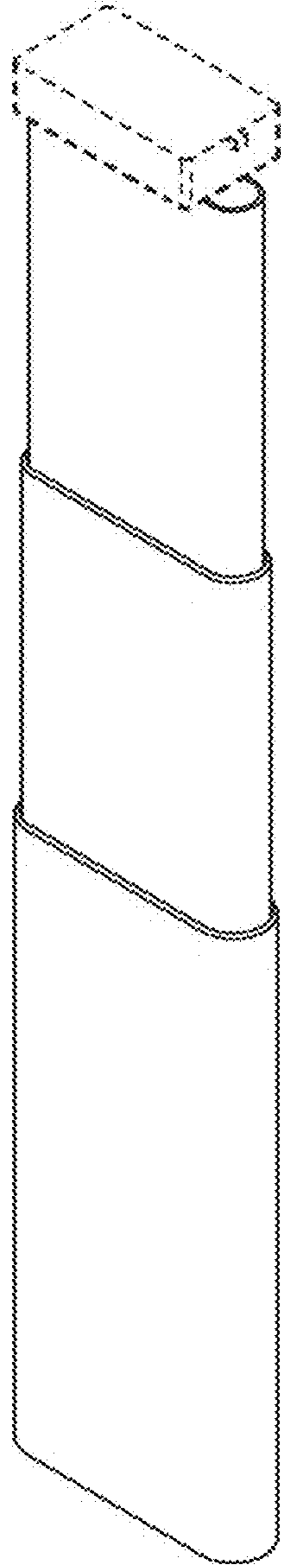


FIG. 1




FIG. 2




FIG. 3

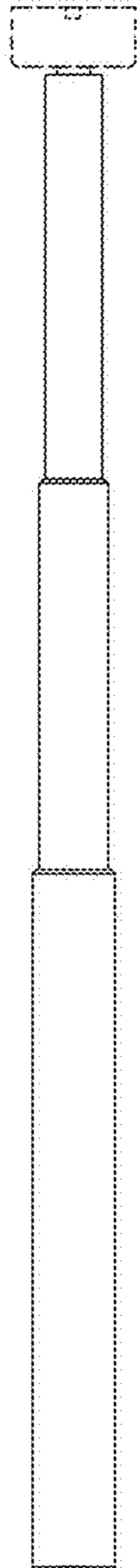


FIG. 4




FIG. 5



FIG. 6




FIG. 7




FIG. 8




FIG. 9



FIG. 10




FIG. 11




FIG. 12



FIG. 13




FIG. 14

UNITED STATES PATENT AND TRADEMARK OFFICE
CERTIFICATE OF CORRECTION

PATENT NO. : D815,477 S
APPLICATION NO. : 29/588502
DATED : April 17, 2018
INVENTOR(S) : Piero Molteni

Page 1 of 1

It is certified that error appears in the above-identified patent and that said Letters Patent is hereby corrected as shown below:

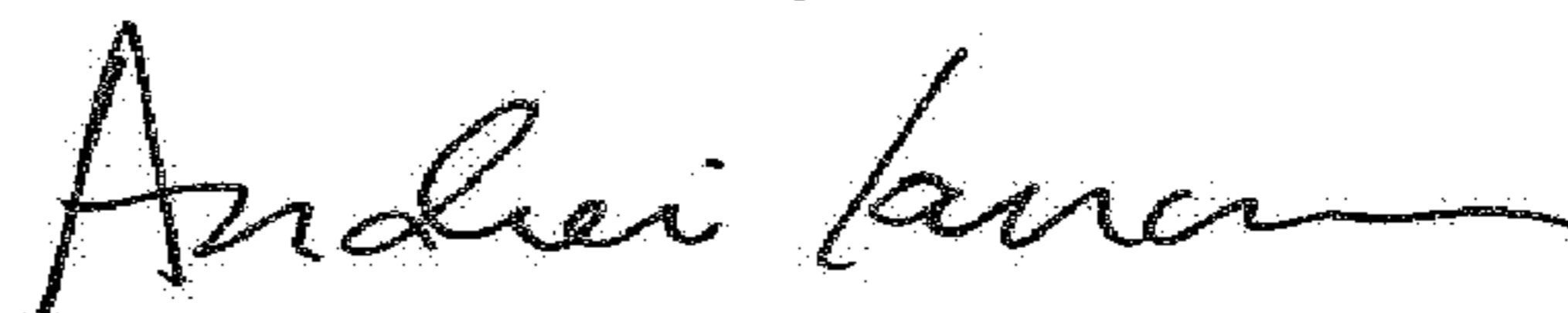
On the Title Page

Item (30) Foreign Application Priority Data should read:

Jun. 27, 2016 (EM)..... 003244029-0001

Jun. 27, 2016 (EM)..... 003244029-0002

Signed and Sealed this
Nineteenth Day of June, 2018



Andrei Iancu
Director of the United States Patent and Trademark Office