



US00D813133S

(12) **United States Design Patent**
Henstridge

(10) **Patent No.:** **US D813,133 S**
(45) **Date of Patent:** **** Mar. 20, 2018**

(54) **BACK DOOR CLADDING FOR A VEHICLE**

(71) Applicant: **Jaguar Land Rover Limited**, Whitley,
Coventry (GB)

(72) Inventor: **Sean Henstridge**, Coventry (GB)

(73) Assignee: **Jaguar Land Rover Limited**, Whitley,
Coventry (GB)

(**) Term: **15 Years**

(21) Appl. No.: **29/606,099**

(22) Filed: **Jun. 1, 2017**

Related U.S. Application Data

(62) Division of application No. 29/556,418, filed on Mar.
1, 2016, now Pat. No. Des. 791,032.

(51) **LOC (11) Cl.** **12-16**

(52) **U.S. Cl.**
USPC **D12/196**

(58) **Field of Classification Search**
USPC D12/196
CPC B60R 21/23138; B60R 13/0243; B60R
13/04; B62D 25/20
See application file for complete search history.

(56) **References Cited**

U.S. PATENT DOCUMENTS

D413,561 S * 9/1999 Kulla D12/167
D599,264 S * 9/2009 Akasawa D12/181

D709,419 S * 7/2014 Watkins D12/190
D748,549 S * 2/2016 Battams D12/190
D791,032 S * 7/2017 Henstridge D12/196
2007/0085361 A1 * 4/2007 Hauser B60R 13/04
296/1.08

* cited by examiner

Primary Examiner — Daniel D Bui

Assistant Examiner — Andrew Kerr

(74) *Attorney, Agent, or Firm* — Wood Herron & Evans
LLP

(57) **CLAIM**

The ornamental design for a back door cladding for a
vehicle, as shown and described.

DESCRIPTION

FIG. 1 is a front right perspective view of a back door
cladding for a vehicle showing my new invention.

FIG. 2 is a rear left perspective view thereof.

FIG. 3 is a front view thereof.

FIG. 4 is a rear view thereof.

FIG. 5 is a left side view thereof.


FIG. 6 is a right side view thereof.

FIG. 7 is a top view thereof; and,

FIG. 8 is a front side view of a back door cladding for a
vehicle thereof, in use condition.

The broken line surrounding the full-toned portion in FIG.
8 represents the boundary of the claimed design and the
de-emphasized or half-toned portion represents unclaimed
environment and forms no part of the claimed design.

1 Claim, 5 Drawing Sheets






FIG. 1




FIG. 2




FIG. 3




FIG. 4

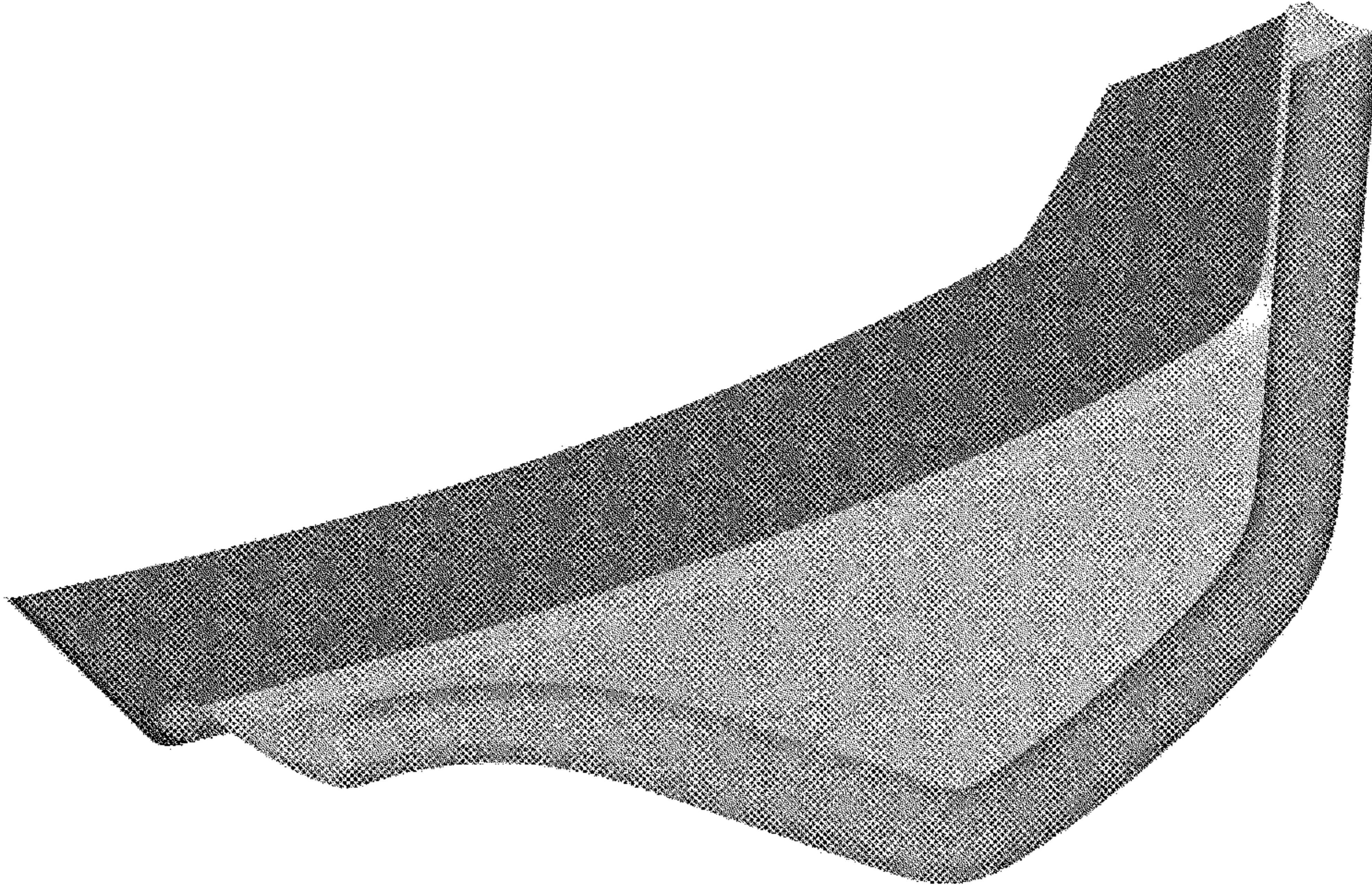


FIG. 6




FIG. 5




FIG. 7

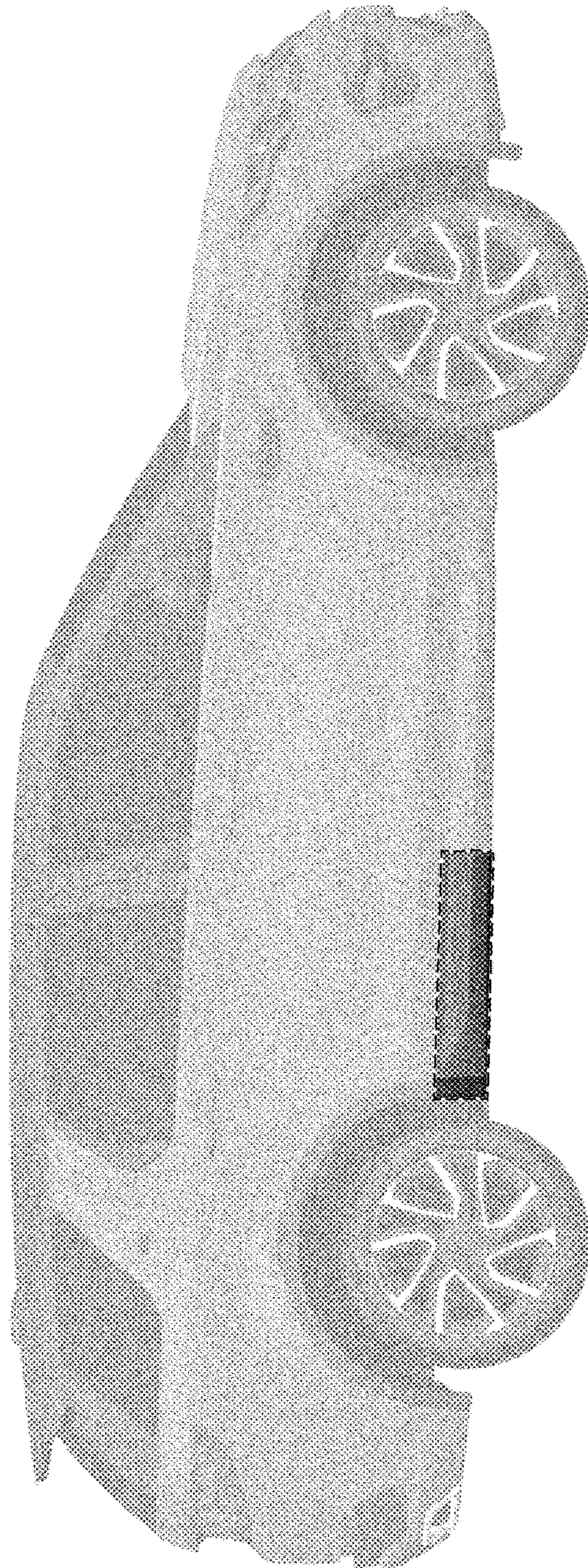


FIG. 8

UNITED STATES PATENT AND TRADEMARK OFFICE
CERTIFICATE OF CORRECTION

PATENT NO. : D813,133 S
APPLICATION NO. : 29/606099
DATED : March 20, 2018
INVENTOR(S) : Sean Henstridge

Page 1 of 1

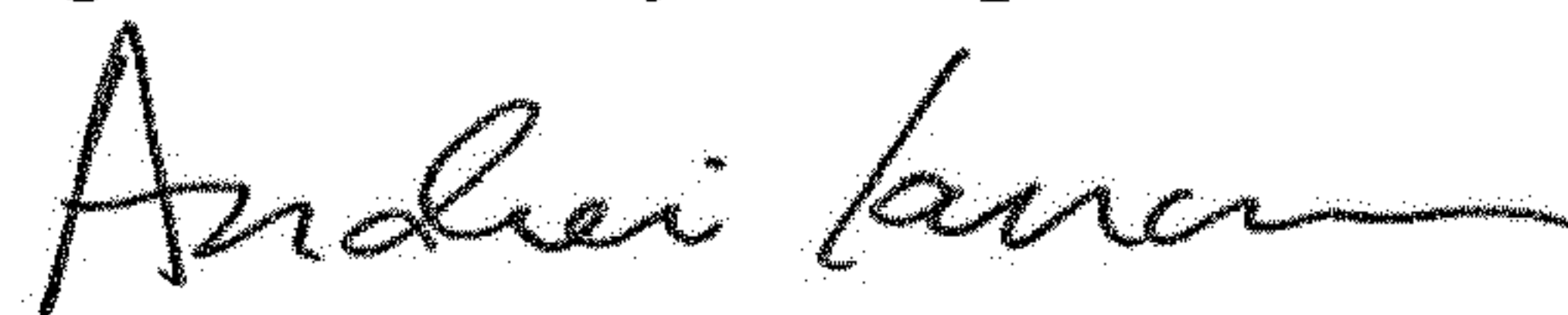
It is certified that error appears in the above-identified patent and that said Letters Patent is hereby corrected as shown below:

On the Title Page

Please add item (30) Foreign Application Priority Data as follows:

--(30) Foreign Application Priority Data
September 4, 2015 (EM).....002766758.--

Signed and Sealed this
Eighteenth Day of September, 2018



Andrei Iancu
Director of the United States Patent and Trademark Office