

US00D809165S

(12) **United States Design Patent** (10) **Patent No.:** **US D809,165 S**
Yokoi et al. (45) **Date of Patent:** **** Jan. 30, 2018**

(54) **FRONT COMBINATION LAMP FOR A MOTOR VEHICLE**

(71) Applicants: **Satoshi Yokoi**, Nagoya (JP); **Manabu Kojima**, Anjo (JP); **Taketoshi Aoki**, Nagoya (JP)

(72) Inventors: **Satoshi Yokoi**, Nagoya (JP); **Manabu Kojima**, Anjo (JP); **Taketoshi Aoki**, Nagoya (JP)

(73) Assignee: **Toyota Jidosha Kabushiki Kaisha**, Toyota-shi, Aichi-ken (JP)

(**) Term: **15 Years**

(21) Appl. No.: **29/565,407**

(22) Filed: **May 20, 2016**

(30) **Foreign Application Priority Data**

Nov. 27, 2015 (JP) 2015-026478

(51) **LOC (11) Cl.** **26-07**

(52) **U.S. Cl.**
USPC **D26/28**

(58) **Field of Classification Search**
USPC D26/28-36; 362/459-468, 475-478, 362/485-487
CPC F21S 48/00; F21S 48/10; F21S 48/115; F21S 48/225; F21S 48/1233; F21S 48/1266; F21S 48/1388; F21S 48/2268; F21V 21/04
See application file for complete search history.

(56) **References Cited**

U.S. PATENT DOCUMENTS

D562,477 S * 2/2008 Hsu D26/28
D569,018 S * 5/2008 Hsu D26/28
D570,015 S * 5/2008 Hsu D26/28
D593,691 S * 6/2009 Habib D26/28

D635,283 S * 3/2011 Kim D26/28
D657,895 S * 4/2012 Frenzel D26/28
D674,523 S * 1/2013 Kaffash D26/1
D716,480 S * 10/2014 Oda D26/28
D738,004 S * 9/2015 Lai D26/28
D738,018 S * 9/2015 Lin D26/28
D743,071 S * 11/2015 Kao D26/28
D755,421 S * 5/2016 Alemany D26/28

(Continued)

OTHER PUBLICATIONS

Netcarshow.com, URL: <http://www.netcarshow.com/lexus/2015-mx/>; Model: Lexus NX (2015); Mfg.: Toyota; available on at least Nov. 6, 2015.

(Continued)

Primary Examiner — Angela J Lee

(74) *Attorney, Agent, or Firm* — Finnegan, Henderson, Farabow, Garrett & Dunner, L.L.P.

(57) **CLAIM**


The ornamental design for a front combination lamp for a motor vehicle, as shown and described.

DESCRIPTION

FIG. 1 is a front perspective view of a front combination lamp for a motor vehicle, showing our new design; FIG. 2 is a front view thereof; FIG. 3 is a rear view thereof; FIG. 4 is a right side view thereof; FIG. 5 is a left side view thereof; FIG. 6 is a top view thereof; and, FIG. 7 is a bottom view thereof.

Our design includes the mirror image of the embodiment depicted. The de-emphasized and halftone portions shown in the photographs illustrate environmental structure for the front combination lamp for a motor vehicle that forms no part of the claimed design.

1 Claim, 7 Drawing Sheets



(56)

References Cited

U.S. PATENT DOCUMENTS

D761,978 S * 7/2016 Lai D26/28

OTHER PUBLICATIONS

Netcarshow.com, URL: <http://www.netcarshow.com/audi/2015-a6/>;
Model: Audi A6 (2015); Mfg.: Audi; available on at least Nov. 6,
2015.

* cited by examiner




FIG. 1

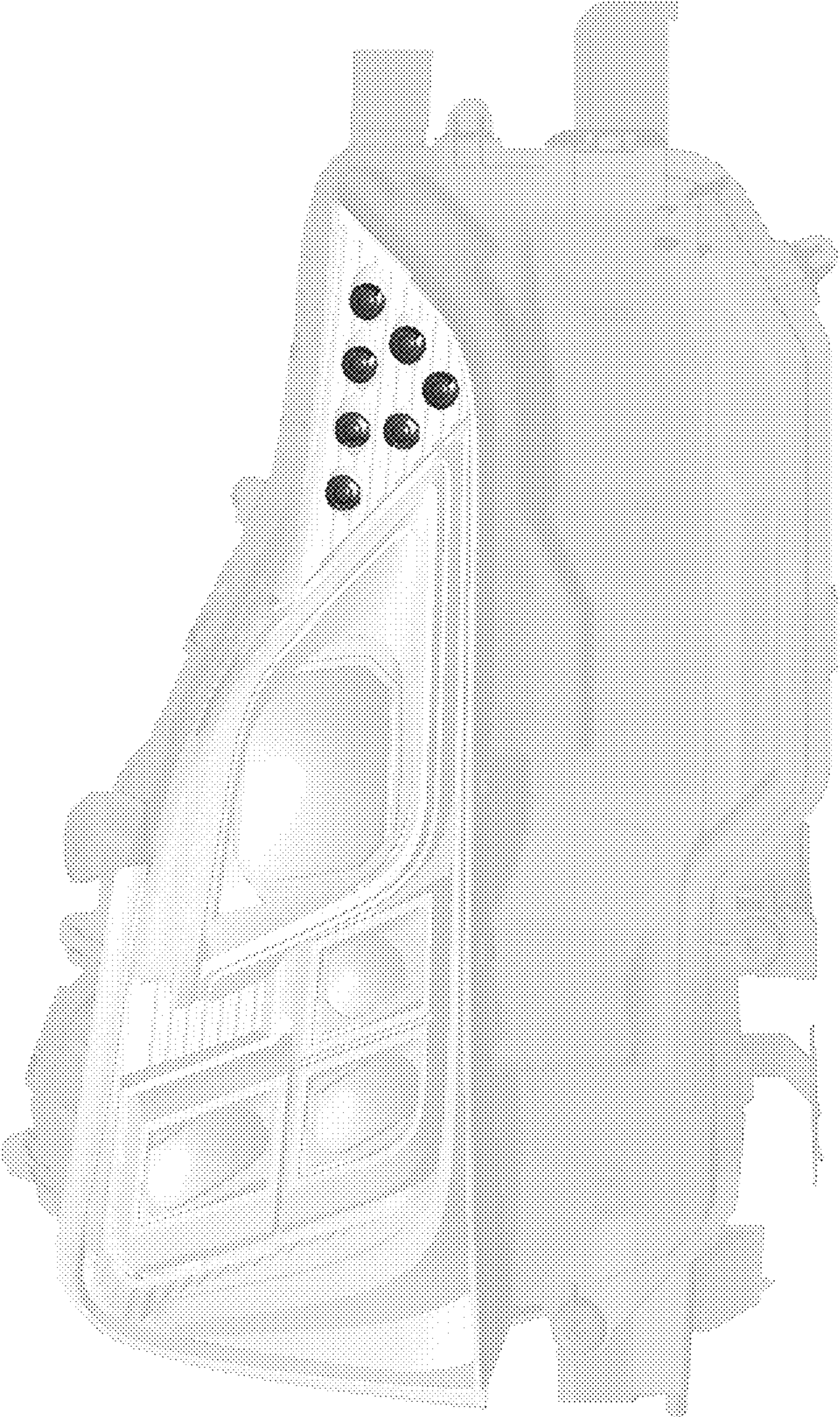


FIG. 2

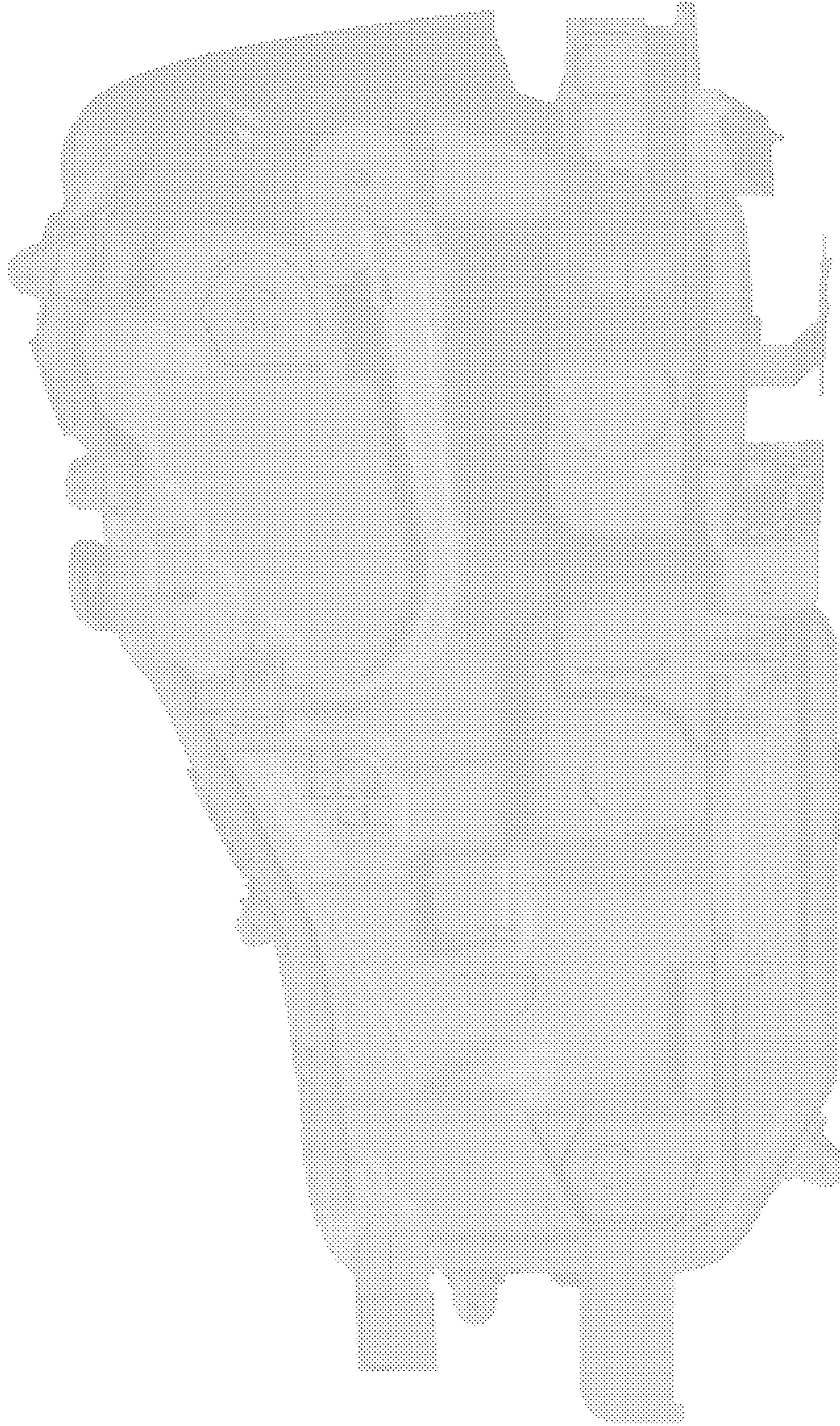


FIG. 3




FIG. 4




FIG. 5



FIG. 6

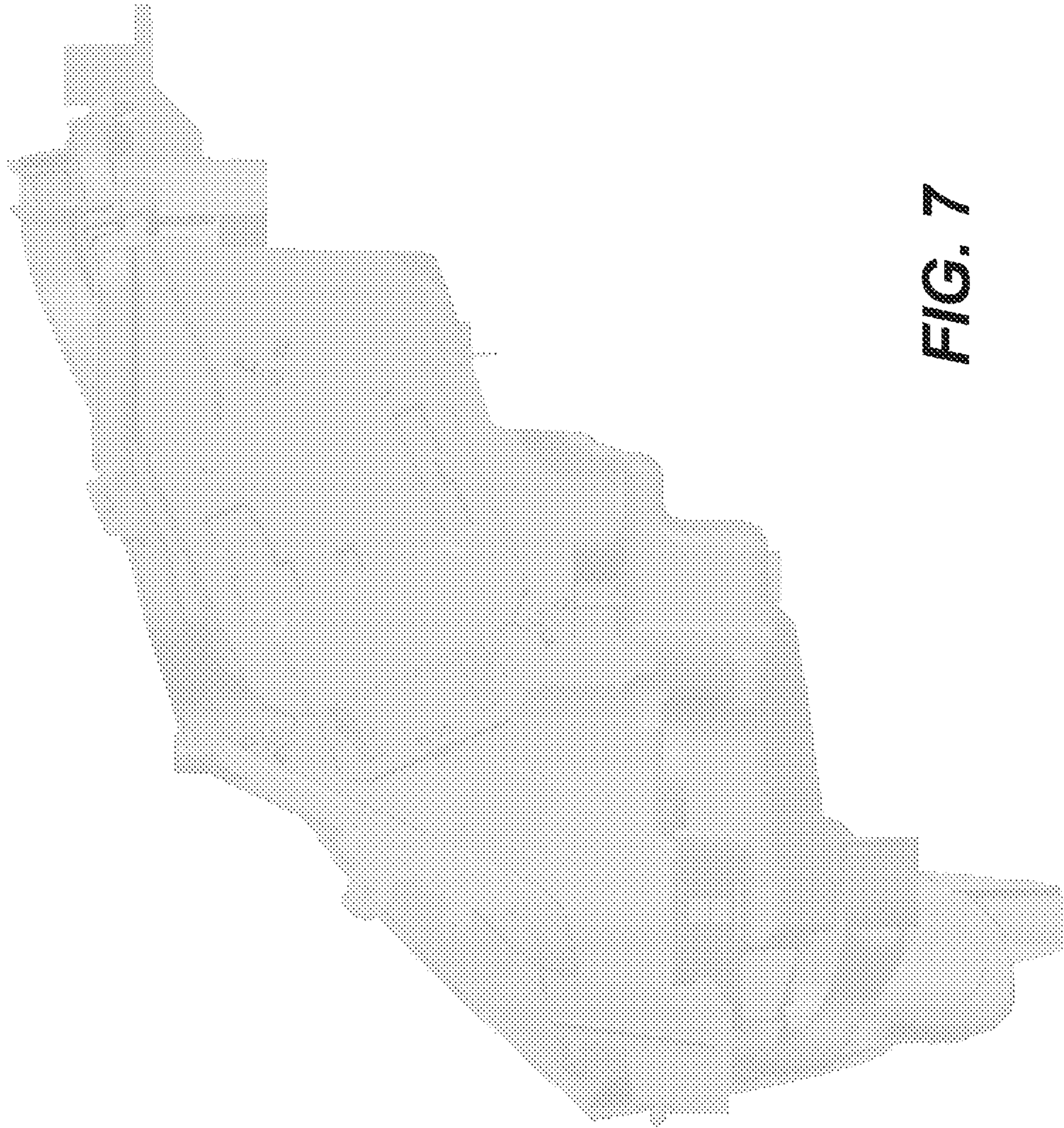


FIG. 7

UNITED STATES PATENT AND TRADEMARK OFFICE
CERTIFICATE OF CORRECTION

PATENT NO. : D809,165 S
APPLICATION NO. : 29/565407
DATED : January 30, 2018
INVENTOR(S) : Satoshi Yokoi et al.

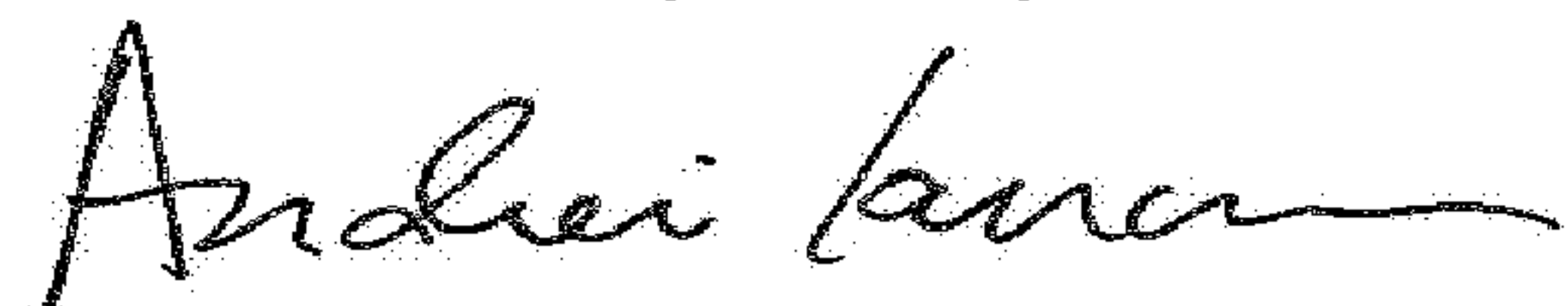
Page 1 of 4

It is certified that error appears in the above-identified patent and that said Letters Patent is hereby corrected as shown below:

In the Drawings

Please replace Figs. 1, 6, and 7 with new Figs. 1, 6, and 7 attached.

Signed and Sealed this
Third Day of July, 2018



Andrei Iancu
Director of the United States Patent and Trademark Office




FIG. 1

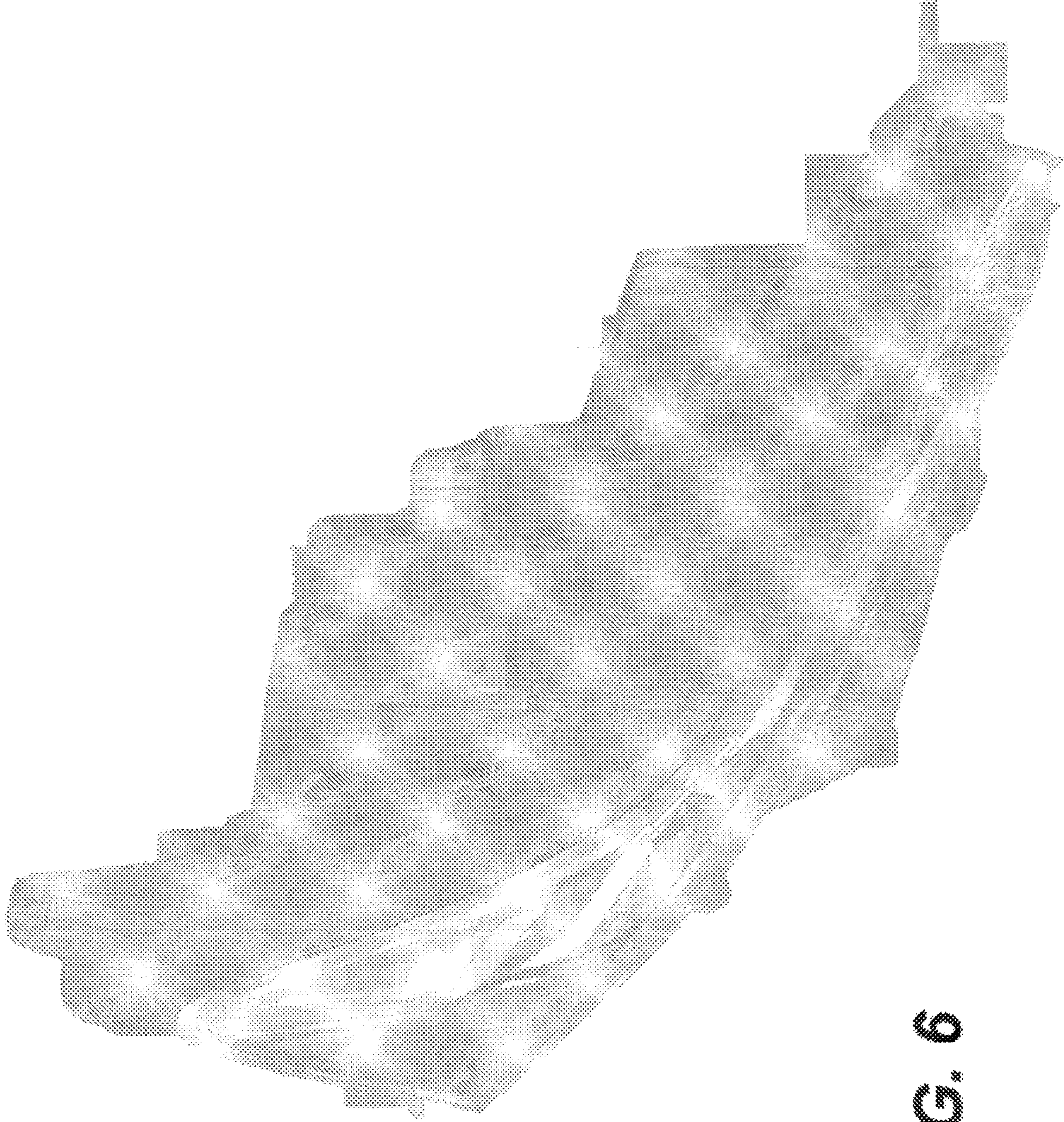


FIG. 6

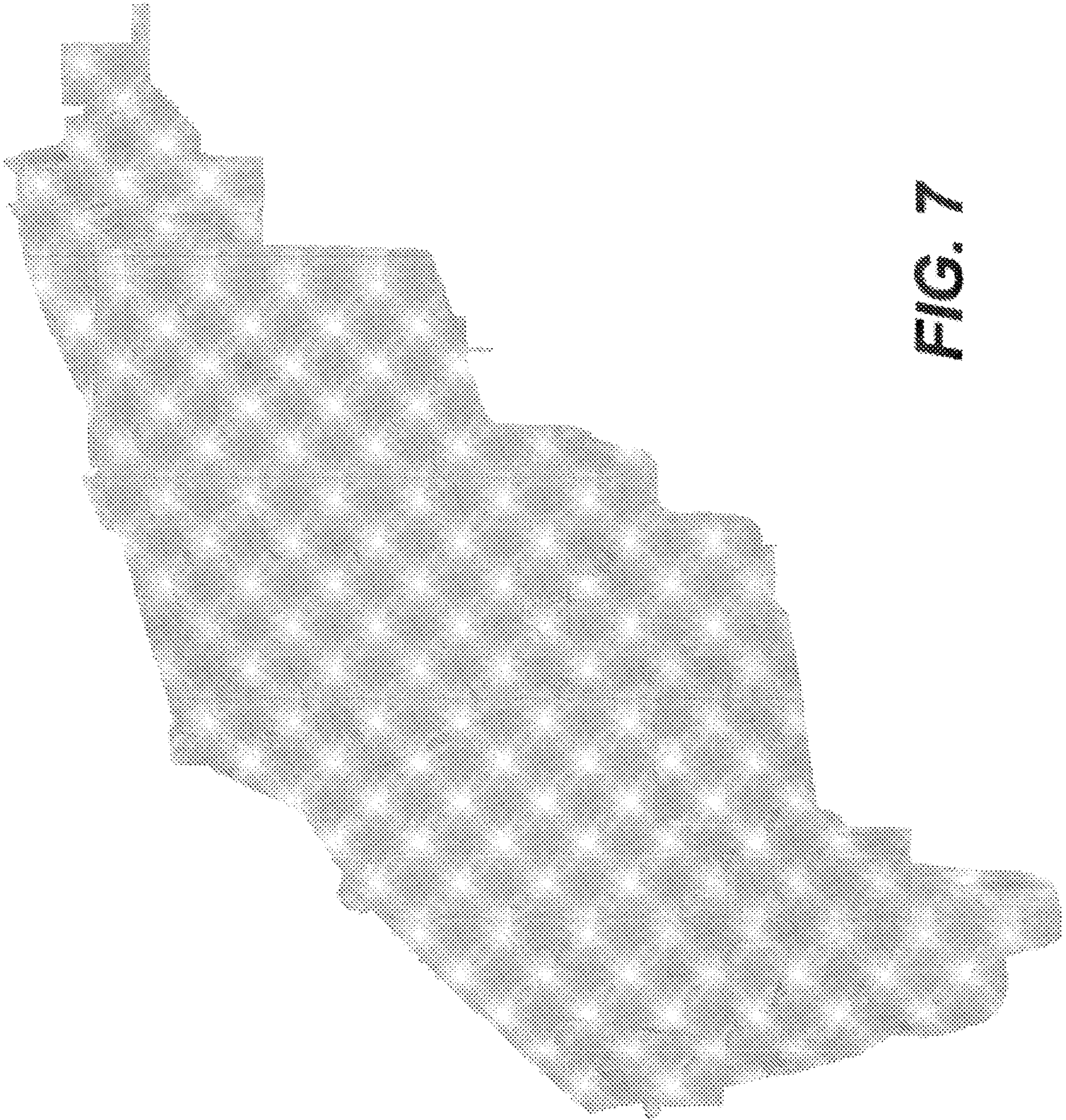


FIG. 7