



(12) **United States Design Patent** (10) **Patent No.:** **US D795,590 S**
Sedic (45) **Date of Patent:** **** Aug. 29, 2017**

(54) **TOOTHBRUSH WITH A CURVED HEAD**

(71) Applicant: **Filip Sedic**, Shanghai (CN)

(72) Inventor: **Filip Sedic**, Shanghai (CN)

(**) Term: **15 Years**

(21) Appl. No.: **29/580,017**

(22) Filed: **Oct. 5, 2016**

Related U.S. Application Data

(63) Continuation of application No. 29/477,432, filed on Dec. 20, 2013, now Pat. No. Des. 771,952.

(51) **LOC (10) Cl.** **04-02**

(52) **U.S. Cl.**
USPC **D4/101**

(58) **Field of Classification Search**
USPC D4/101, 108, 104, 105, 106, 110, 130,
D4/132, 134, 136, 137, 138, 139
CPC .. A46B 3/00; A46B 3/005; A46B 3/04; A46B
5/02; A46B 5/021; A46B 9/02; A46B
9/04; A46B 9/028; A46B 7/02; A46B
2200/1006; A46B 2200/108; A61C 17/22
See application file for complete search history.

(56) **References Cited**

U.S. PATENT DOCUMENTS

659,593 A	10/1900	Richards	
1,327,757 A	1/1920	Eggers	
D59,127 S	9/1921	Perrault	
2,225,331 A	12/1940	Campbell	
3,734,106 A	5/1973	Zimmerman	
D368,373 S *	4/1996	Shimatsu	D4/101
D402,116 S	12/1998	Magloff et al.	
5,956,796 A	9/1999	Lodato	
D419,774 S	2/2000	Langue	
D444,303 S	7/2001	Reille	

D458,027 S *	6/2002	Ferber	D4/101
D463,914 S *	10/2002	Ferber	D4/101
6,490,760 B1	12/2002	Lauer et al.	
D469,959 S *	2/2003	Beydoun	D4/104
D474,026 S *	5/2003	Wright	D4/101
D479,915 S *	9/2003	De Salvo	D4/101
D489,534 S *	5/2004	Hensel	D4/101
D503,852 S	4/2005	Hensel	

(Continued)

FOREIGN PATENT DOCUMENTS

CN	201070108	6/2008
CN	303459840	* 11/2015

(Continued)

Primary Examiner — Karen E Eldridge Powers

(74) *Attorney, Agent, or Firm* — Evan Feldstein

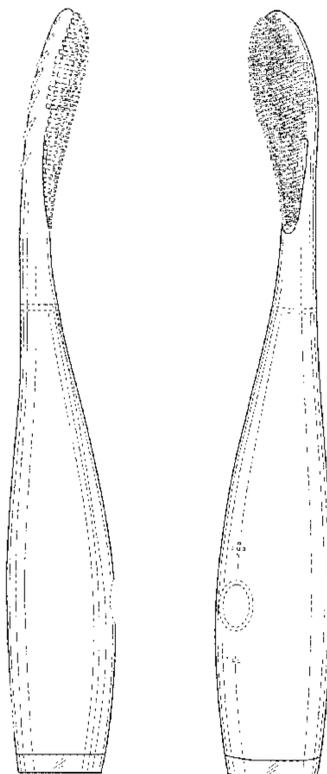
(57) **CLAIM**

I claim the ornamental design for a toothbrush with a curved head, as shown and described.

DESCRIPTION

FIG. 1 is a front view of a toothbrush with a curved head.
 FIG. 2 is a right side view of the toothbrush with a curved head.
 FIG. 3 is a rear view of the toothbrush with a curved head.
 FIG. 4 is a left side view of the toothbrush with a curved head.
 FIG. 5 is a perspective view of the toothbrush with a curved head.
 FIG. 6 is a bottom view of the toothbrush with a curved head; and,
 FIG. 7 is a top view of the toothbrush with a curved head.
 The portions of the toothbrush with a curved head shown with broken lines in the drawing figures are features of the article of manufacture that form no part of the claimed design.

1 Claim, 6 Drawing Sheets



(56)

References Cited

U.S. PATENT DOCUMENTS

D536,452 S 2/2007 Geiberger et al.
 D578,772 S 10/2008 Provost et al.
 D611,254 S 3/2010 Lee
 D617,563 S 6/2010 Wagner
 D639,068 S 6/2011 Cobabe et al.
 D669,687 S 10/2012 Heil et al.
 D676,662 S 2/2013 Jimenez et al.
 8,549,693 B2 10/2013 Gruber et al.
 D693,581 S 11/2013 Ballmaier et al.
 D710,109 S * 8/2014 Nanda D4/104
 D749,324 S * 2/2016 Cessot D4/101
 D766,583 S * 9/2016 Metter D4/101
 D771,952 S * 11/2016 Sedic D4/104
 D774,772 S * 12/2016 Sedic D4/101
 D774,773 S * 12/2016 Sedic D4/101
 D775,836 S * 1/2017 Sedic D4/101
 D776,438 S * 1/2017 Sedic D4/111
 D778,059 S * 2/2017 Sedic D4/101
 9,578,956 B2 * 2/2017 Sedic A46B 9/04
 2002/0004964 A1 * 1/2002 Luchino A46B 3/00
 15/167.1
 2003/0037391 A1 2/2003 Pfenniger et al.
 2005/0241091 A1 11/2005 Foster et al.

2006/0064833 A1 3/2006 Jacobs
 2007/0050931 A1 3/2007 Jimenez et al.
 2007/0251034 A1 11/2007 Meressa et al.
 2008/0196184 A1 8/2008 Mary
 2010/0024143 A1 2/2010 Dickie
 2011/0010874 A1 1/2011 Dickie
 2011/0151404 A1 6/2011 Dombrowski
 2013/0061412 A1 3/2013 Vashi
 2015/0283401 A1 * 10/2015 Cha A46B 15/0036
 433/29
 2017/0056145 A1 * 3/2017 Sedic A61C 17/221
 2017/0099940 A1 * 4/2017 Gottlieb A46B 9/026
 2017/0128179 A1 * 5/2017 Sedic A61C 17/3481

FOREIGN PATENT DOCUMENTS

CN 303472726 * 12/2015
 CN 303954599 * 12/2016
 EM 002438960-0001 * 6/2014
 EM 002438960-0002 * 6/2014
 EM 002709824-0001 * 7/2015
 EM 002726828-0001 * 7/2015
 FR 2909532 6/2008
 KR 10-2012-0026955 3/2012
 WO WO2005096882 10/2005

* cited by examiner

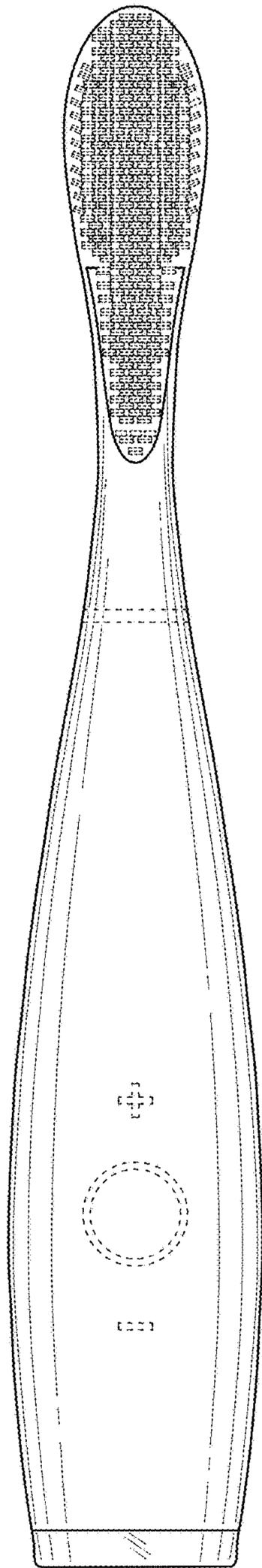


FIG. 1

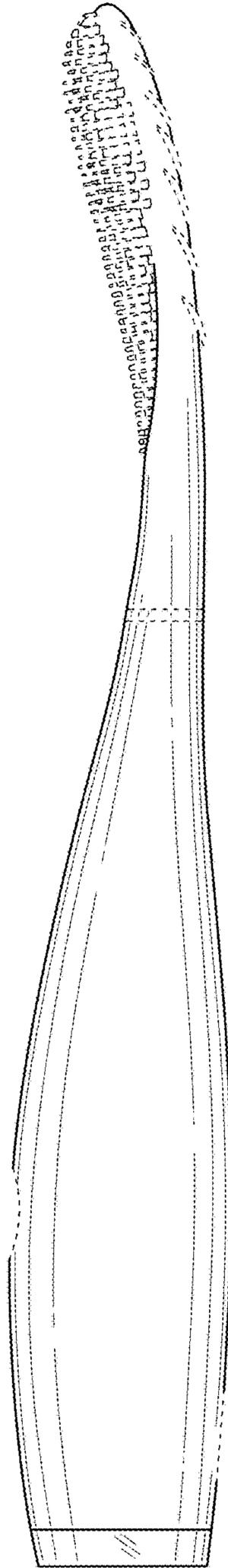


FIG. 2

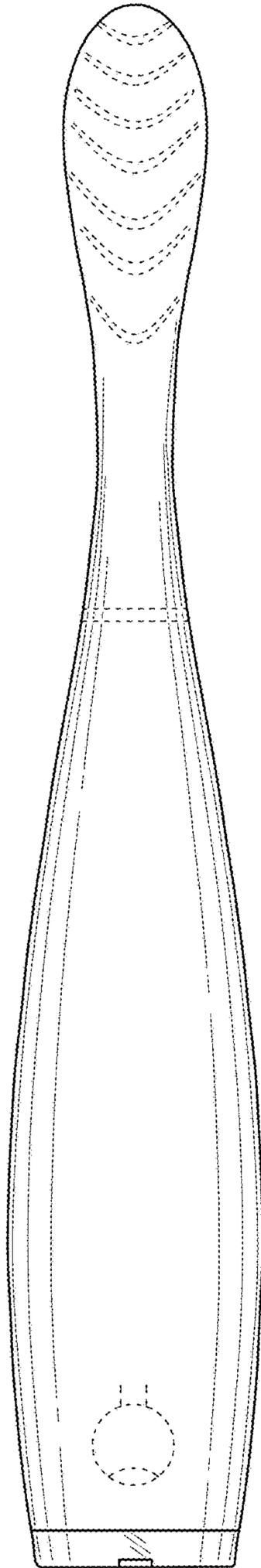


FIG. 3

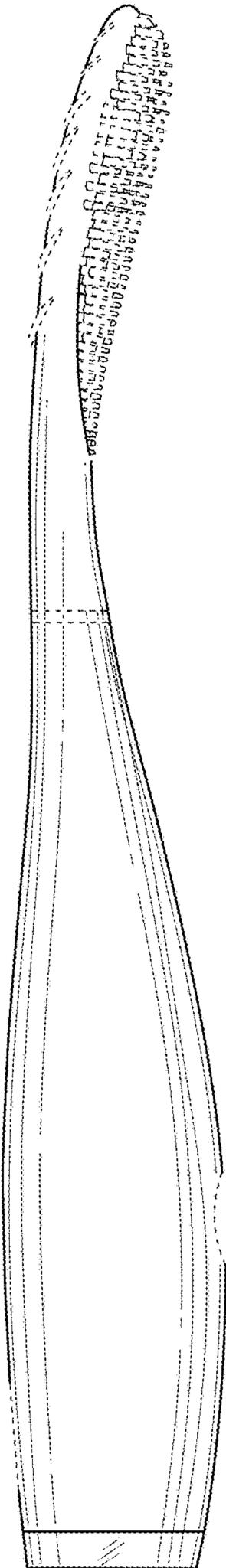


FIG. 4

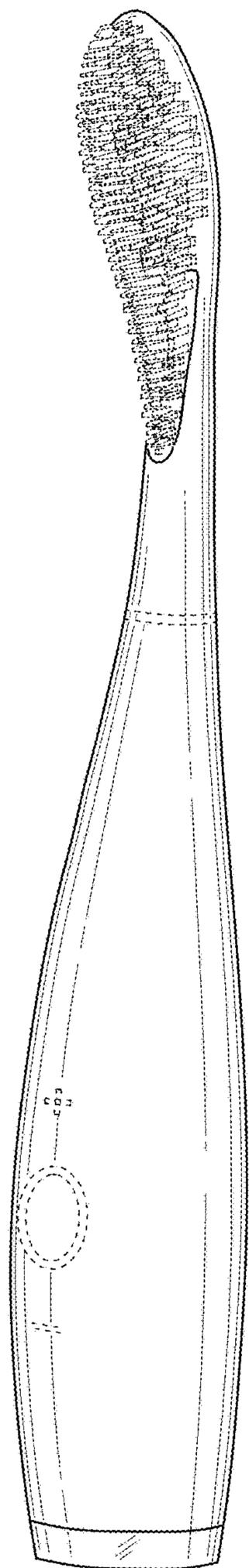


FIG. 5

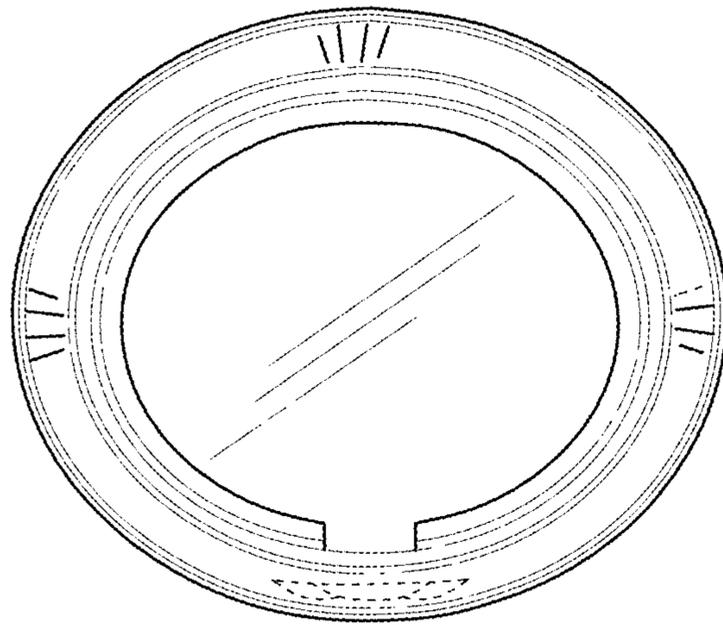


FIG. 6

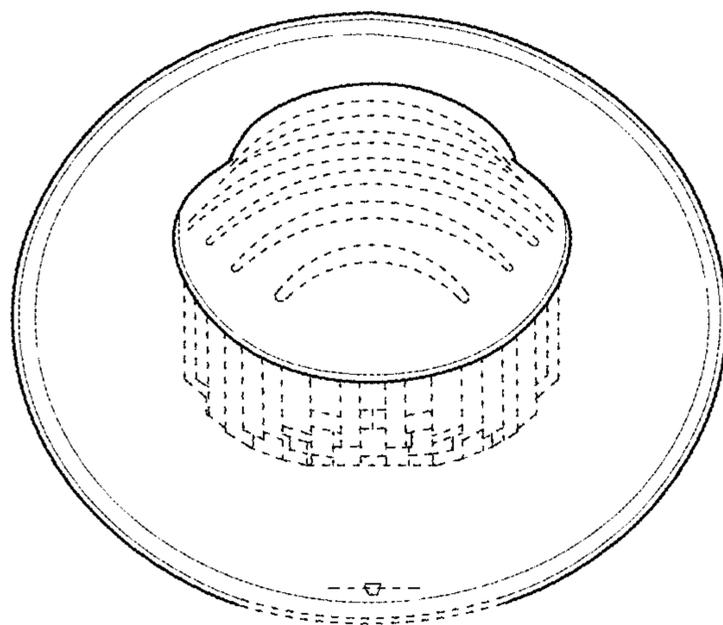


FIG. 7