



US00D793828S

(12) **United States Design Patent** (10) **Patent No.:** **US D793,828 S**
Askin et al. (45) **Date of Patent:** **** Aug. 8, 2017**

(54) **FLAT SIDED CHISEL SLUG**
(71) Applicant: **Department of the Navy**, Washington, DC (US)
(72) Inventors: **Donnis Askin**, King George, VA (US); **Mike Delsignore**, White Plains, MD (US); **Jean Nelson**, Indian Head, MD (US); **Catherine Eaton**, Welcome, MD (US); **Ed Taylor**, La Plata, MD (US); **Bhargav Shailesh Patel**, Ridgewood, NY (US)

(73) Assignee: **The United States of America as Represented by the Secretary of the Navy**, Washington, DC (US)

(**) Term: **15 Years**

(21) Appl. No.: **29/505,925**

(22) Filed: **Apr. 15, 2016**

(51) **LOC (10) Cl.** **08-05**

(52) **U.S. Cl.**
USPC **D8/47**

(58) **Field of Classification Search**
USPC D7/693, 394, 372, 376, 378, 381, 383, D7/384, 385; D8/20, 23, 25, 41, 47, 54, D8/55, 58, 61, 64, 66, 70, 86, 98, 99, D8/352, 366, 376, 387, 397; D15/19, 21, D15/29, 121, 131, 132, 133, 138, 139, D15/140
CPC B25D 3/00; B25D 17/02; B25D 2250/111; B25D 2211/003; B25D 16/00; E21B 10/52; E21B 10/16; E21B 10/567; C03B 23/047; C03B 23/0496

See application file for complete search history.

(56) **References Cited**

U.S. PATENT DOCUMENTS

D26,994 S * 4/1897 Farquhar D15/29
D31,789 S * 11/1899 Jackson D15/139

D32,067 S * 1/1900 Huber D15/29
D32,400 S * 3/1900 Conner D15/29
D32,483 S * 4/1900 Clark D15/29
D35,664 S * 2/1902 Drake D15/29
D47,240 S * 4/1915 Wilkes D15/29
D50,278 S * 2/1917 Mendenhall 30/356
1,336,631 A * 4/1920 Kissinger B25D 3/00
403/203
1,680,644 A * 8/1928 Shaff B25D 17/082
279/19.1
D137,458 S * 3/1944 Bedell D8/47
2,593,949 A * 4/1952 Williams B01F 13/002
15/236.06

(Continued)

OTHER PUBLICATIONS

<https://www.amazon.com/Narex-Professional-Carving-straight-869950/dp/B00FZQY5CI>—Available since May 15, 2015.*

(Continued)

Primary Examiner — Manpreet Matharu

Assistant Examiner — Mojtaba Tehrani

(74) *Attorney, Agent, or Firm* — Fredric Zimmerman

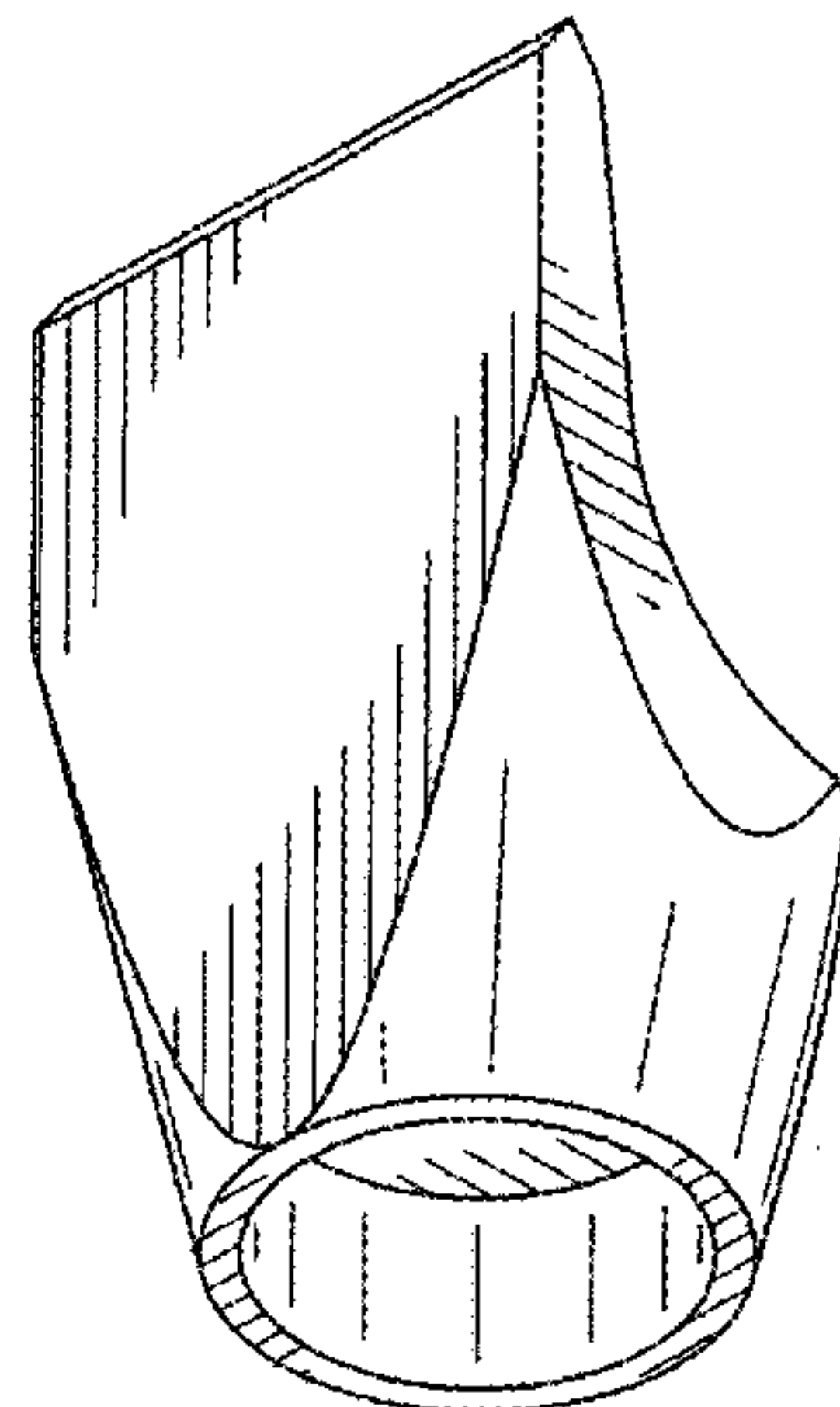
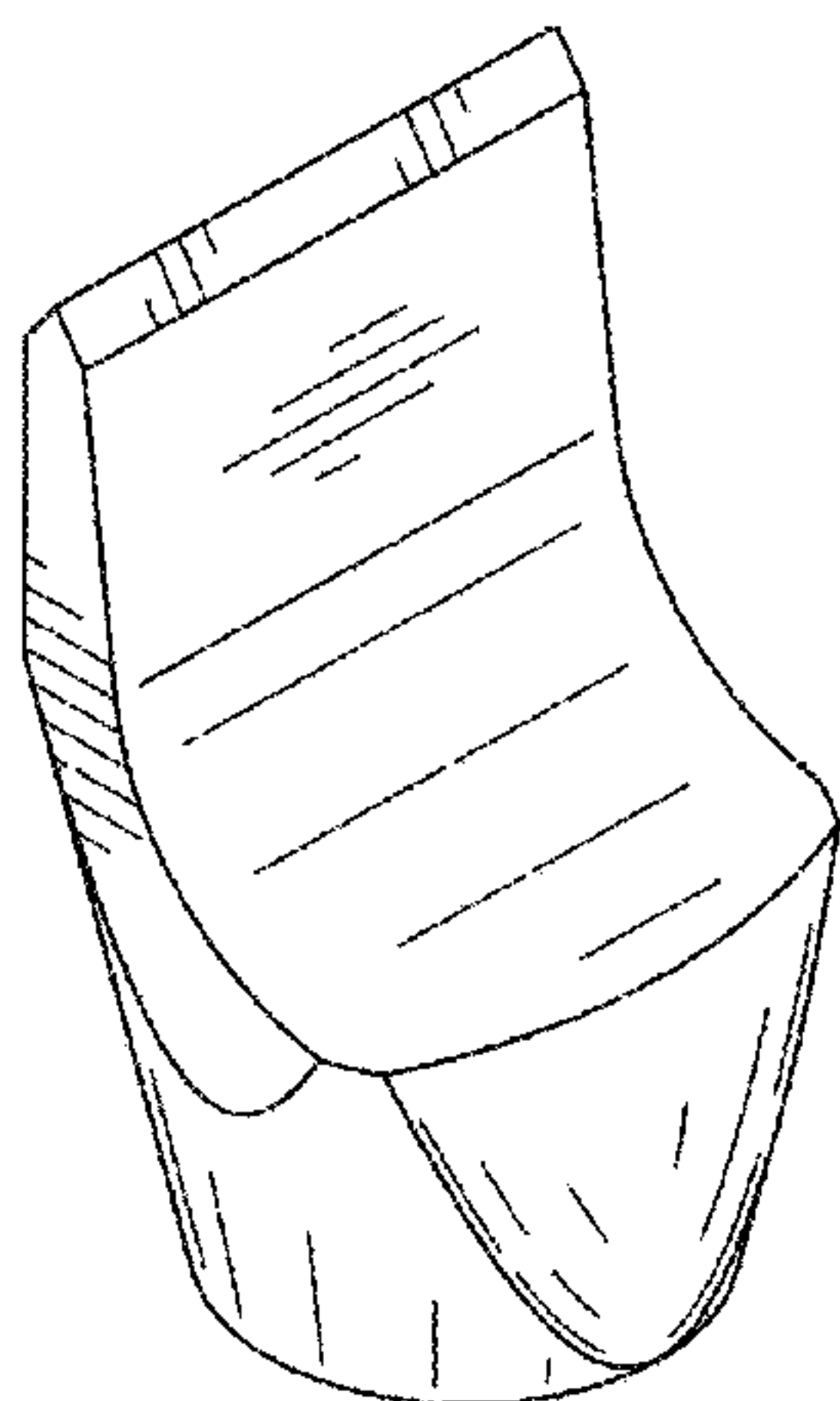
(57) **CLAIM**

The ornamental design for a flat sided chisel slug, as shown and described.

DESCRIPTION

FIG. 1 is a front perspective view of a flat sided chisel slug, showing our new design;
FIG. 2 is a back perspective view thereof;
FIG. 3 is a front view thereof;
FIG. 4 is a back view thereof;
FIG. 5 is a left side view thereof;
FIG. 6 is a right side view thereof;
FIG. 7 is a top view thereof; and,
FIG. 8 is a bottom view thereof.

1 Claim, 3 Drawing Sheets



(56)

References Cited

U.S. PATENT DOCUMENTS

2,634,775 A * 4/1953 Unsinger B25D 3/00
279/42
2,702,488 A * 2/1955 January B25D 3/00
125/36
D183,427 S * 8/1958 Lindell 37/452
D228,732 S * 10/1973 Danielson D8/70
D237,097 S * 10/1975 Holland D15/29
3,920,350 A * 11/1975 Southall B27G 15/00
408/211
4,108,260 A 8/1978 Bozarth
D253,511 S * 11/1979 Bogosian D7/693
D256,317 S * 8/1980 Marquart, Sr. D7/693
4,363,364 A * 12/1982 Wetmore A01B 15/04
172/732
4,520,742 A * 6/1985 Anderson A01C 5/062
111/155
D279,480 S * 7/1985 Kowalski D19/110
D279,568 S * 7/1985 Nja D15/29
D279,786 S * 7/1985 Nja D15/29
4,719,660 A * 1/1988 Hopkins B60S 3/045
15/105
4,867,255 A 9/1989 Baker et al.
4,869,328 A * 9/1989 Carroll A01B 15/06
172/719
5,135,528 A 8/1992 Winston
D341,301 S * 11/1993 Noelck D8/14.1
D346,103 S * 4/1994 Warner D8/47
5,590,639 A 1/1997 Kempin
D386,655 S * 11/1997 Spierer D8/20
D394,597 S * 5/1998 Shepherd D8/99
5,782,019 A * 7/1998 Launder E02F 9/2858
37/446
D405,672 S * 2/1999 Wirths D8/86

D412,653 S * 8/1999 Dorer D8/86
D438,774 S * 3/2001 Huang D8/86
D447,757 S * 9/2001 Rautio D15/139
D456,235 S * 4/2002 Song D8/86
D463,460 S * 9/2002 Siebeck D15/29
D485,034 S * 1/2004 Anderson D32/49
D498,891 S * 11/2004 Sickler D32/46
D525,840 S * 8/2006 Bruce D8/47
D637,629 S * 5/2011 Clark D15/21
D645,718 S * 9/2011 Crystal D8/98
D653,096 S * 1/2012 Lucio D8/86
D653,517 S * 2/2012 Lucio D8/86
D653,518 S * 2/2012 Lucio D8/86
D653,519 S * 2/2012 Lucio D8/86
D659,501 S * 5/2012 Wood D8/86
D661,963 S * 6/2012 Huang D8/86
8,511,403 B2 8/2013 Allouche et al.
D688,926 S * 9/2013 Ortiz D8/14
D706,322 S * 6/2014 Monttinen D15/139
D710,166 S * 8/2014 Cook D8/47
D715,613 S * 10/2014 Pugh D8/47
D720,588 S * 1/2015 Pugh D8/47
D755,587 S * 5/2016 Melia A47J 43/14
D7/693
D757,505 S * 5/2016 Wegwerth D7/693
2006/0196056 A1 * 9/2006 Davis B25D 3/00
30/167

OTHER PUBLICATIONS

<https://www.amazon.com/KINGSO-Sculpture-Carving-Chisel-Craft/dp/B017X1YMPC/>—Available since Nov. 13, 2015.*
<http://collections.infocollections.org/ukedu/uk/d/Jgtz071ce/2.htm>—Retrieved Jun. 1, 2017.*

* cited by examiner

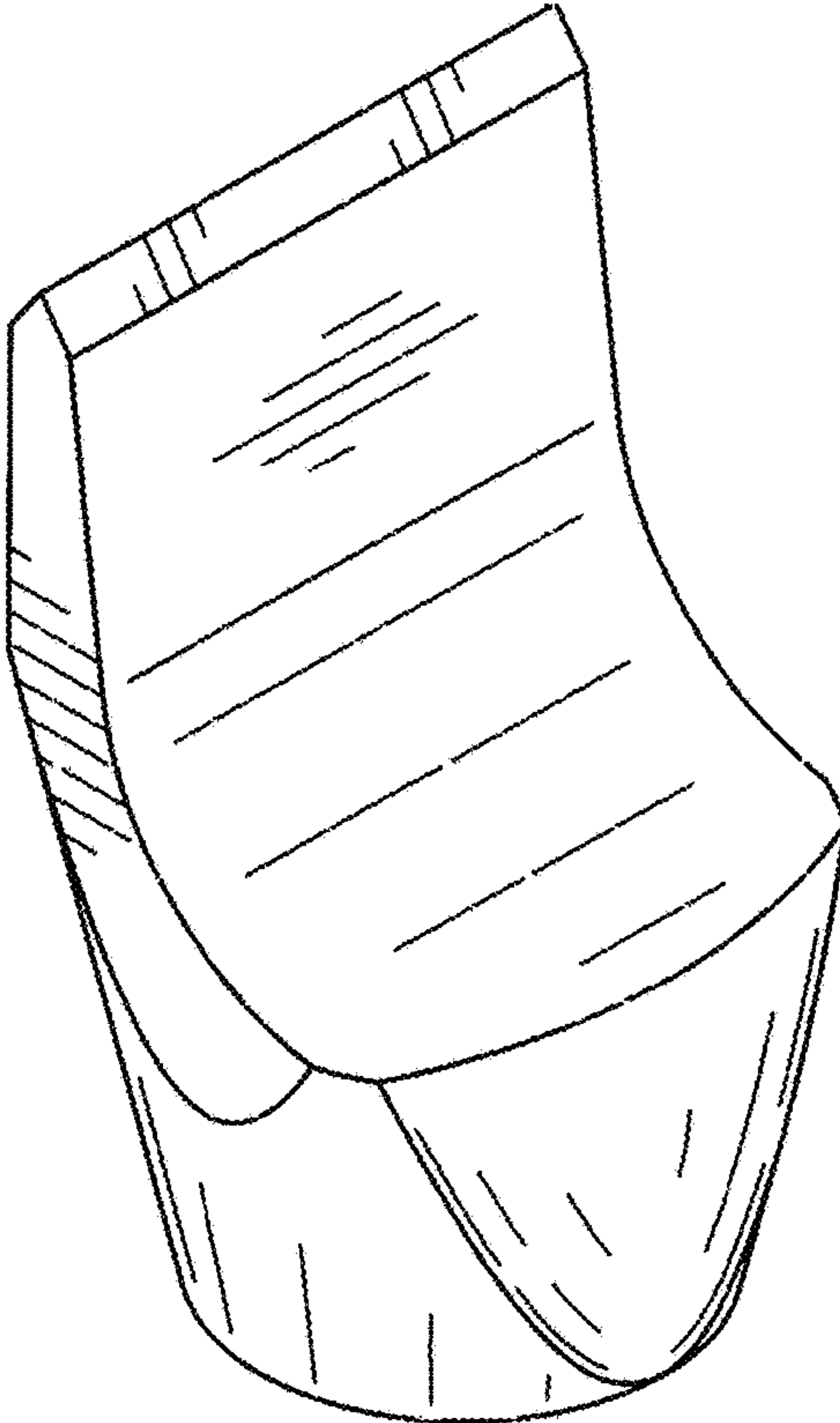


FIG. 1

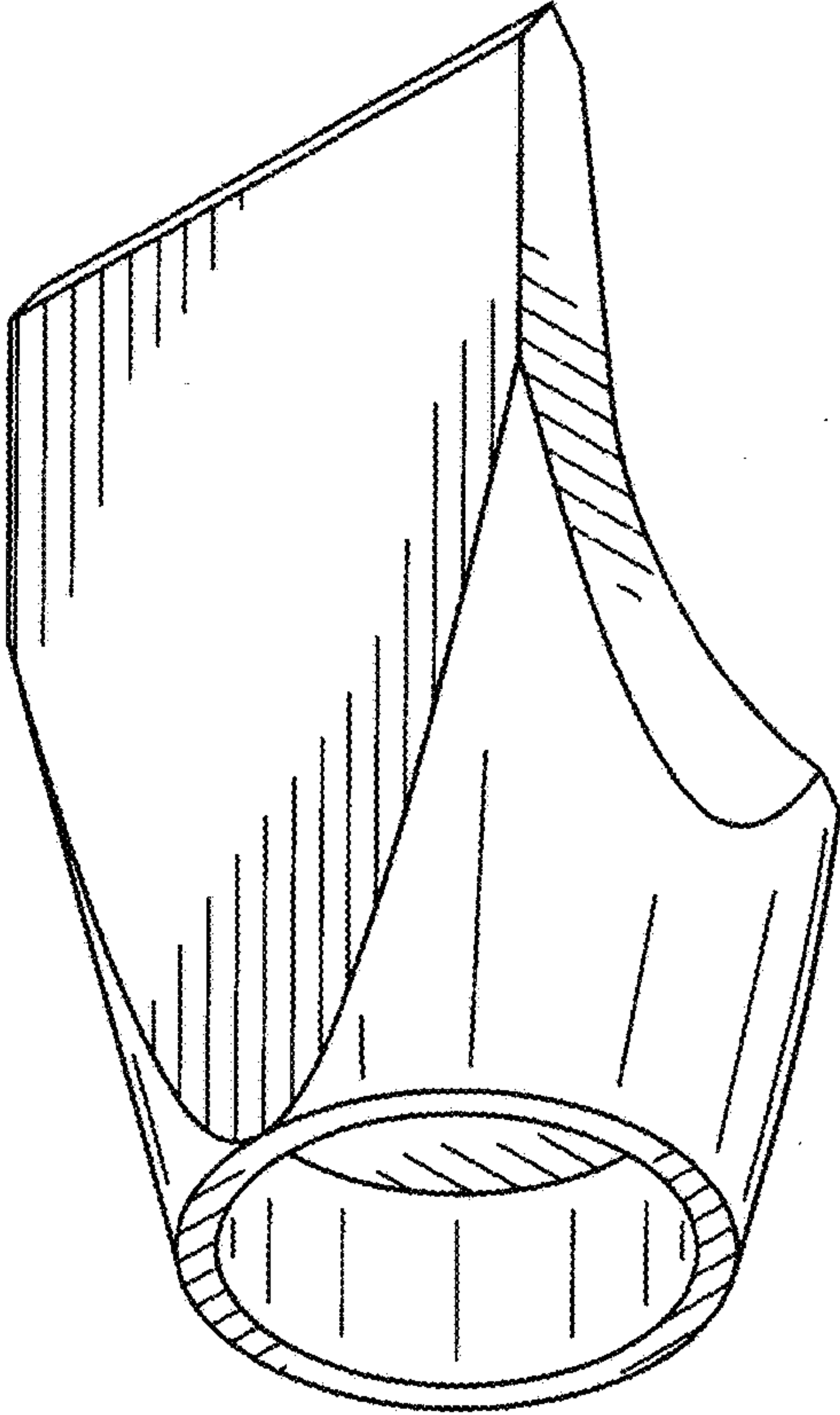


FIG. 2

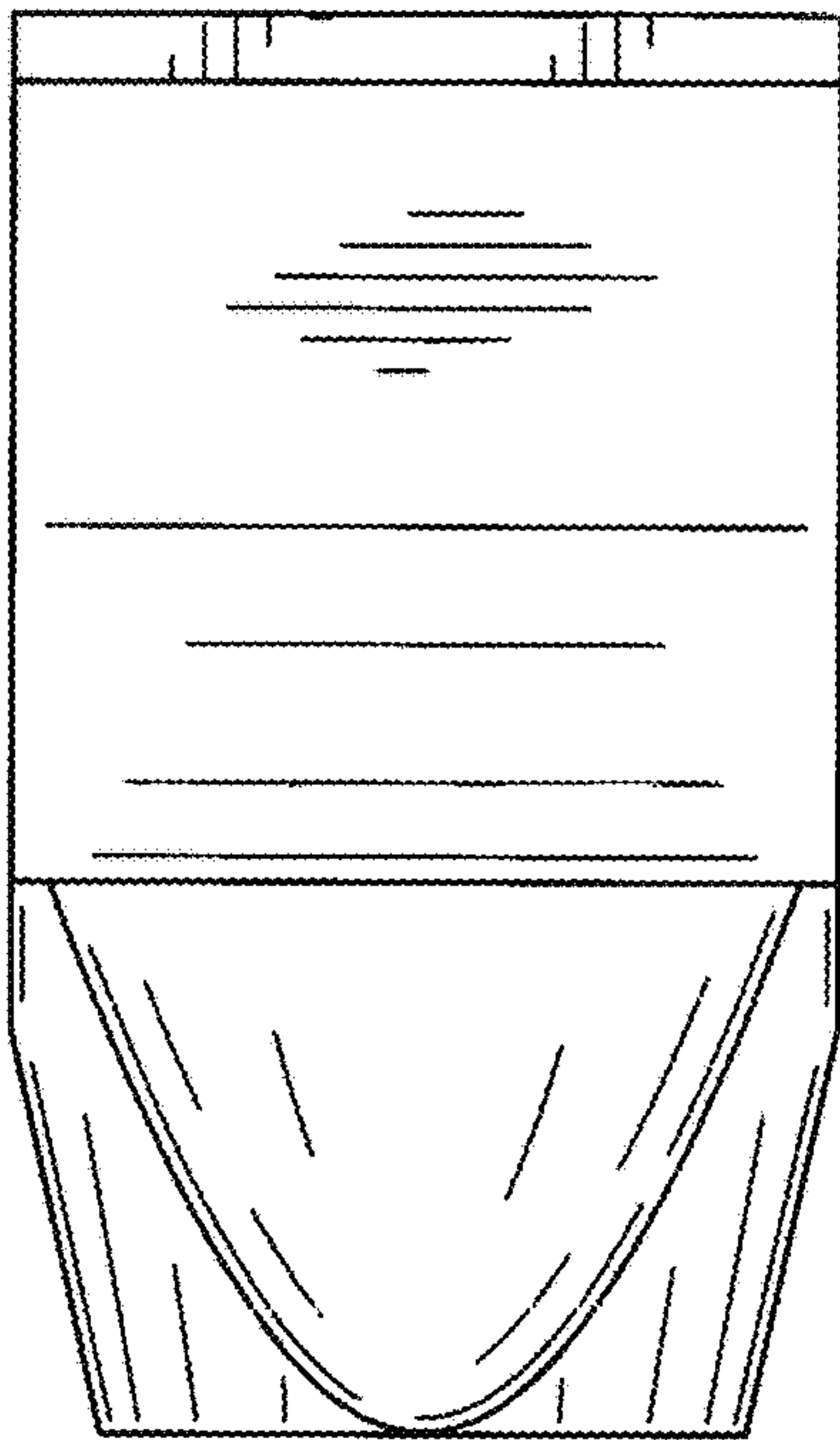


FIG. 3

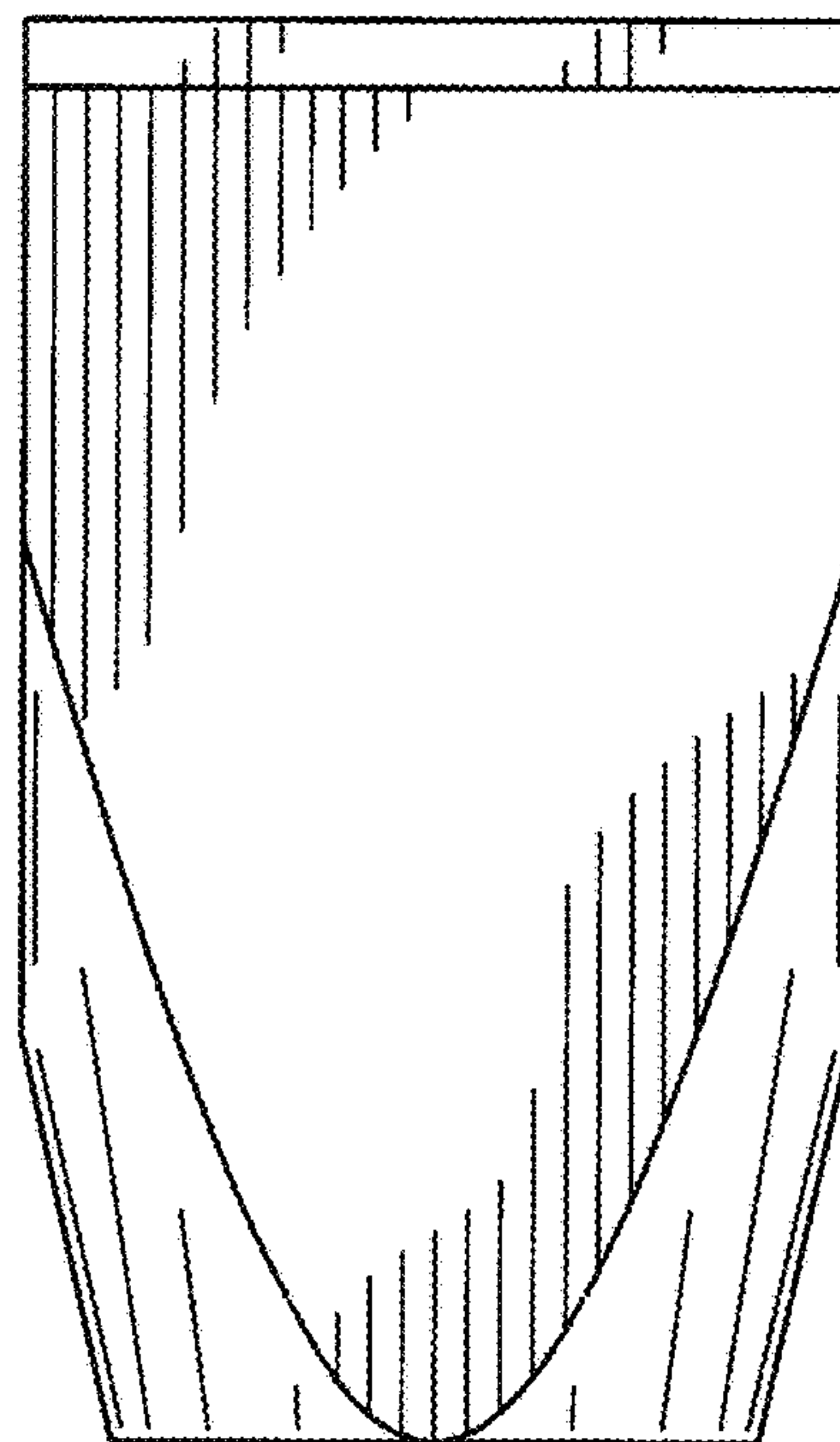


FIG. 4

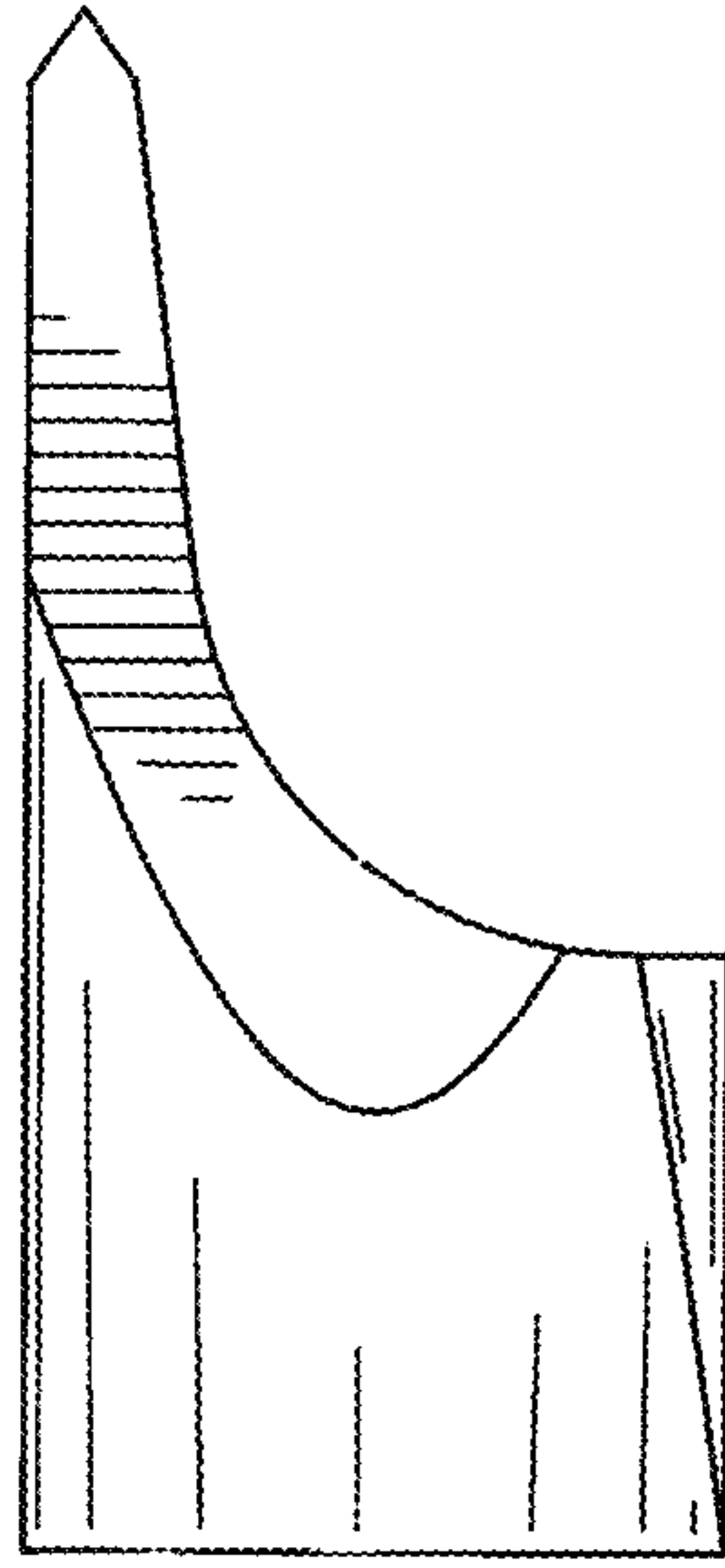


FIG. 5

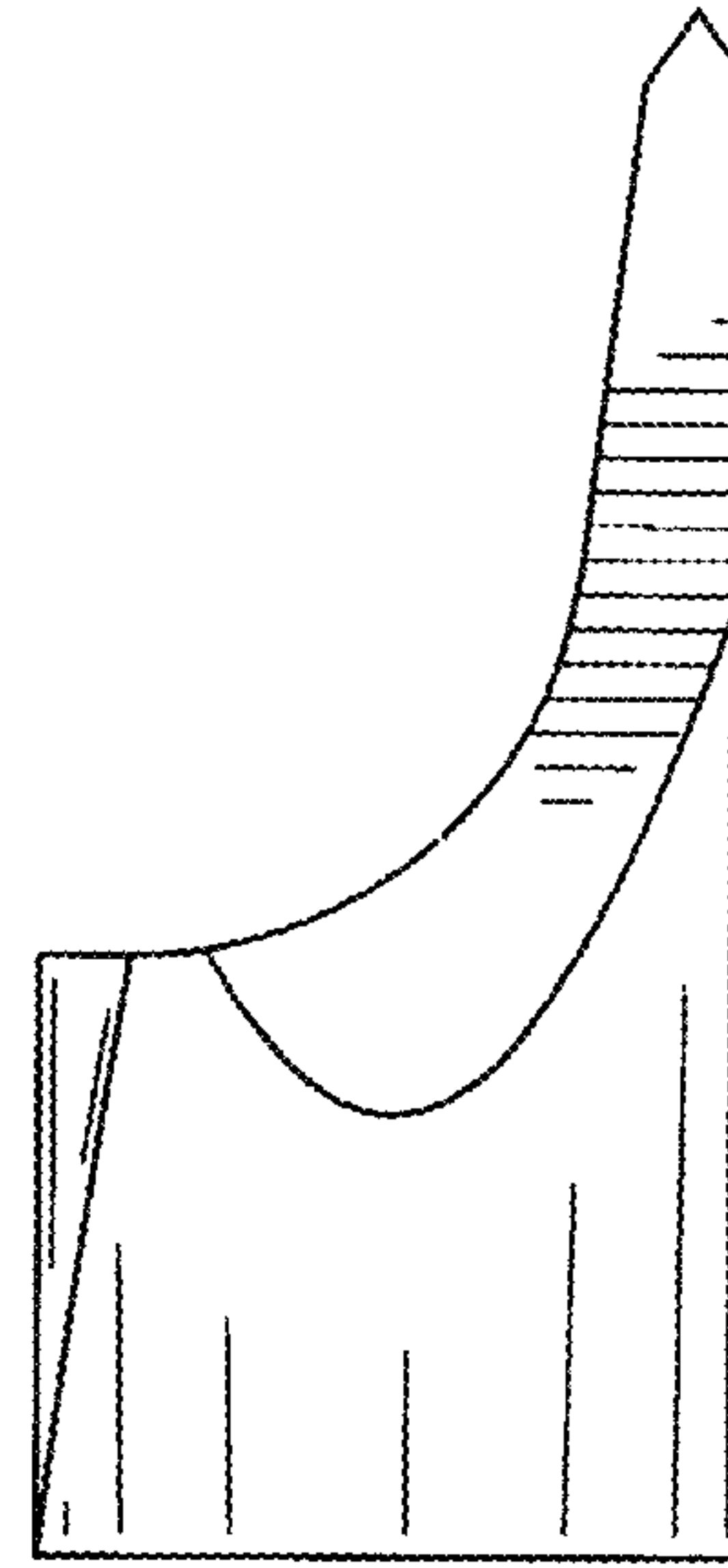


FIG. 6

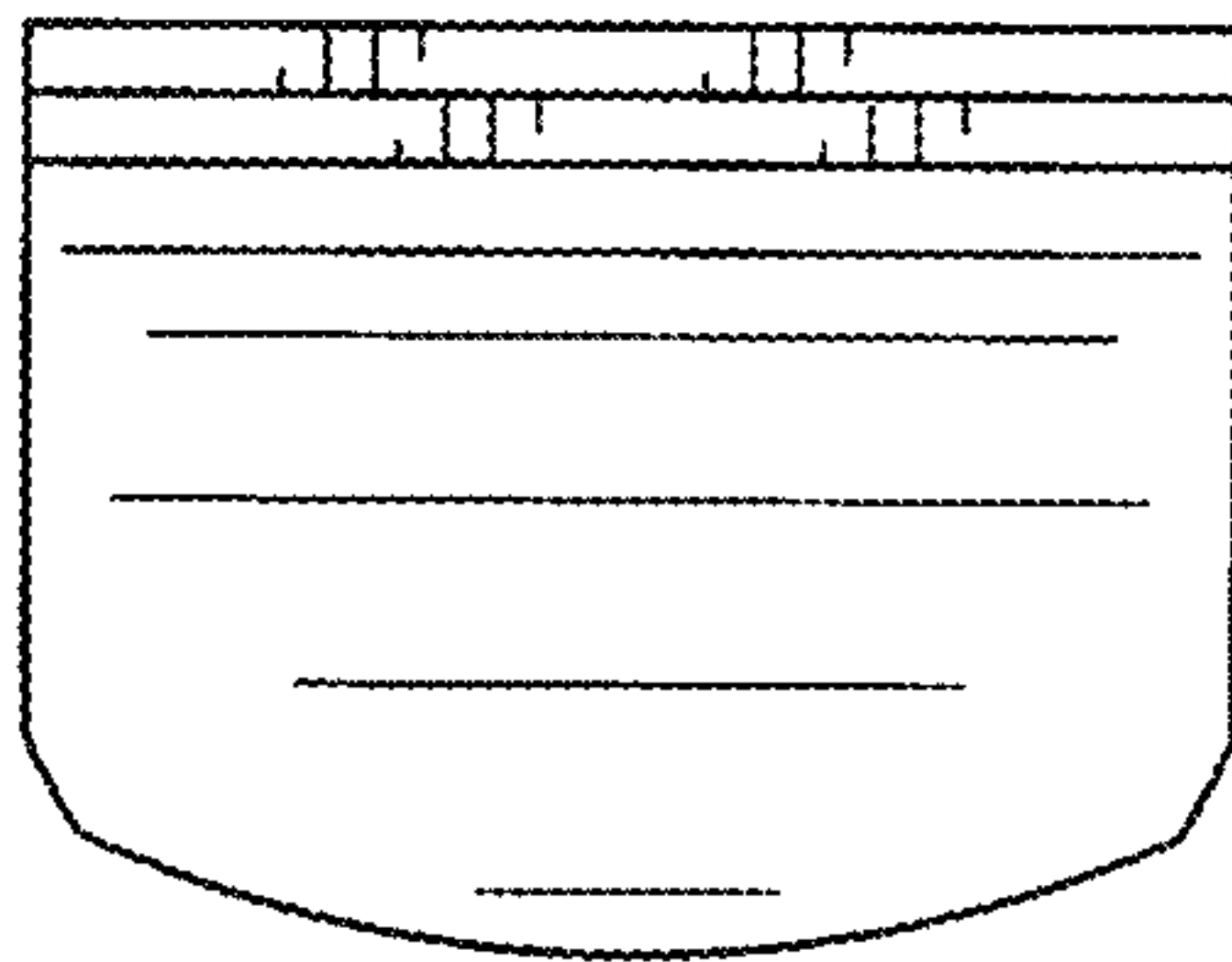


FIG. 7

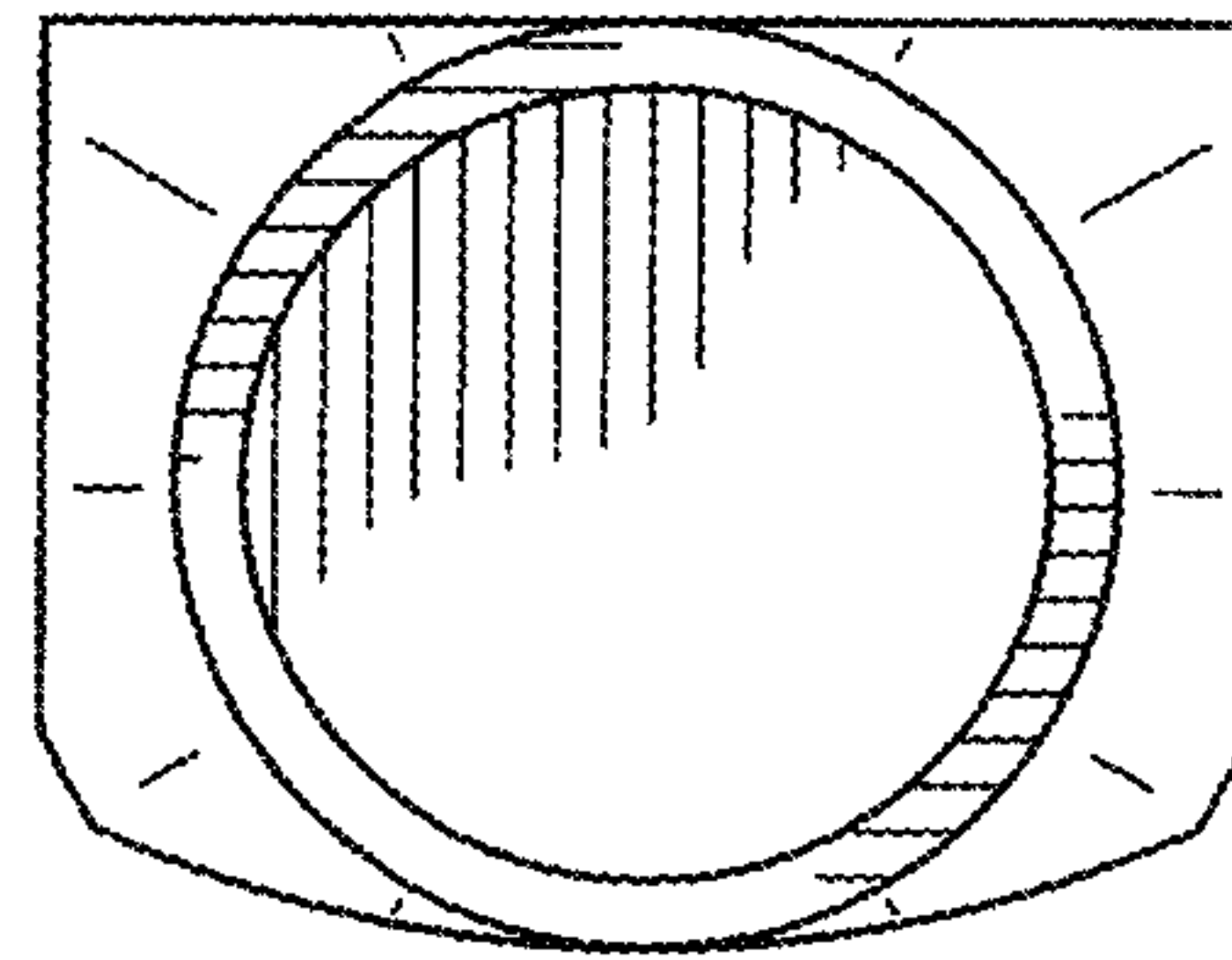


FIG. 8

UNITED STATES PATENT AND TRADEMARK OFFICE
CERTIFICATE OF CORRECTION

PATENT NO. : D793,828 S
APPLICATION NO. : 29/505925
DATED : August 8, 2017
INVENTOR(S) : Dennis Askin et al.

Page 1 of 1

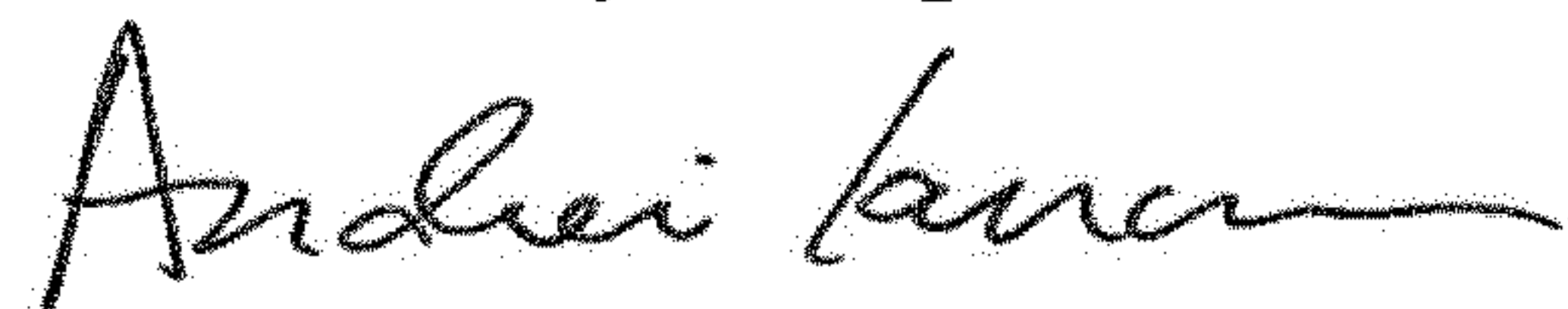
It is certified that error appears in the above-identified patent and that said Letters Patent is hereby corrected as shown below:

On the Title Page

Item (72) should read:

Inventors: Dennis Askin, King George, VA (US);

Signed and Sealed this
Fifteenth Day of September, 2020



Andrei Iancu
Director of the United States Patent and Trademark Office