



US00D792010S

(12) **United States Design Patent** (10) **Patent No.:** **US D792,010 S**
Bobel (45) **Date of Patent:** **** Jul. 11, 2017**

(54) **LIGHT FIXTURE**
(71) Applicant: **Neptun Light, Inc.**, Lake Forest, IL (US)
(72) Inventor: **Andrzej Bobel**, Lake Forest, IL (US)
(73) Assignee: **Neptun Light, Inc.**, Lake Forest, IL (US)
(**) Term: **15 Years**
(21) Appl. No.: **29/556,545**
(22) Filed: **Mar. 1, 2016**
(51) **LOC (10) Cl.** **26-03**
(52) **U.S. Cl.**
USPC **D26/92; D26/71**
(58) **Field of Classification Search**
USPC D26/63, 71, 72, 80, 83, 92, 118, 142
CPC F21S 8/04; F21S 8/03; F21S 8/033; F21S 8/036; F21S 8/043; F21S 8/046; F21S 8/086; F21V 21/02; F21V 21/08; F21V 21/26; F21V 21/30; F21V 17/168
See application file for complete search history.

D748,318 S * 1/2016 Bobel D26/92
9,404,634 B2 * 8/2016 Wilcox F21S 2/005
D776,320 S * 1/2017 Bobel D26/63
2001/0006463 A1 * 7/2001 Fischer F21S 8/04
362/374
2012/0051048 A1 * 3/2012 Smit F21S 8/04
362/235
2014/0177228 A1 * 6/2014 Ellingson F21V 29/004
362/294
2014/0355297 A1 * 12/2014 Castillo F21V 7/0091
362/582
2014/0376227 A1 * 12/2014 Schubert F21V 31/03
362/249.02
2015/0124449 A1 * 5/2015 Wilcox F21K 9/50
362/244
2015/0345736 A1 * 12/2015 Colacilli F21V 5/007
362/6
2016/0201876 A1 * 7/2016 Lv F21V 5/008
362/268

* cited by examiner

Primary Examiner — Clare E Heflin
(74) *Attorney, Agent, or Firm* — Adam S. Bobel

(57) **CLAIM**

The ornamental design for a light fixture, as shown and described.

(56) **References Cited**

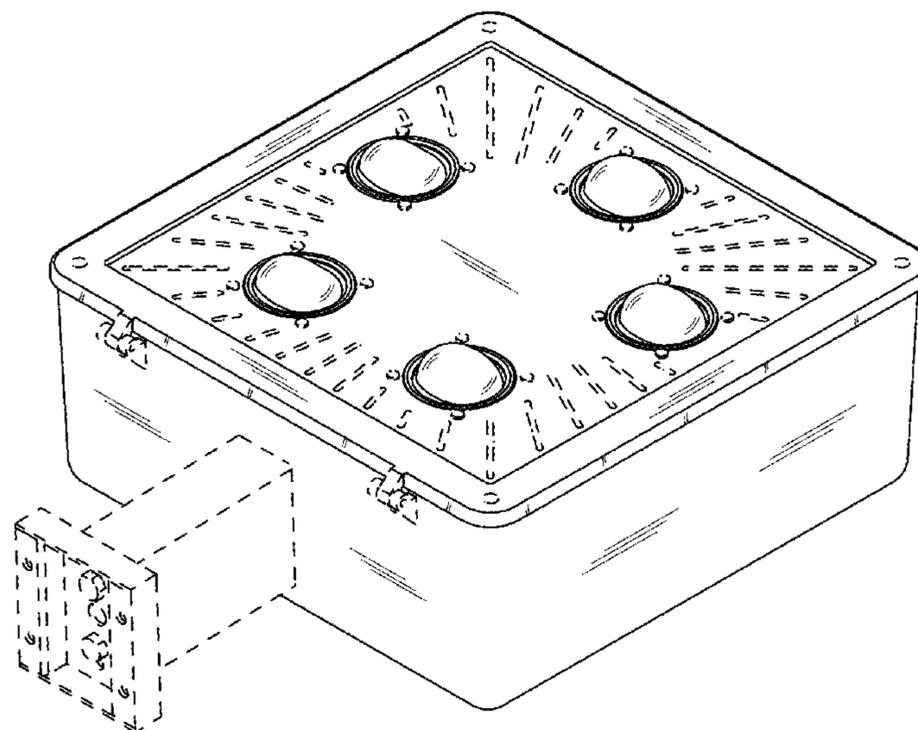
U.S. PATENT DOCUMENTS

2,701,840 A * 2/1955 Carlson F21S 8/02
16/357
4,164,784 A * 8/1979 Jaksich F21S 6/002
362/282
4,633,377 A * 12/1986 Mackiewicz F21S 8/04
362/309
D296,829 S * 7/1988 Peppers D26/63
D300,864 S * 4/1989 Titmarsh D26/24
D385,643 S * 10/1997 Brohard D26/71
D587,839 S * 3/2009 Guercio D26/92
7,854,536 B2 * 12/2010 Holder F21V 13/04
362/311.02
D722,194 S * 2/2015 Guercio D26/89

DESCRIPTION

FIG. 1 is a top side view of light fixture showing the claimed design;
FIG. 2 is a bottom side view thereof;
FIG. 3 is an enlarged rear side view thereof;
FIG. 4 is an enlarged front side view thereof;
FIG. 5 is a right side view thereof;
FIG. 6 is a left side view thereof; and,
FIG. 7 is a top perspective view thereof.
The broken line disclosure represents unclaimed portions of the light fixture.

1 Claim, 7 Drawing Sheets



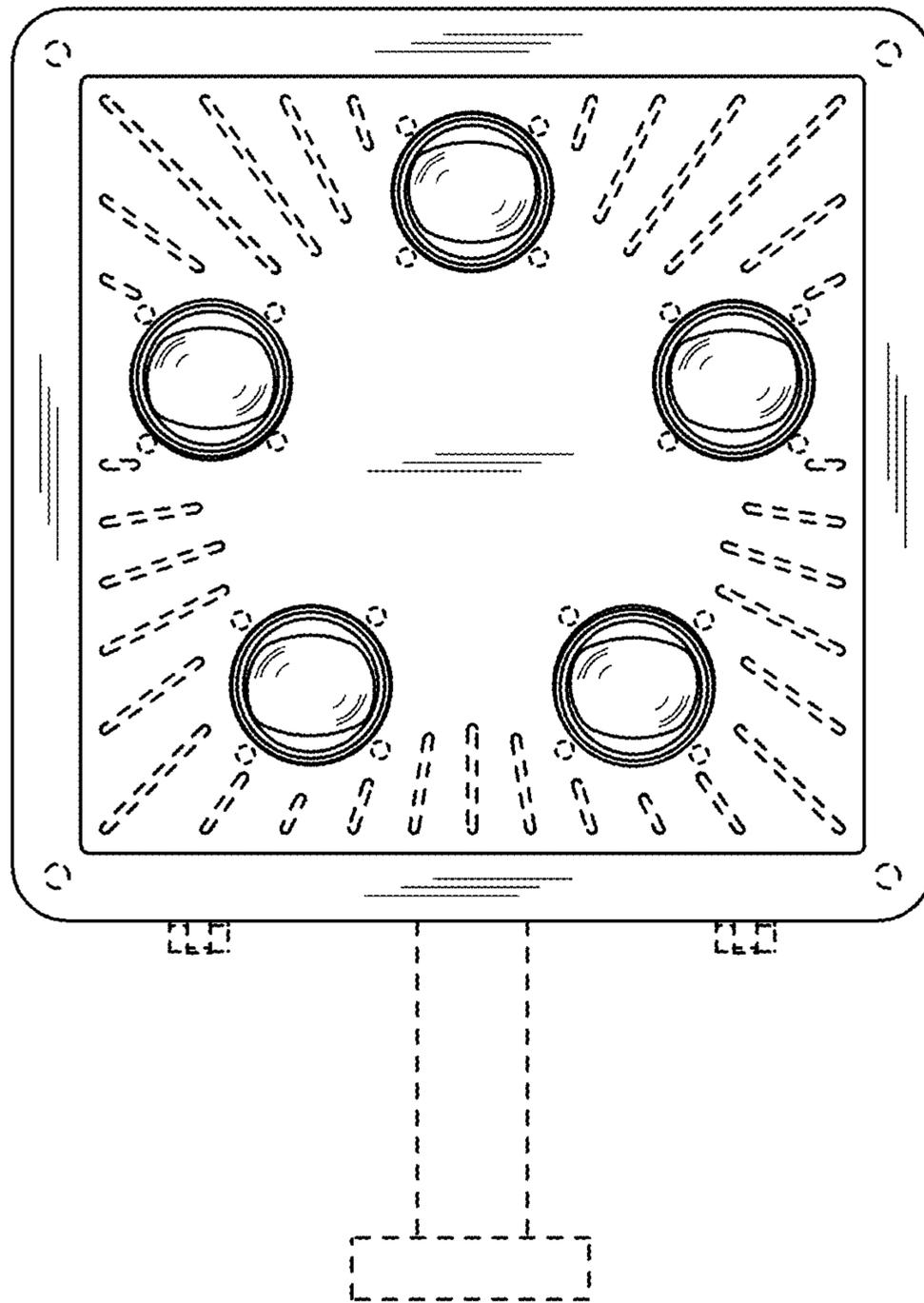


Fig. 1

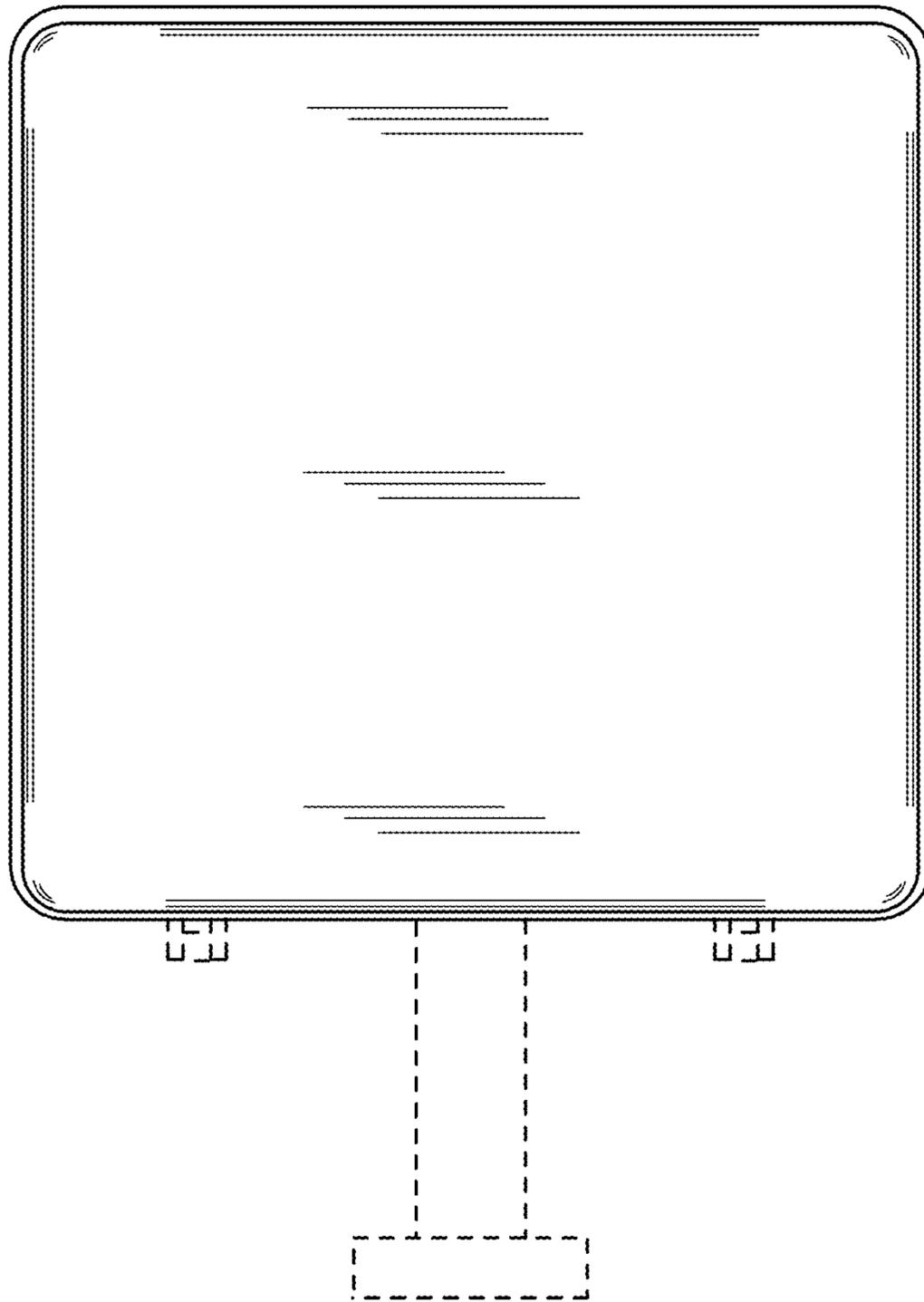


Fig. 2

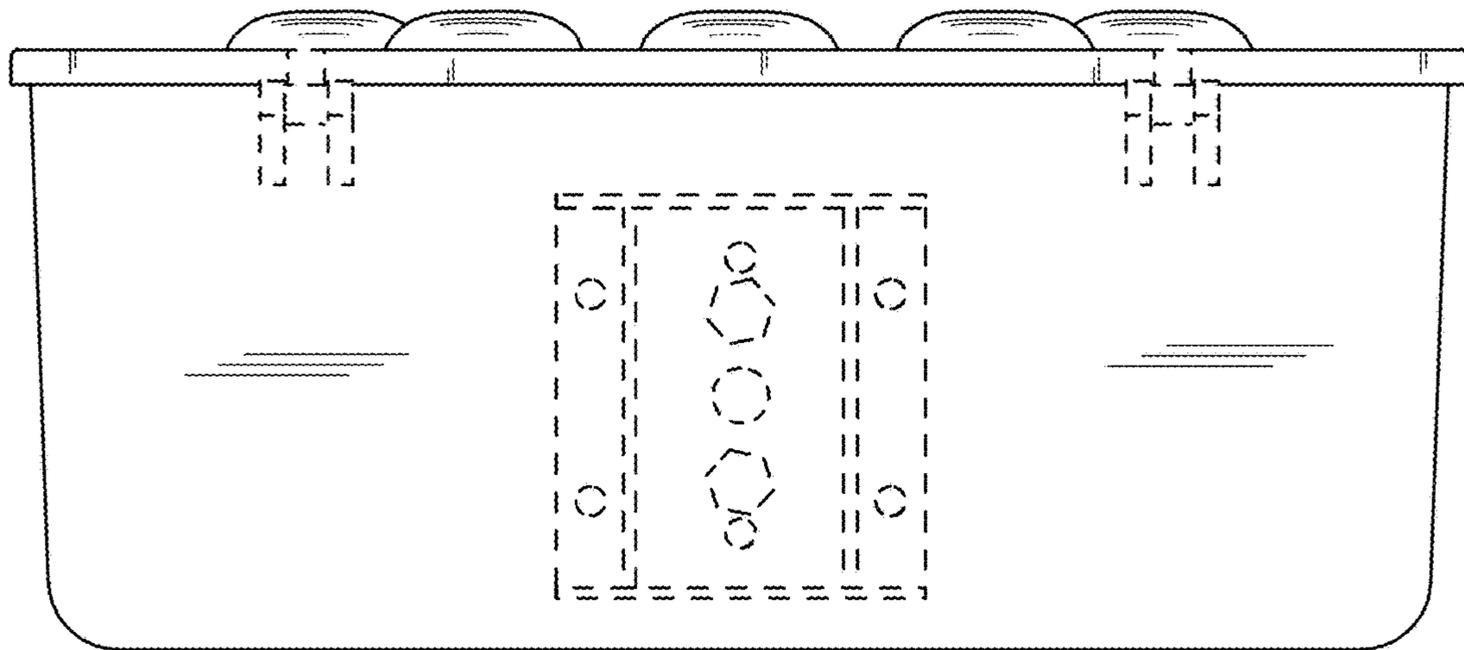


Fig. 3

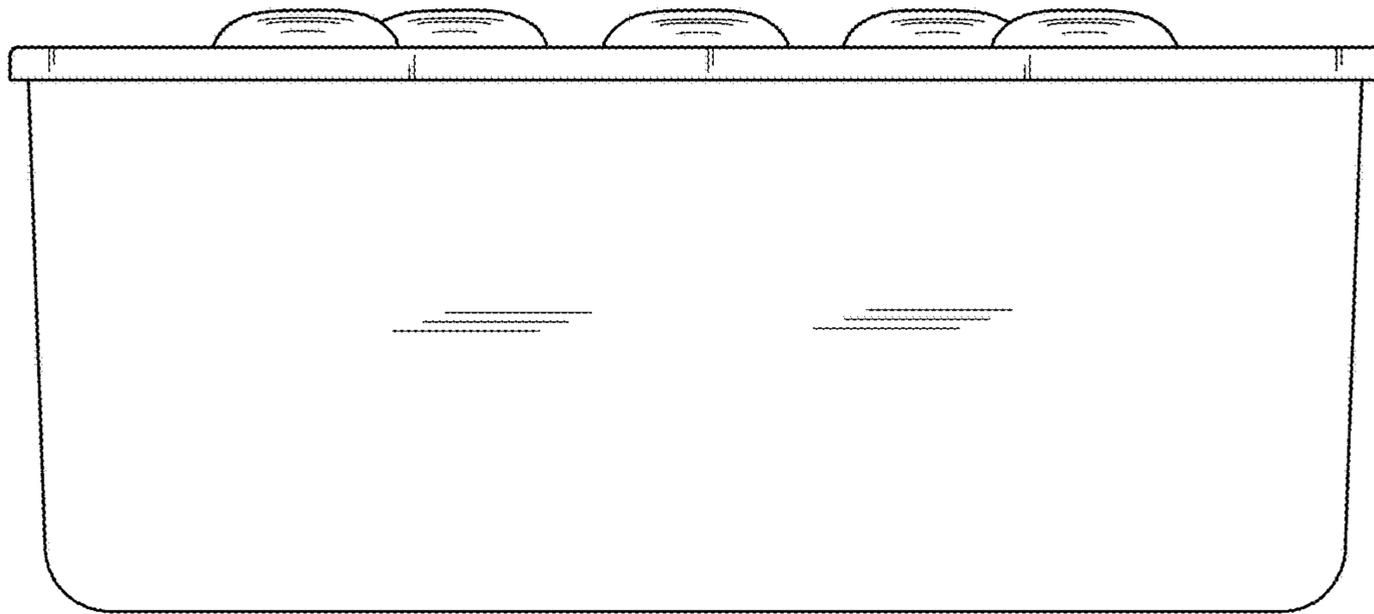


Fig. 4

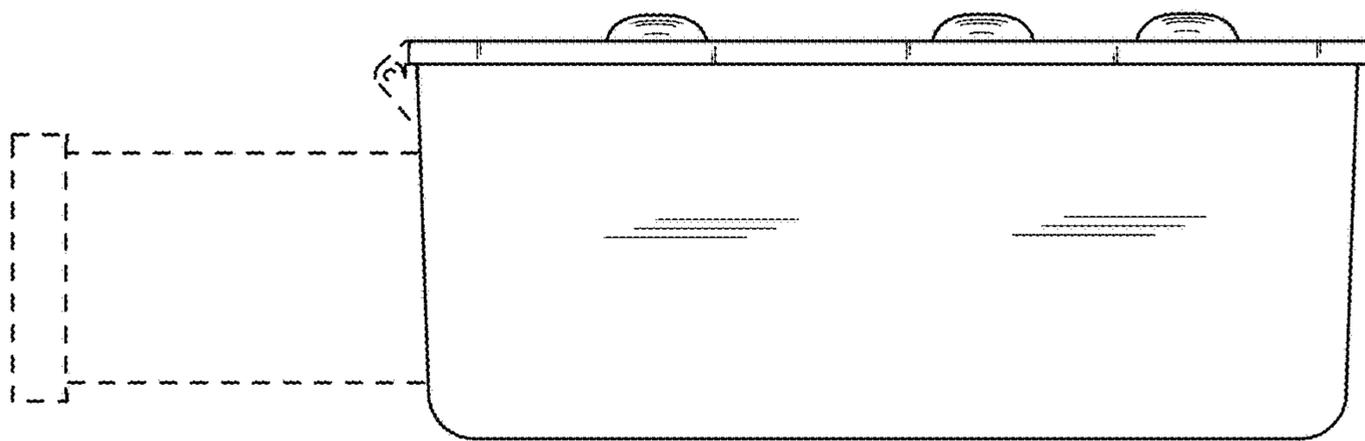


Fig. 5

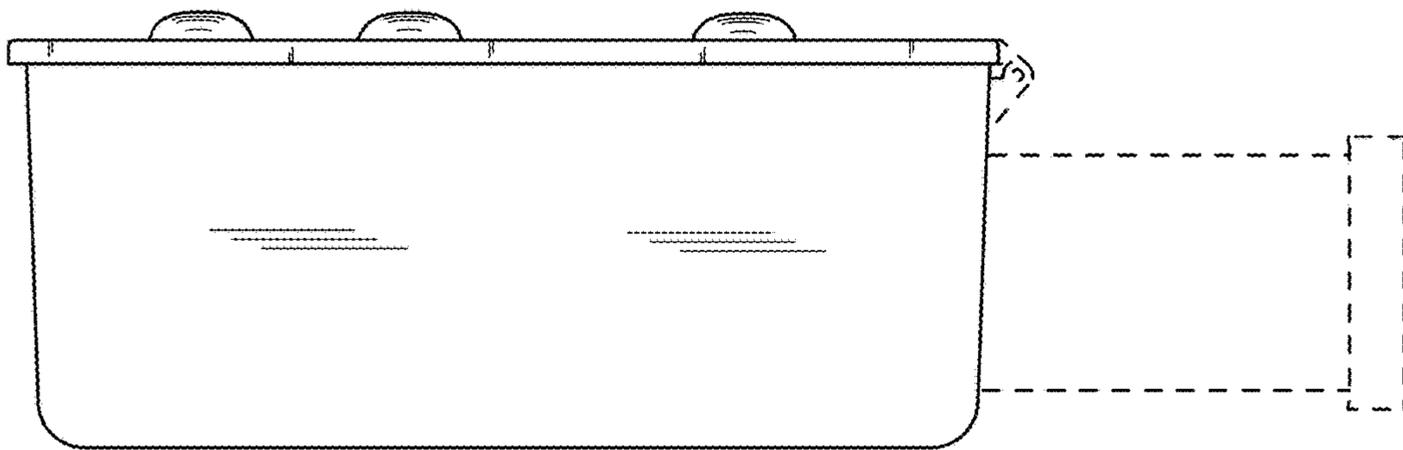


Fig. 6

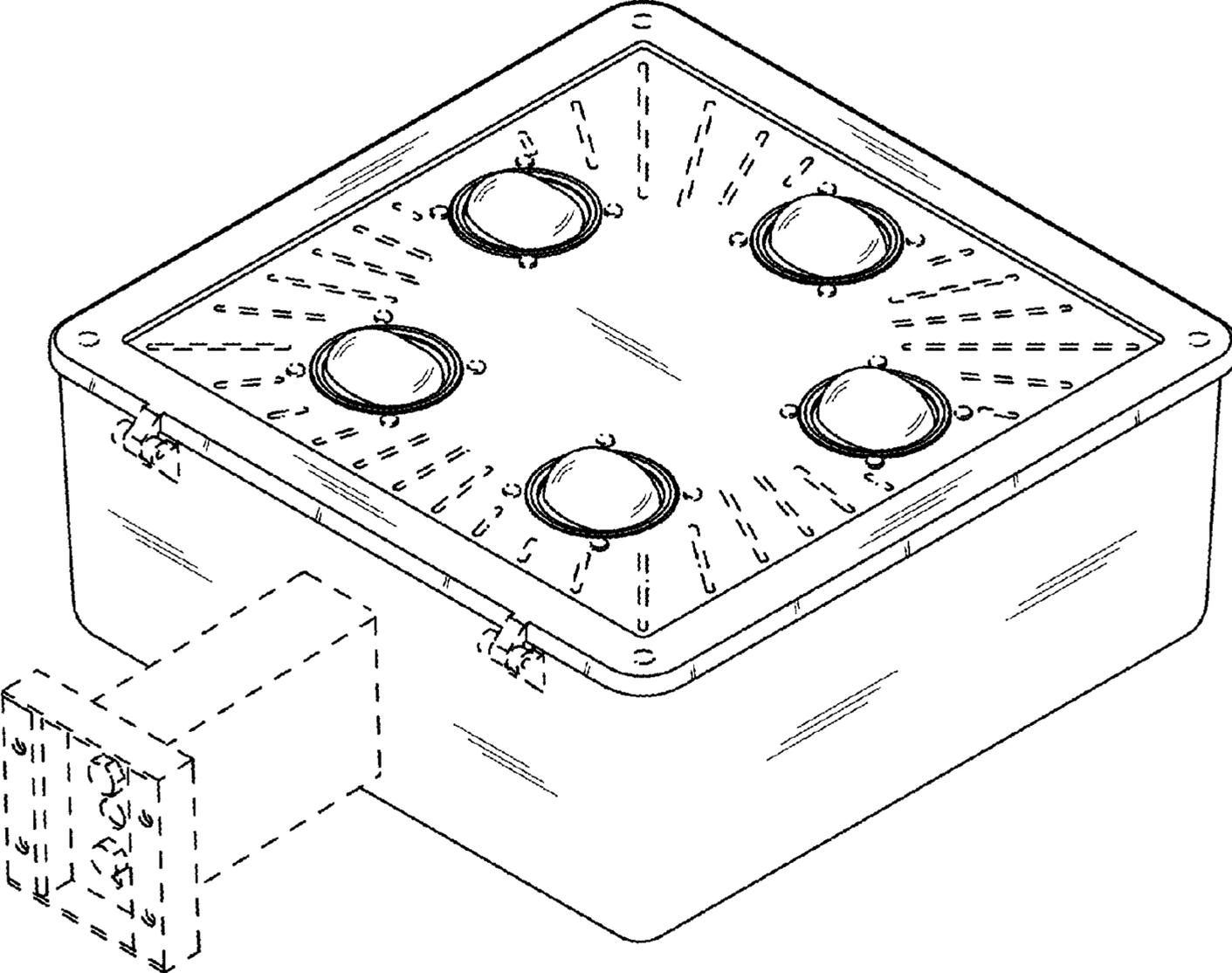


Fig. 7