



US00D788674S

(12) **United States Design Patent**
Mielke

(10) **Patent No.:** **US D788,674 S**
(45) **Date of Patent:** **** Jun. 6, 2017**

- (54) **VEHICLE WHEEL**
- (71) Applicant: **Bayerische Motoren Werke Aktiengesellschaft, Munich (DE)**
- (72) Inventor: **Gerrit Roland Udo Mielke, Munich (DE)**
- (73) Assignee: **Bayerische Motoren Werke Aktiengesellschaft, Munich (DE)**
- (**) Term: **15 Years**
- (21) Appl. No.: **29/568,037**
- (22) Filed: **Jun. 15, 2016**
- (30) **Foreign Application Priority Data**
Dec. 16, 2015 (DE) 40 2015 101 340
- (51) **LOC (10) Cl.** **12-16**
- (52) **U.S. Cl.**
USPC **D12/209**
- (58) **Field of Classification Search**
USPC D12/204–213
CPC B60B 7/00; B60B 7/02; B60B 7/04; B60B 7/01; B60B 7/06; B60B 3/02; B60B 3/04; B60B 3/06; B60B 3/10; B60B 1/00; B60B 1/08; B60B 1/10; B60B 1/12
See application file for complete search history.

- (56) **References Cited**
U.S. PATENT DOCUMENTS
D325,189 S 4/1992 Kapitza
D409,966 S * 5/1999 Chung D12/209
D451,460 S * 12/2001 Arellano D12/209
D581,337 S 11/2008 Juergens et al.
D614,107 S 4/2010 Juergens et al.
D619,524 S * 7/2010 Gabath D12/209
D619,951 S * 7/2010 Baum D12/209
D631,812 S 2/2011 Juergens et al.

- D631,814 S * 2/2011 Baum D12/209
 - D654,842 S * 2/2012 Blasi D12/209
 - D671,477 S 11/2012 Juergens et al.
 - D671,478 S * 11/2012 Baum D12/209
 - D673,097 S * 12/2012 Lemke D12/209
 - D685,710 S * 7/2013 Hanaoka D12/204
 - D686,132 S 7/2013 Truebsbach
 - D686,133 S 7/2013 Juergens et al.
 - D695,184 S * 12/2013 Pollmann D12/209
 - D723,989 S * 3/2015 Morikawa D12/209
 - D734,235 S 7/2015 Juergens et al.
 - D740,191 S * 10/2015 Webber D12/209
 - D744,927 S 12/2015 Morgenstern
 - D751,021 S * 3/2016 Vaya D12/211
 - D752,499 S * 3/2016 Sze D12/211
 - D763,159 S * 8/2016 Valencia Pollex D12/209
- (Continued)

FOREIGN PATENT DOCUMENTS

- DE M8908658.9 8/1990
 - EM 000889951-0001 4/2008
- (Continued)


Primary Examiner — Stacia Cadmus
(74) *Attorney, Agent, or Firm* — Crowell & Moring LLP

(57) **CLAIM**
The ornamental design for a vehicle wheel, as shown and described.

DESCRIPTION

FIG. 1 is a perspective view of a vehicle wheel according to the design;
FIG. 2 is an additional perspective view thereof;
FIG. 3 is an additional perspective view thereof;
FIG. 4 is a front view thereof;
FIG. 5 is a rear view thereof in a lighter gray scale, representing environmental features that form no part of the claimed design; and,
FIG. 6 is a side view thereof.

1 Claim, 6 Drawing Sheets



(56)

References Cited

U.S. PATENT DOCUMENTS

D768,553 S * 10/2016 Ishii D12/209
D770,352 S * 11/2016 Sze D12/209

FOREIGN PATENT DOCUMENTS

EM 001598277-0008 1/2010
EM 001635897-0002 10/2010
EM 002016113-0013 9/2013
EM 002156554-0010 12/2014
EM 002156554-0012 12/2014

* cited by examiner



Fig. 1



Fig. 2



Fig. 3



Fig. 4




Fig. 5




Fig. 6