



US00D783697S

(12) **United States Design Patent** (10) **Patent No.:** **US D783,697 S**
Chae (45) **Date of Patent:** **** Apr. 11, 2017**

(54) **LENS**
(71) Applicant: **Oakley, Inc.**, Foothill Ranch, CA (US)
(72) Inventor: **Daniel Soo Chae**, La Crescenta, CA (US)
(73) Assignee: **Oakley, Inc.**, Foothill Ranch, CA (US)
(**) Term: **15 Years**
(21) Appl. No.: **29/543,524**

4,867,550 A 9/1989 Jannard
D306,035 S 2/1990 Matthias
4,998,815 A 3/1991 Lin
D328,468 S * 8/1992 Jannard D16/101
D331,763 S * 12/1992 Jannard D16/101
D333,145 S * 2/1993 Jannard D16/101
D335,887 S * 5/1993 Jannard D16/101
5,208,614 A 5/1993 Jannard
D336,908 S * 6/1993 Jannard D16/101
D337,596 S * 7/1993 Canavan D16/101
D344,742 S 3/1994 Jannard
D354,968 S * 1/1995 Jannard D16/101

(Continued)

(22) Filed: **Oct. 26, 2015**
(51) **LOC (10) Cl.** **16-06**
(52) **U.S. Cl.**
USPC **D16/101**
(58) **Field of Classification Search**
USPC D16/101, 300-342, 900; D29/109-110;
D21/483, 659-661; D14/372; 351/41,
351/44, 45-48, 51-52, 62, 158, 92,
351/103-123, 140-153, 63, 59; 2/13, 15,
2/426-432, 447-449, 441, 434-437
CPC G02C 2200/08; G02C 1/06; G02C 5/14;
G02C 11/02; G02C 11/04; G02C 5/16;
G02C 2200/22; G02C 5/146; G02C
5/2254; G02C 5/008; G01C 5/16; A61M
2021/0044; A63B 33/002
See application file for complete search history.

OTHER PUBLICATIONS

U.S. Appl. No. 29/498,092, filed Jul. 31, 2014, Garfias.
(Continued)

Primary Examiner — Eric Goodman
Assistant Examiner — Sanjeev Paul
(74) *Attorney, Agent, or Firm* — Knobbe Martens Olson & Bear, LLP

(57) **CLAIM**

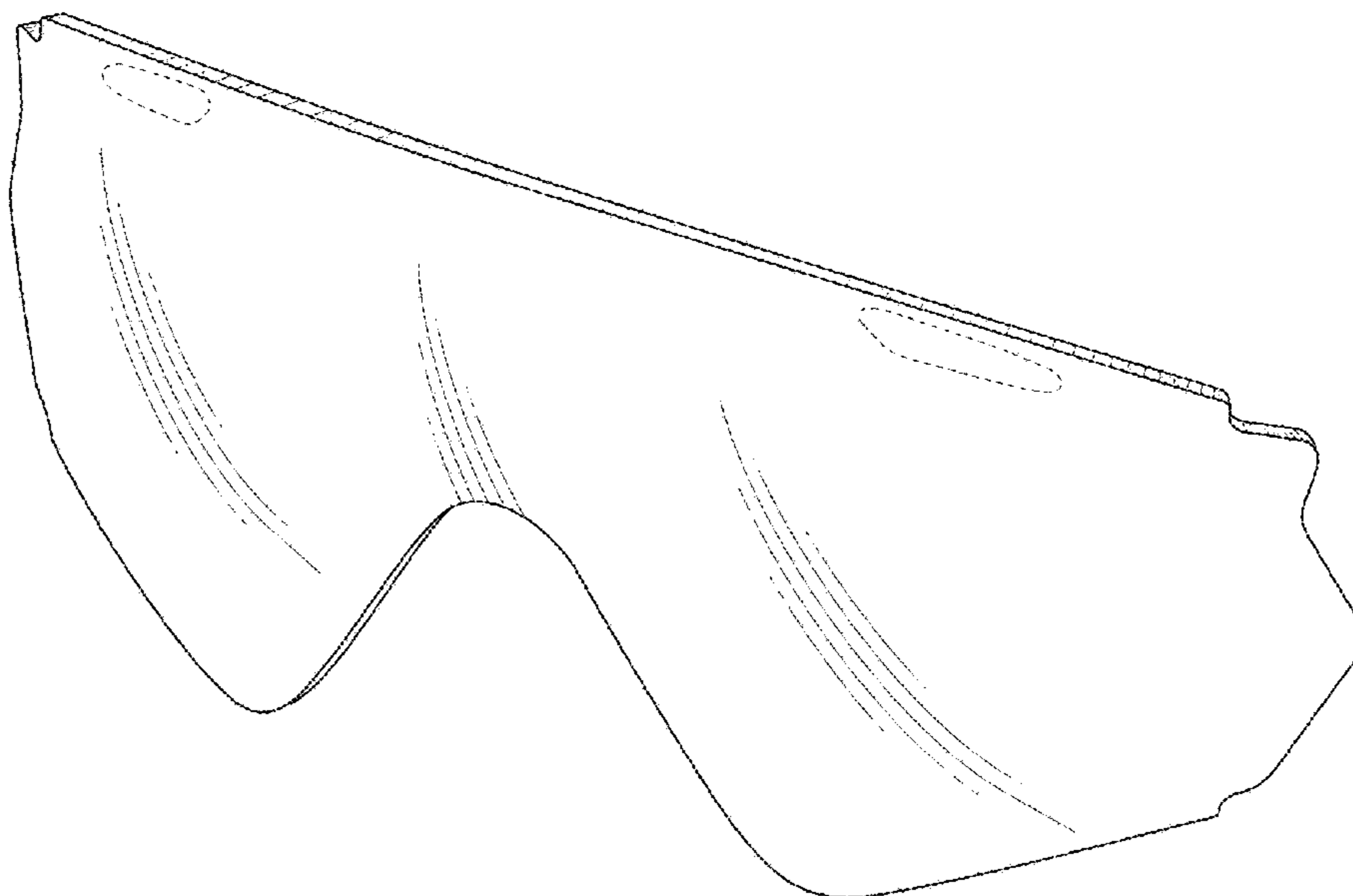
The ornamental design for a lens, as shown and described.

DESCRIPTION

FIG. 1 is a front perspective view of a lens showing my new design;
FIG. 2 is a front elevational view thereof;
FIG. 3 is a rear elevational view thereof;
FIG. 4 is a left side elevational view thereof, the right side elevational view being a mirror image thereof;
FIG. 5 is a top plan view thereof; and,
FIG. 6 is a bottom plan view thereof.
The broken lines in the Figures show portions of the lens which form no part of the claimed design.

1 Claim, 3 Drawing Sheets

(56) **References Cited**
U.S. PATENT DOCUMENTS
D187,394 S 3/1960 Moeller
D285,020 S 8/1986 Schmidthaler
D289,301 S 4/1987 Jannard
4,674,851 A 6/1987 Jannard
4,730,915 A 3/1988 Jannard
4,824,233 A 4/1989 Jannard
4,859,048 A 8/1989 Jannard



(56)

References Cited

U.S. PATENT DOCUMENTS

D359,971 S 7/1995 Jannard
 D384,364 S 9/1997 Yee
 D384,685 S * 10/1997 Martinant de Preneuf . D16/314
 D399,519 S 10/1998 Yee
 D399,866 S 10/1998 Yee
 6,007,199 A 12/1999 Yang
 D419,166 S 1/2000 Wiedner
 D424,080 S * 5/2000 Hall D16/101
 D428,039 S 7/2000 Thixton
 D457,550 S 5/2002 Wilson
 D508,515 S 8/2005 Yee et al.
 D510,378 S 10/2005 Dondero et al.
 D537,100 S 2/2007 Moritz et al.
 D544,013 S * 6/2007 Curci D16/312
 D548,251 S * 8/2007 Broersma D16/101
 D555,187 S 11/2007 Yee
 D568,917 S * 5/2008 Yee D16/101
 D568,918 S * 5/2008 Yee D16/101
 D571,838 S * 6/2008 Yee D16/101
 D573,621 S 7/2008 Yee
 D574,025 S * 7/2008 Yee D16/101
 D574,405 S * 8/2008 Yee D16/101
 D577,054 S 9/2008 Moritz
 D578,562 S 10/2008 Moritz
 D594,895 S 6/2009 Ross et al.
 D616,485 S 5/2010 Thixton
 D622,303 S 8/2010 Thixton

D636,535 S 4/2011 Dondero et al.
 D649,178 S 11/2011 Moritz et al.
 D653,697 S 2/2012 Taylor et al.
 D653,698 S 2/2012 Taylor et al.
 D659,180 S 5/2012 Moritz
 D687,479 S 8/2013 Moritz et al.
 D711,960 S * 8/2014 Mage D16/312
 D719,209 S 12/2014 Garfias
 D725,690 S * 3/2015 Garfias D16/101
 D725,695 S 3/2015 Garfias
 D728,002 S 4/2015 Uhm
 D729,305 S 5/2015 Garfias
 D735,788 S * 8/2015 Uhm D16/101
 D744,565 S * 12/2015 Thixton D16/101
 D745,921 S 12/2015 Thixton et al.
 D752,669 S * 3/2016 Garfias D16/101
 D757,833 S * 5/2016 Pfanner D16/101
 D767,008 S * 9/2016 Thixton D16/101
 D768,747 S * 10/2016 Garfias D16/101
 D768,748 S * 10/2016 Yoo D16/101
 2016/0085091 A1 * 3/2016 Chu G02C 11/08
 351/62

OTHER PUBLICATIONS

U.S. Appl. No. 29/543,519, filed Oct. 26, 2015, Yoo.
 U.S. Appl. No. 29/543,973, filed Oct. 29, 2015, Thixton.
 U.S. Appl. No. 29/543,961, filed Oct. 29, 2015, Thixton.

* cited by examiner

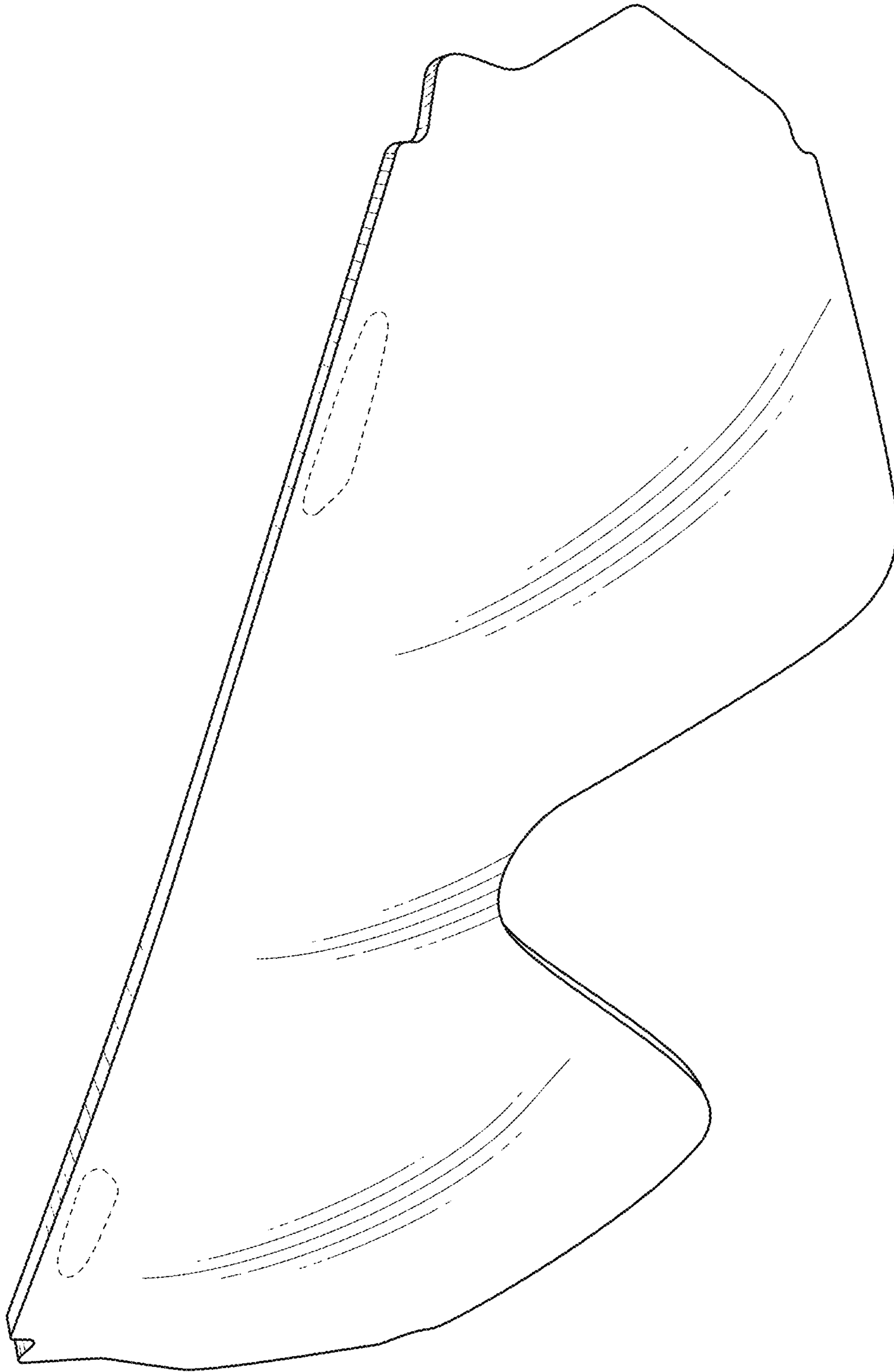


FIG. 1

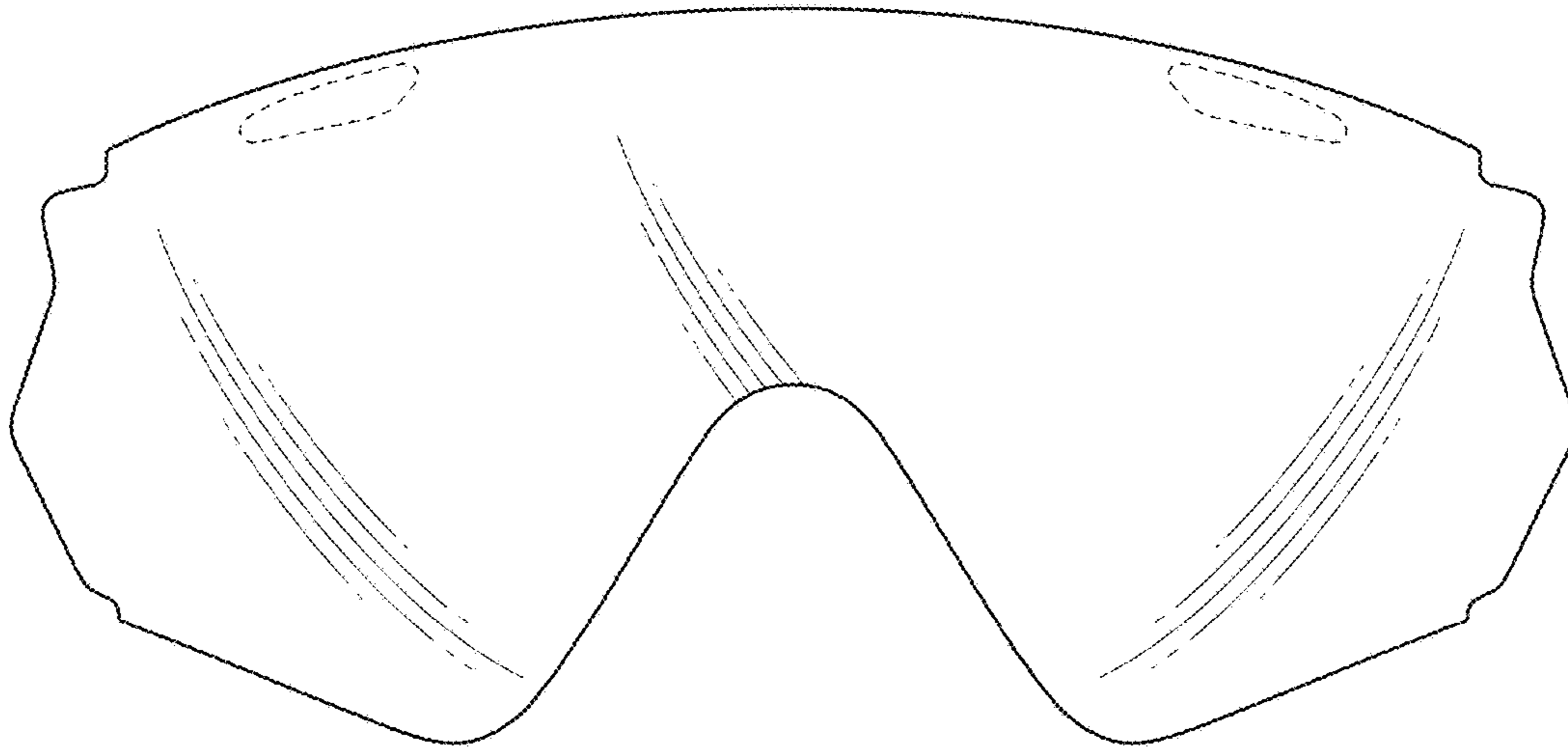


FIG. 2

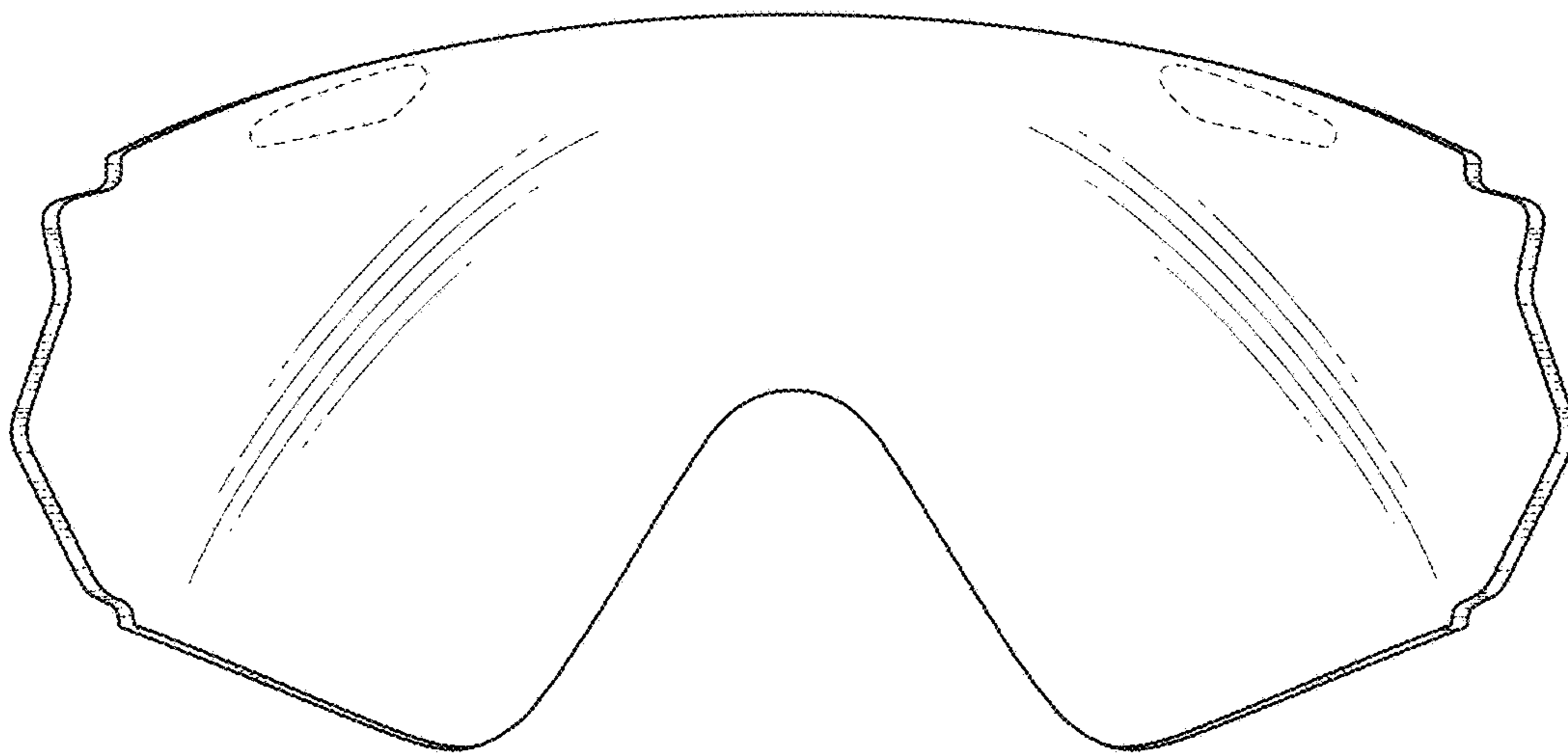


FIG. 3

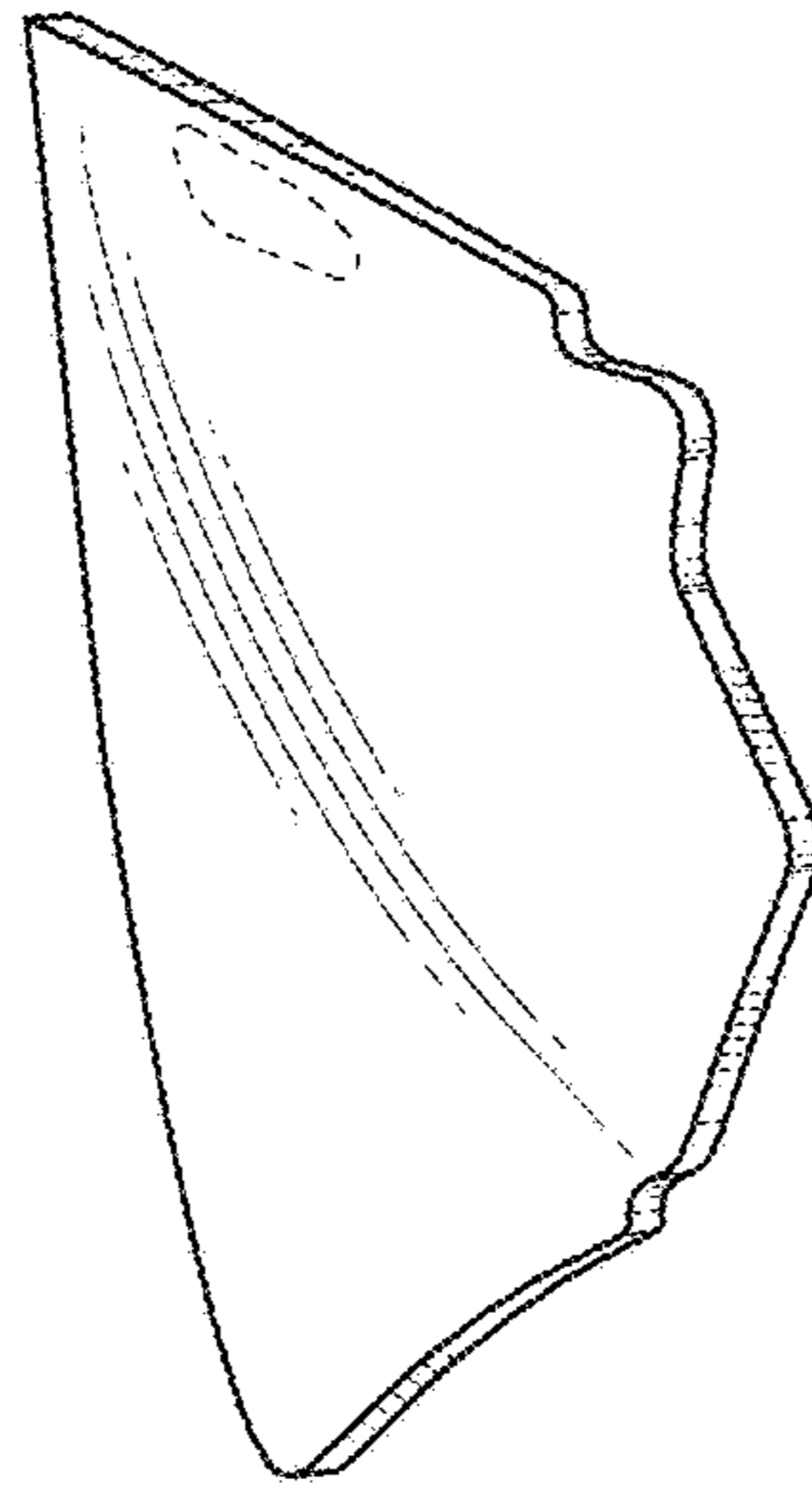


FIG. 4

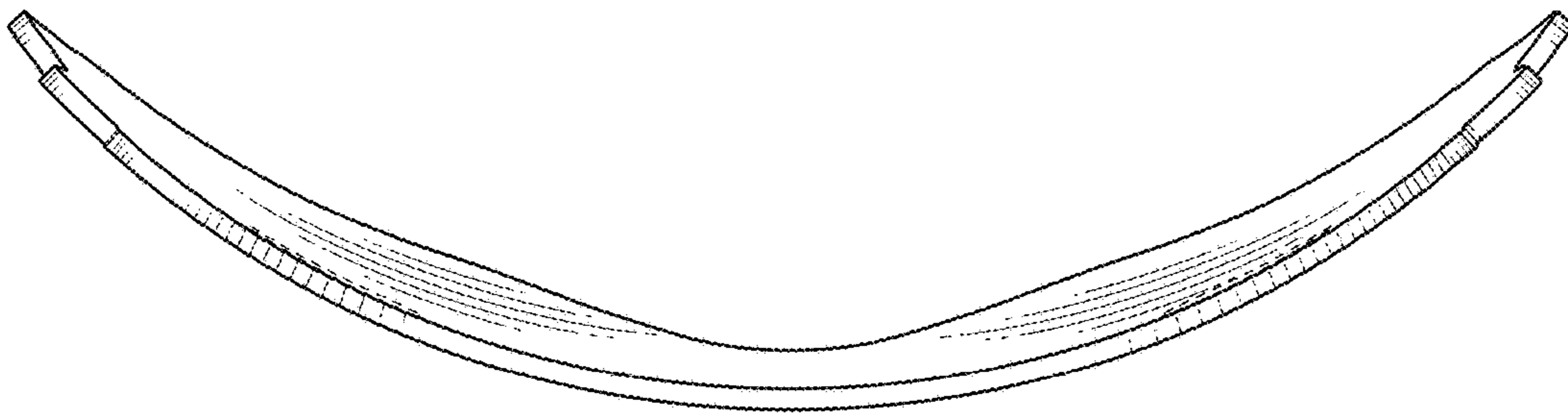


FIG. 5

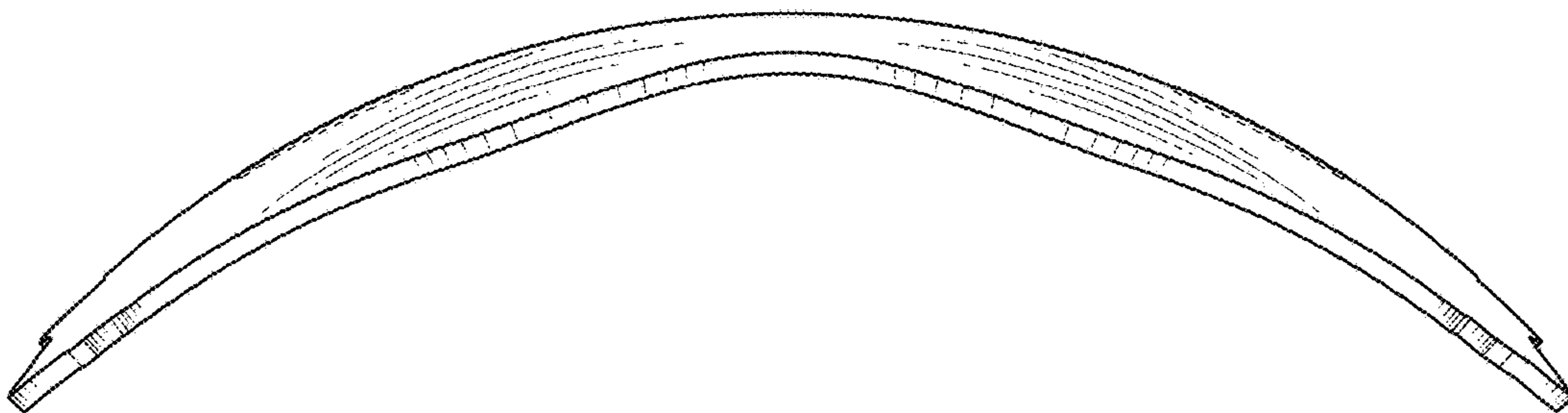


FIG. 6