



US00D775432S

(12) **United States Design Patent** (10) **Patent No.:** **US D775,432 S**
McCormick (45) **Date of Patent:** **** Dec. 27, 2016**

- (54) **SPORT BRACE**
- (71) Applicant: **William C. McCormick**, Sierra Vista, AZ (US)
- (72) Inventor: **William C. McCormick**, Sierra Vista, AZ (US)
- (73) Assignee: **William C. McCormick**, Sierra Vista, AZ (US)
- (**) Term: **15 Years**
- (21) Appl. No.: **29/541,852**
- (22) Filed: **Oct. 8, 2015**

Related U.S. Application Data

- (62) Division of application No. 29/477,995, filed on Dec. 30, 2013, now Pat. No. Des. 743,111.
- (51) **LOC (10) Cl.** **29-02**
- (52) **U.S. Cl.**
USPC **D29/121.1**
- (58) **Field of Classification Search**
USPC D29/100, 101.1, 101.2, 101.3, 101.4, D29/101.5, 120.1, 120.2, 121.1, 121.2, D29/122, 113; D2/901; D24/189, 190, D24/192; 2/16, 20-24, 62, 267, 455, 461, 2/463, 910, 911; 602/3, 5, 6, 16, 23, 26; 128/882, 892
CPC A61F 13/00; A41D 13/0562
See application file for complete search history.

(56) **References Cited**

U.S. PATENT DOCUMENTS

- 3,804,084 A * 4/1974 Lehman A61F 5/0109
128/DIG. 15
- 4,296,744 A * 10/1981 Palumbo A61F 13/062
2/24
- D265,590 S * 7/1982 Gauvry D24/190
- 5,139,015 A * 8/1992 Morneau A61F 13/062
128/882

- 5,462,517 A * 10/1995 Mann A61F 5/012
602/13
- D551,352 S * 9/2007 Frangi D24/190
- D560,043 S * 1/2008 Nishi D29/121.1
- D619,267 S * 7/2010 Beckwith D24/190
- D626,243 S * 10/2010 Sagnip D24/190
- D630,759 S * 1/2011 Matsuo D24/206
- D662,213 S * 6/2012 Quisenberry D24/206

(Continued)

OTHER PUBLICATIONS

Photograph of LP 769 Patella Knee Brace patella femoral support, from LP Supports, Oxford, United Kingdom, downloaded from eBay website.

(Continued)

Primary Examiner — Randall Gholson

(74) *Attorney, Agent, or Firm* — Marshall, Gerstein & Borun LLP

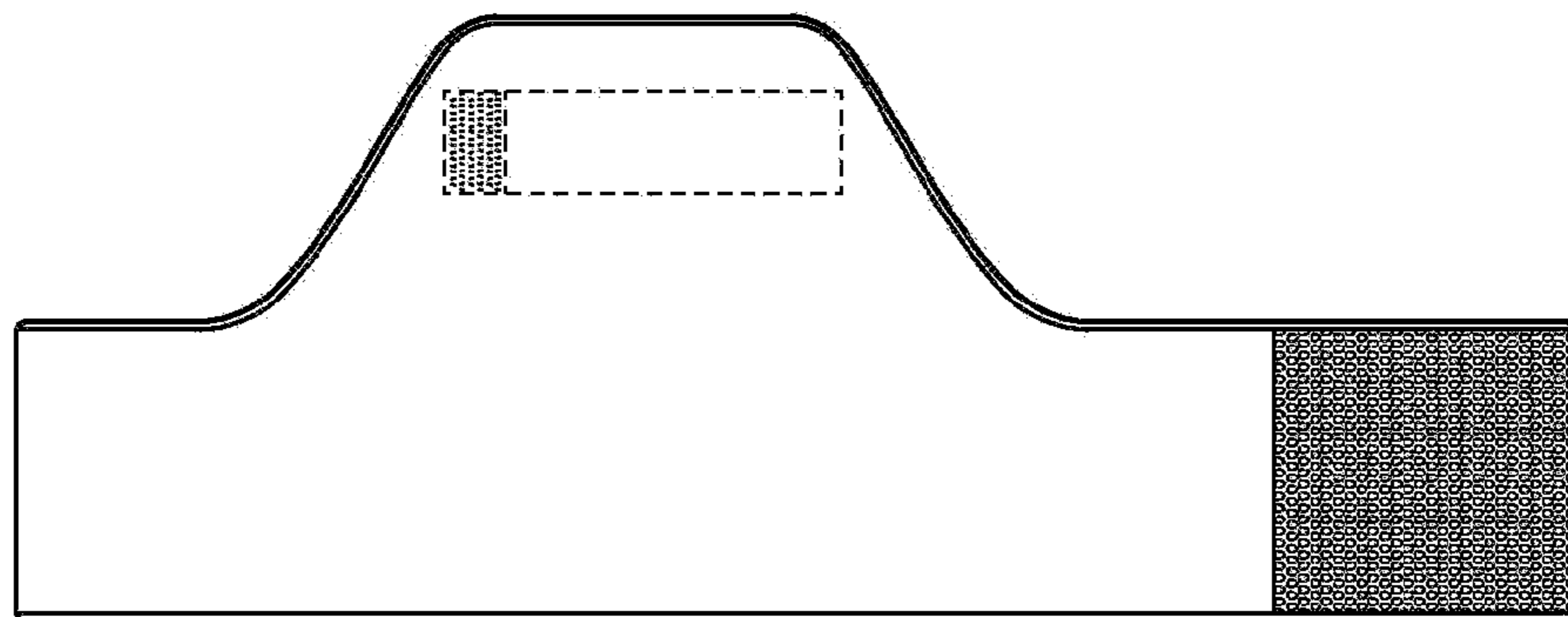
(57) **CLAIM**

The ornamental design for a sport brace, as shown and described.

DESCRIPTION

FIG. 1 is a front view of a first aspect of a sport brace of the present inventive design;
 FIG. 2 is a rear view thereof;
 FIG. 3 is a right side view thereof; and
 FIG. 4 is a top view thereof.
 FIG. 5 is a front perspective view of a second aspect of the sport brace of the present inventive design;
 FIG. 6 is a rear view thereof;
 FIG. 7 is a right side view thereof; and
 FIG. 8 is a top view thereof.
 Broken lines in the drawings are for the purposes of illustrating environmental structure and form no part of the claimed design. The sport brace shown in FIGS. 1 through 4 is for use on the left knee, and the sport brace shown in FIGS. 5 through 8 is for use on the right knee.

1 Claim, 2 Drawing Sheets



(56)

References Cited

U.S. PATENT DOCUMENTS

8,341,764 B1 * 1/2013 Wilson A63B 71/1225
2/22

OTHER PUBLICATIONS

Photograph of Bort Patella Tendon Strap, Jumper's Knee Brace
from Bort-Swiss Orthopedic Supply, LLC.

Photograph of Socko Sports kneecap protector brace, SPSS-2231.

Photograph of CAMEWIN 0636 Knee Patella Band Strap.

* cited by examiner

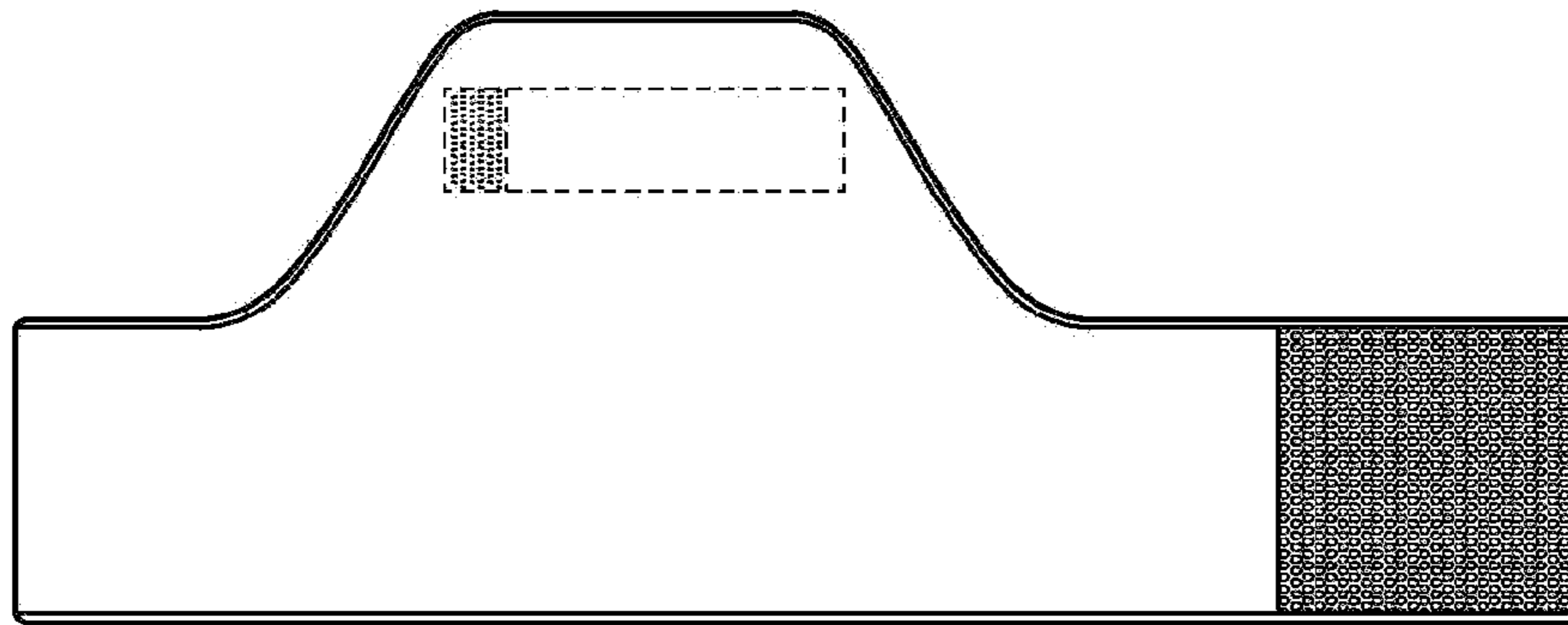


FIG. 1

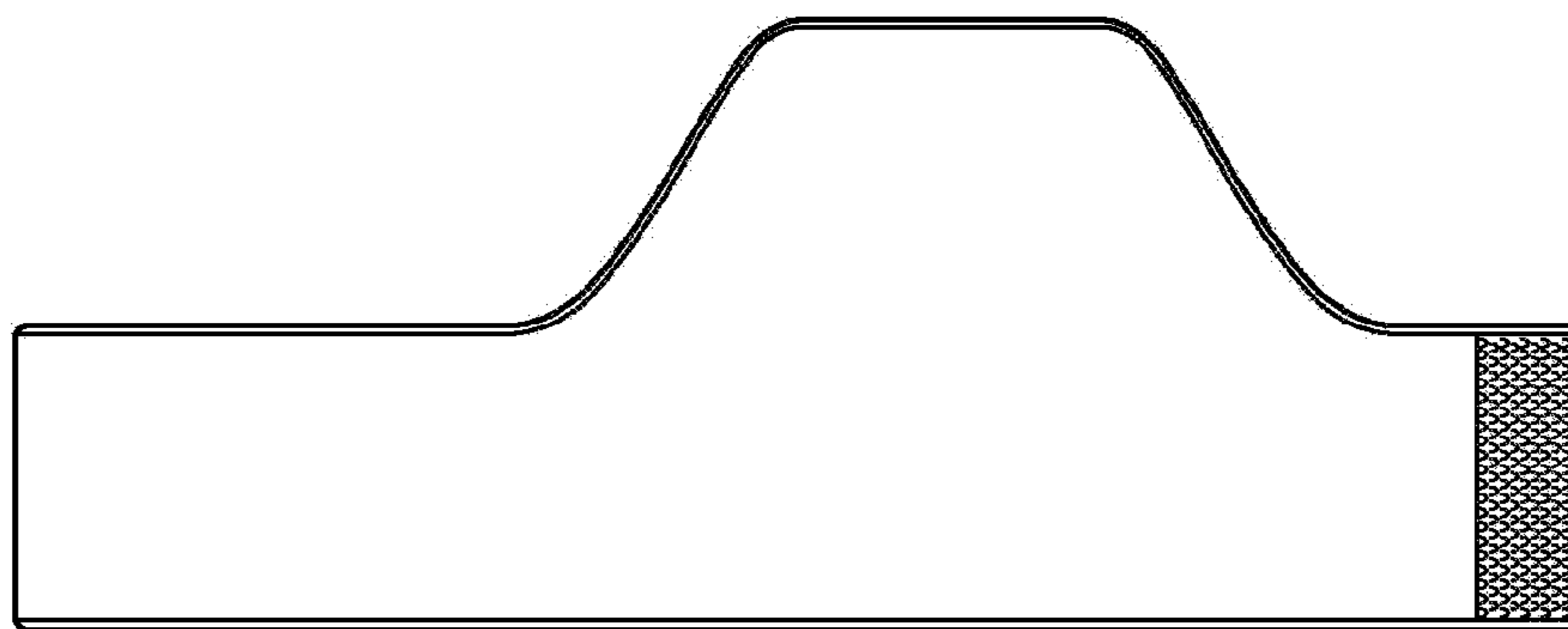


FIG. 2



FIG. 3



FIG. 4

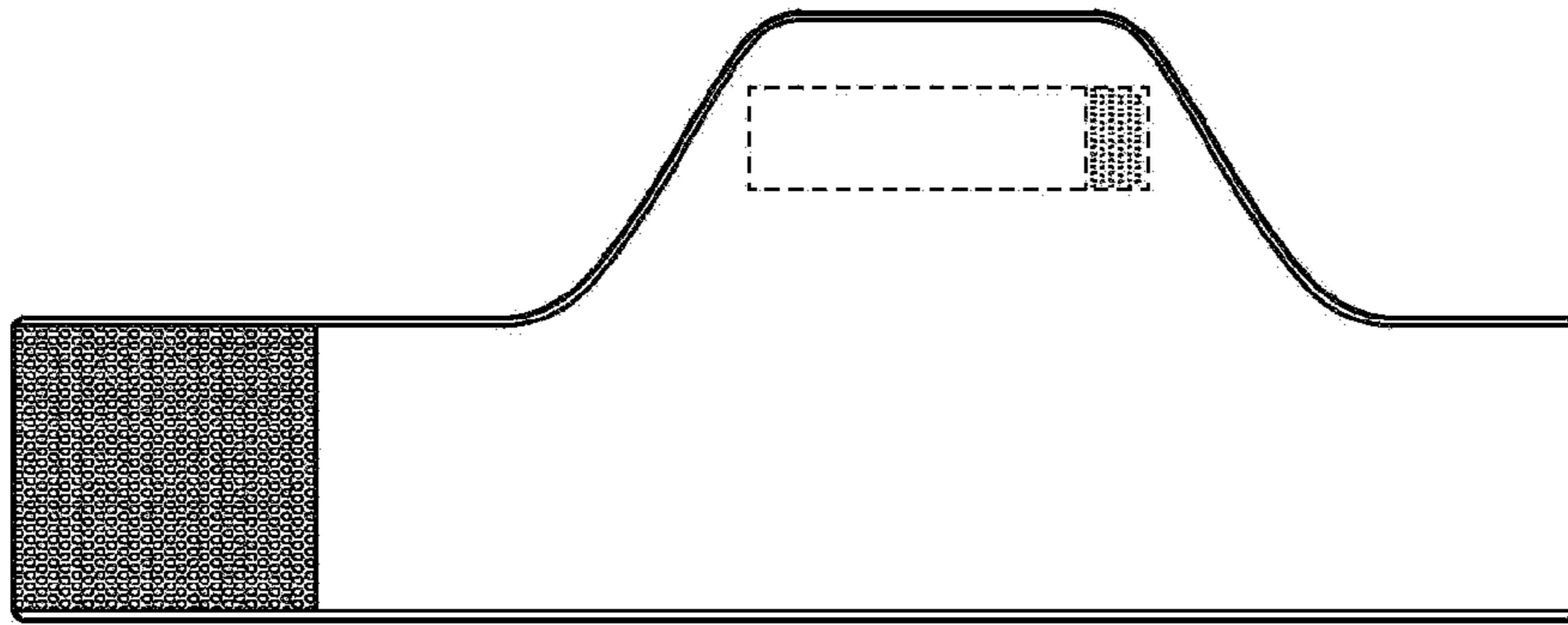


FIG. 5

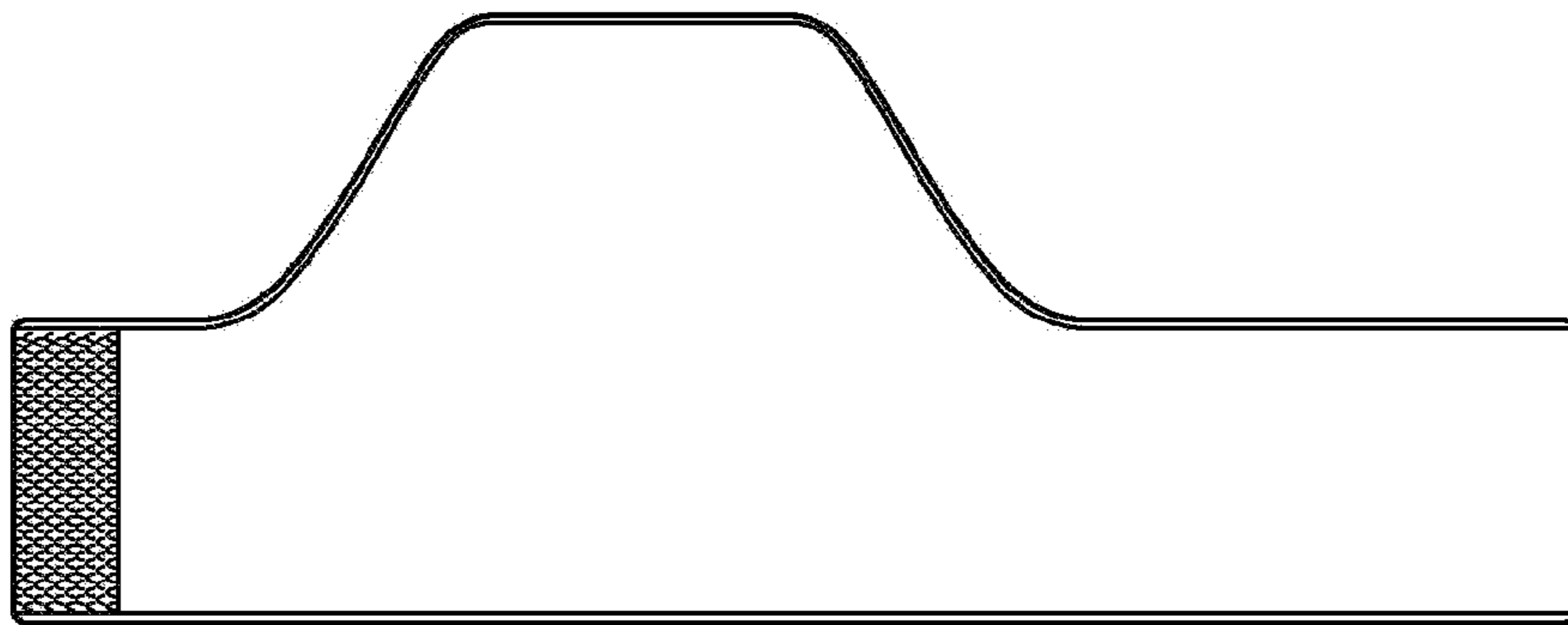


FIG. 6



FIG. 7



FIG. 8