



US00D773711S

(12) **United States Design Patent** (10) **Patent No.:** **US D773,711 S**
Behling et al. (45) **Date of Patent:** **** Dec. 6, 2016**

(54) **LIGHT SYSTEM**

(71) Applicant: **Apple Inc.**, Cupertino, CA (US)

(72) Inventors: **Stefan Behling**, London (GB); **David Summerfield**, London (GB); **David Nelson**, London (GB); **James McGrath**, Cupertino, CA (US); **Wolfgang Muller**, London (GB); **Krzysztof Szymanski**, London (GB); **Rafe Bertram**, London (GB); **Lorenzo Poli**, London (GB); **Bernd Richter**, Heubach (DE); **Robert Bridger**, Woodside, CA (US); **Jonathan P. Siegel**, San Francisco, CA (US); **Vasco Agnoli**, San Francisco, CA (US); **Casey Feeney**, Palo Alto, CA (US)

(73) Assignee: **Apple Inc.**, Cupertino, CA (US)

(**) Term: **14 Years**

(21) Appl. No.: **29/481,634**

(22) Filed: **Feb. 7, 2014**

(51) **LOC (10) Cl.** **26-05**

(52) **U.S. Cl.**
USPC **D26/74**

(58) **Field of Classification Search**
USPC D26/74, 24, 72, 75, 76, 78, 79, 81, 82, D26/88, 89, 91, 113, 118, 119, 120, 138, 141, D26/142
CPC F21V 21/04; F21V 21/041; F21V 7/005; F21Y 2111/002; F21S 8/026; F21S 8/02
See application file for complete search history.

(56) **References Cited**

U.S. PATENT DOCUMENTS

D359,374 S * 6/1995 Weinstock D26/80
D602,626 S * 10/2009 Santoro et al. D26/76
D626,267 S * 10/2010 Ng D26/76
D648,864 S 11/2011 Backus et al.

D655,442 S * 3/2012 Sabernig D26/88
D655,447 S * 3/2012 Sabernig D26/113
D659,853 S 5/2012 Backus et al.
D668,383 S * 10/2012 Schieffelin et al. D26/142
D671,258 S * 11/2012 Ferrier et al. D26/120
D696,439 S * 12/2013 He et al. D26/24
D696,801 S * 12/2013 He et al. D26/24
D713,069 S * 9/2014 Vaghani D26/24
D726,362 S * 4/2015 Kim et al. D26/120

(Continued)

OTHER PUBLICATIONS

Design U.S. Appl. No. 29/481,231, filed Feb. 3, 2014.
U.S. Appl. No. 14/175,256, filed Feb. 7, 2014.

Primary Examiner — Angela J Lee
(74) *Attorney, Agent, or Firm* — Sterne, Kessler, Goldstein & Fox P.L.L.C.

(57) **CLAIM**

The ornamental design for a light system, as shown and described.

DESCRIPTION

Exemplary uses of light systems according to the present invention are shown and described in U.S. patent application Ser. No. 14/175,756, filed Feb. 7, 2014, titled "Ceiling System," which is incorporated herein in its entirety by reference thereto.

FIG. 1 is a bottom front perspective view of a light system showing our new design; and,

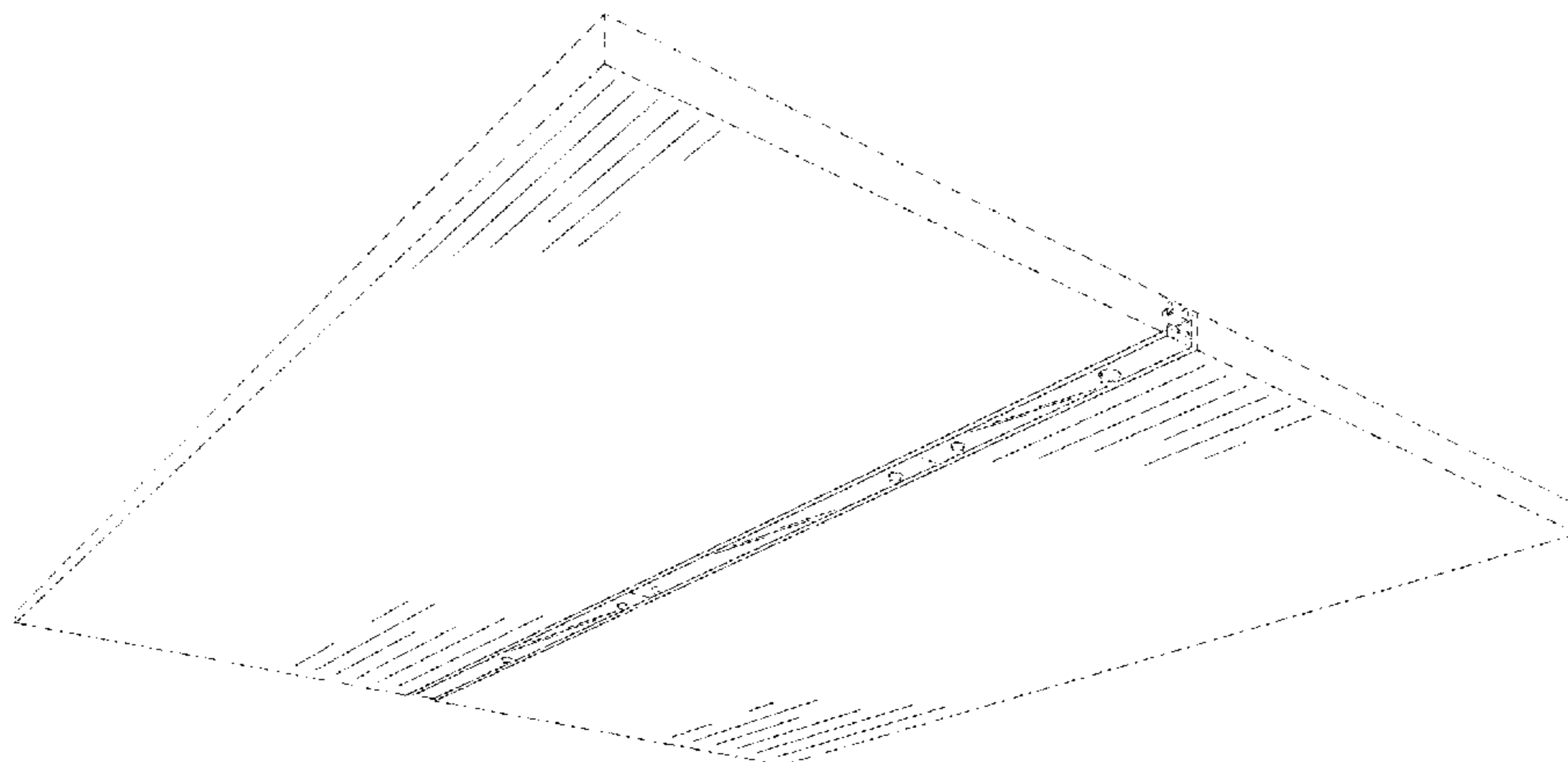
FIG. 2 is a bottom plan view thereof.

The broken lines in the Figures show portions of the light systems and environment that form no part of the claimed design.

The dot-dash lines in the Figures form no part of the claimed design and show unclaimed boundaries of claimed portions of the design in conjunction with the solid lines.

Portions of the light system that are not shown form no part of the claimed design.

1 Claim, 2 Drawing Sheets



(56)

References Cited

U.S. PATENT DOCUMENTS

D732,225 S * 6/2015 Grandsart et al. D26/75
2012/0096777 A1 4/2012 Backus et al.
2014/0055991 A1* 2/2014 McCanless et al. 362/235

* cited by examiner

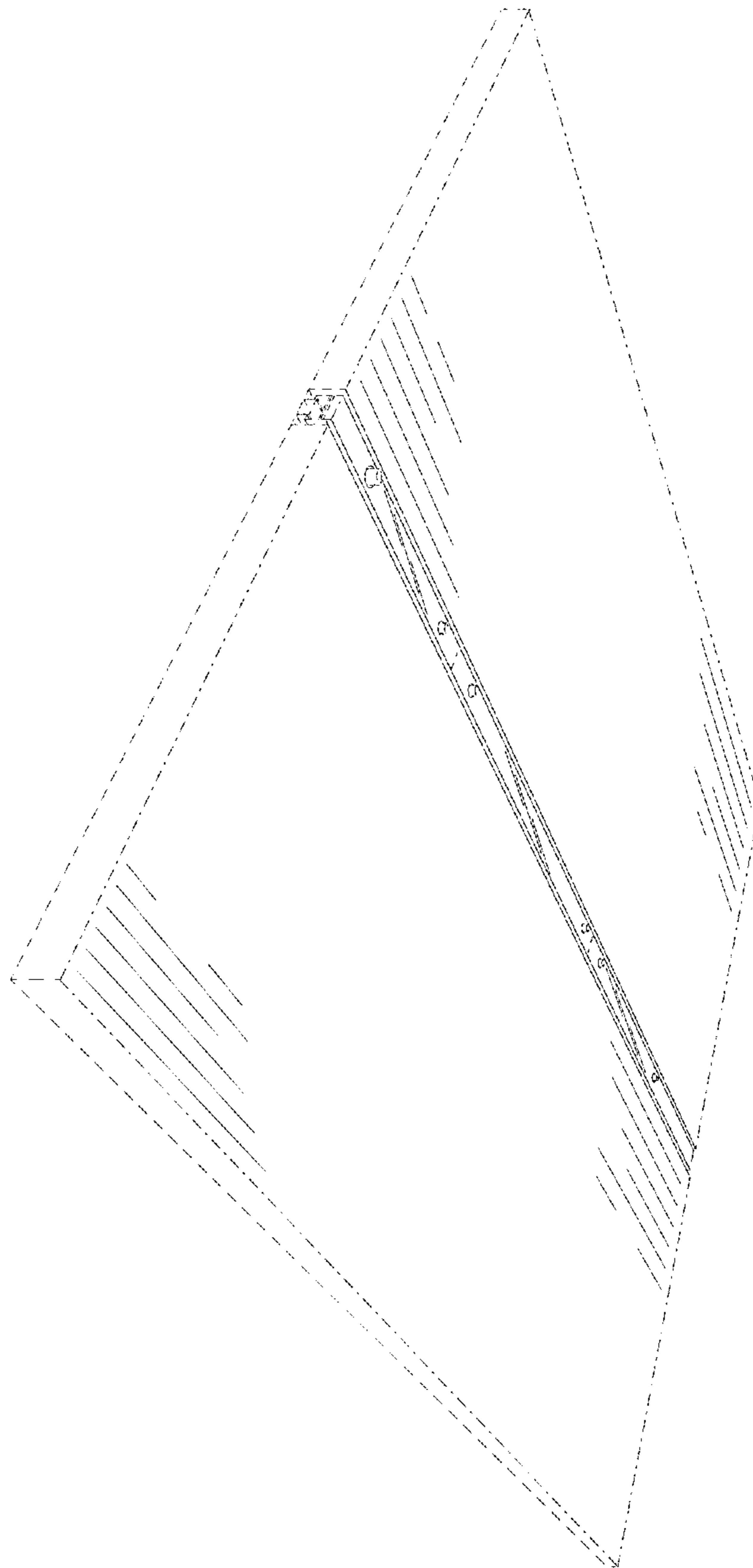


FIG. 1

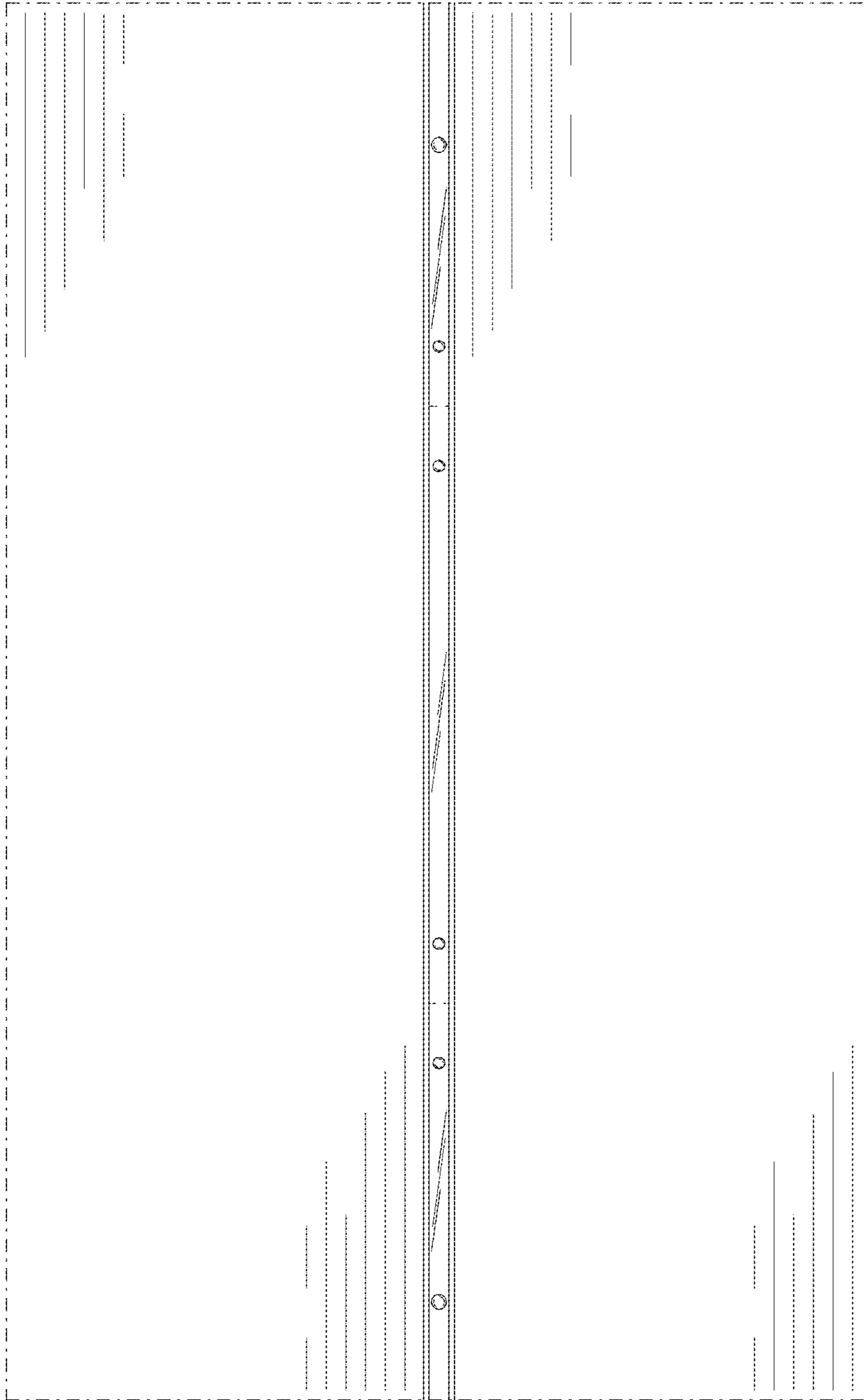


FIG. 2