

US00D764969S

(12) **United States Design Patent** (10) **Patent No.:** **US D764,969 S**
Kalliontzis (45) **Date of Patent:** **** Aug. 30, 2016**

(54) **SEED PROPAGATION FRAME** D282,893 S * 3/1986 Daenen D7/676
D289,364 S 4/1987 Bass
4,674,415 A * 6/1987 Smith A47B 13/06
108/150
(71) Applicant: **Daniel Patrick Stavros Kalliontzis,**
Frankfurt (DE) D458,097 S 6/2002 de la Guardia
7,267,031 B1 9/2007 Burton et al.
(72) Inventor: **Daniel Patrick Stavros Kalliontzis,**
Frankfurt (DE) D672,213 S * 12/2012 Abrams D7/675
D675,888 S * 2/2013 Cline D7/675
D732,421 S * 6/2015 Cordova D11/164
9,066,474 B2 6/2015 Klemm

(**) Term: **15 Years**

(21) Appl. No.: **29/559,366**

(22) Filed: **Mar. 28, 2016**

(51) **LOC (10) Cl.** **11-02**

(52) **U.S. Cl.**
USPC **D11/143**

(58) **Field of Classification Search**
USPC D6/403-405, 556-558, 683;
D11/143-156, 164; D7/672, 675, 676,
D7/677

CPC A01G 9/02; A01G 9/021; A01G 9/022;
A01G 9/023; A01G 9/024; A01G 9/028;
A01G 9/04; A01G 9/042; A01G 9/10;
A01G 9/12

See application file for complete search history.

(56) **References Cited**

U.S. PATENT DOCUMENTS

1,499,165 A * 6/1924 France A01G 9/02
206/423
2,497,280 A * 2/1950 Stier A47J 29/00
249/117
2,930,162 A 3/1960 Mulford
D226,530 S * 3/1973 Carasso D7/672
4,337,678 A 7/1982 Mumford
4,414,865 A 11/1983 Brooks
D276,691 S 12/1984 Nielson
D277,160 S 1/1985 Antone

* cited by examiner

Primary Examiner — Elizabeth Albert

(74) *Attorney, Agent, or Firm* — Kintner IP, LLC; Mary Frances Ludwig

(57) **CLAIM**

The ornamental design for a seed propagation frame, as shown and described.

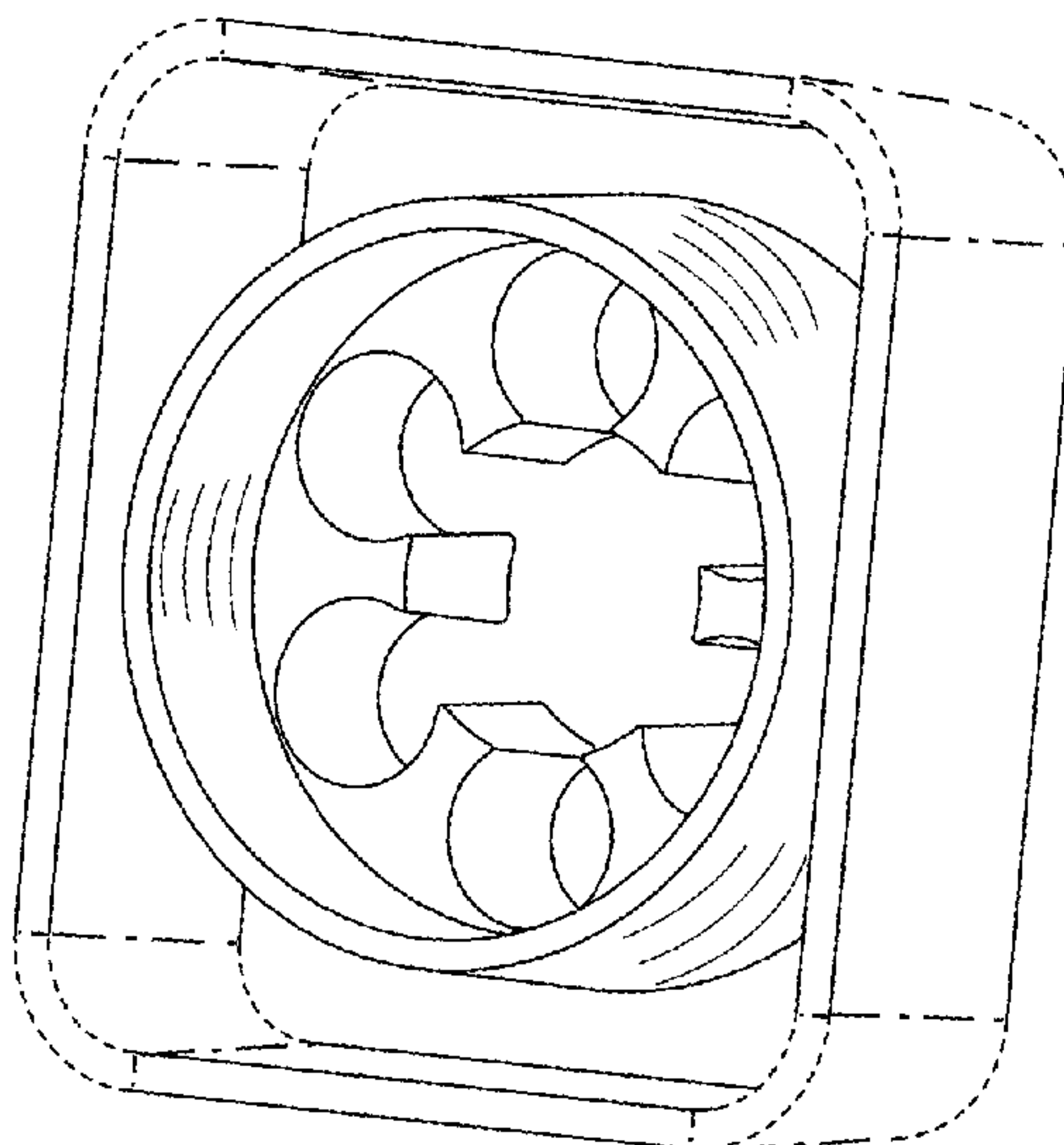
DESCRIPTION

FIG. 1 is a front perspective view of a seed propagation frame showing my new design;
FIG. 2 is a rear perspective view thereof;
FIG. 3 is a top plan view thereof;
FIG. 4 is a left side elevation view thereof, the right side elevation view being a mirror image;
FIG. 5 is a bottom plan view thereof; and,
FIG. 6 is a reduced scale front perspective view of the design of FIG. 1 in use.

The long and short broken lines represent the bounds of the claimed design and form no part thereof; the evenly spaced broken lines show portions that form no part of the claimed design.

My seed propagation frame is intended to support a seed partially submerged in water for purposes of propagation.

1 Claim, 3 Drawing Sheets



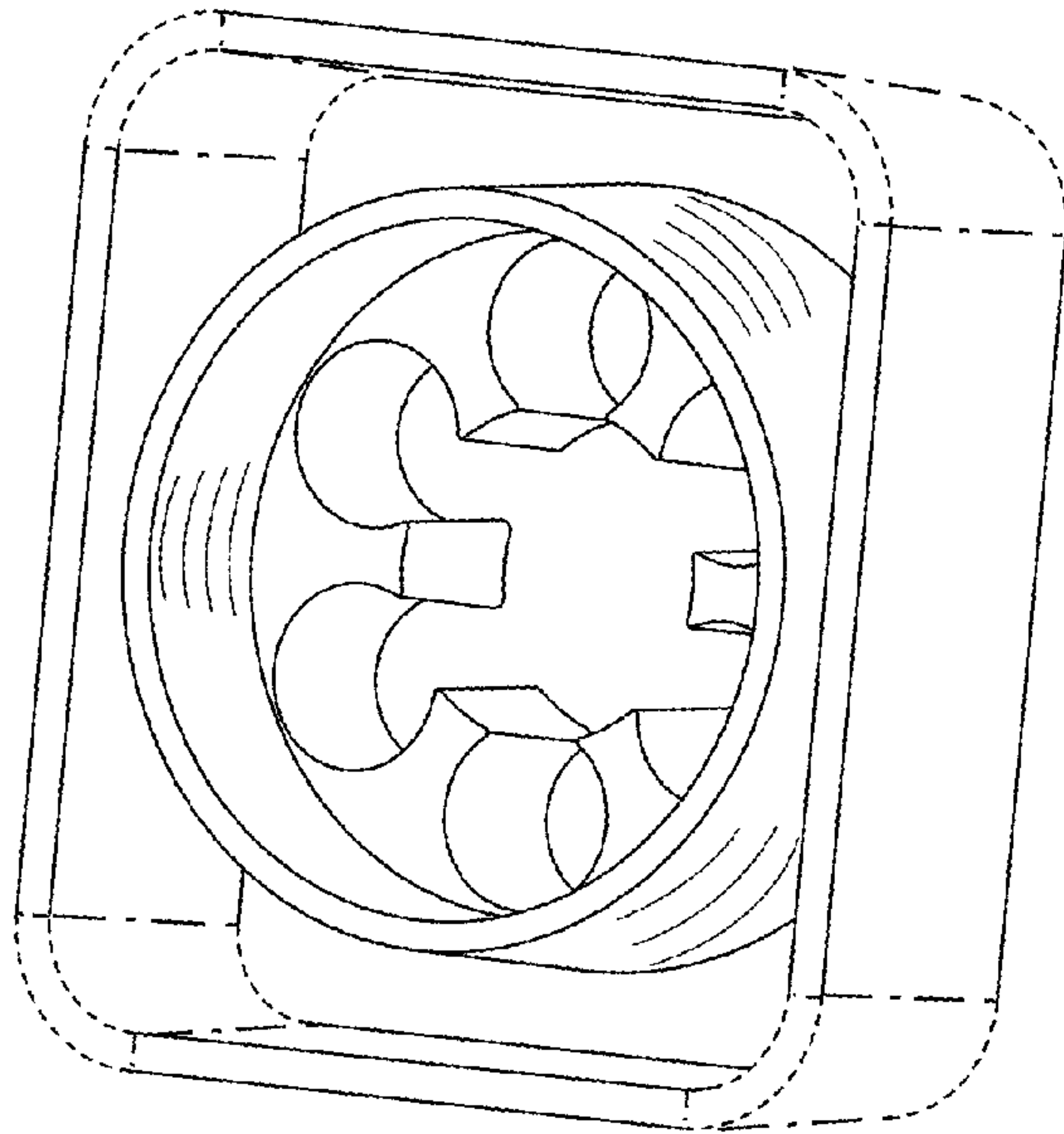


FIG. 1

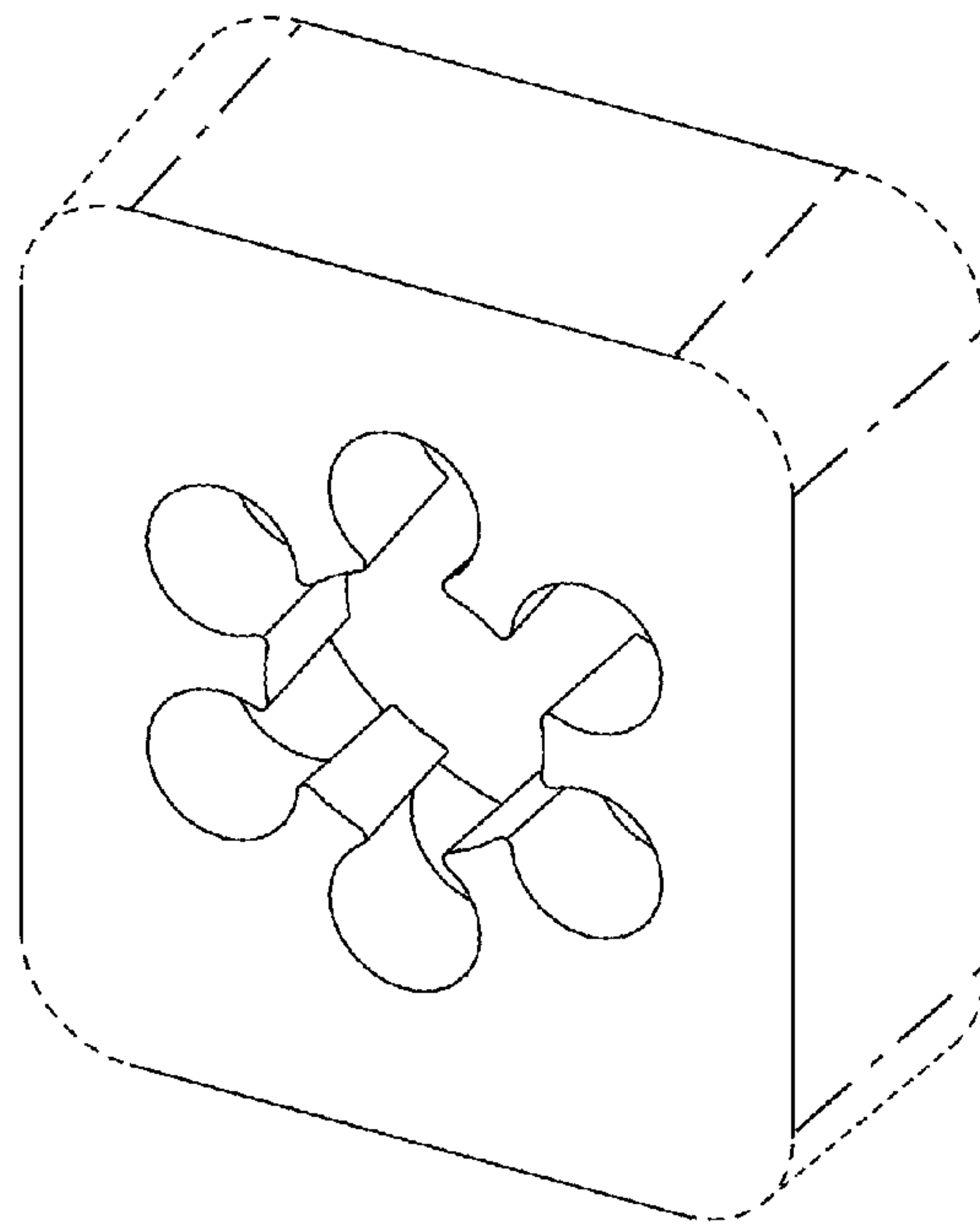


FIG. 2




FIG. 4




FIG. 3




FIG. 5

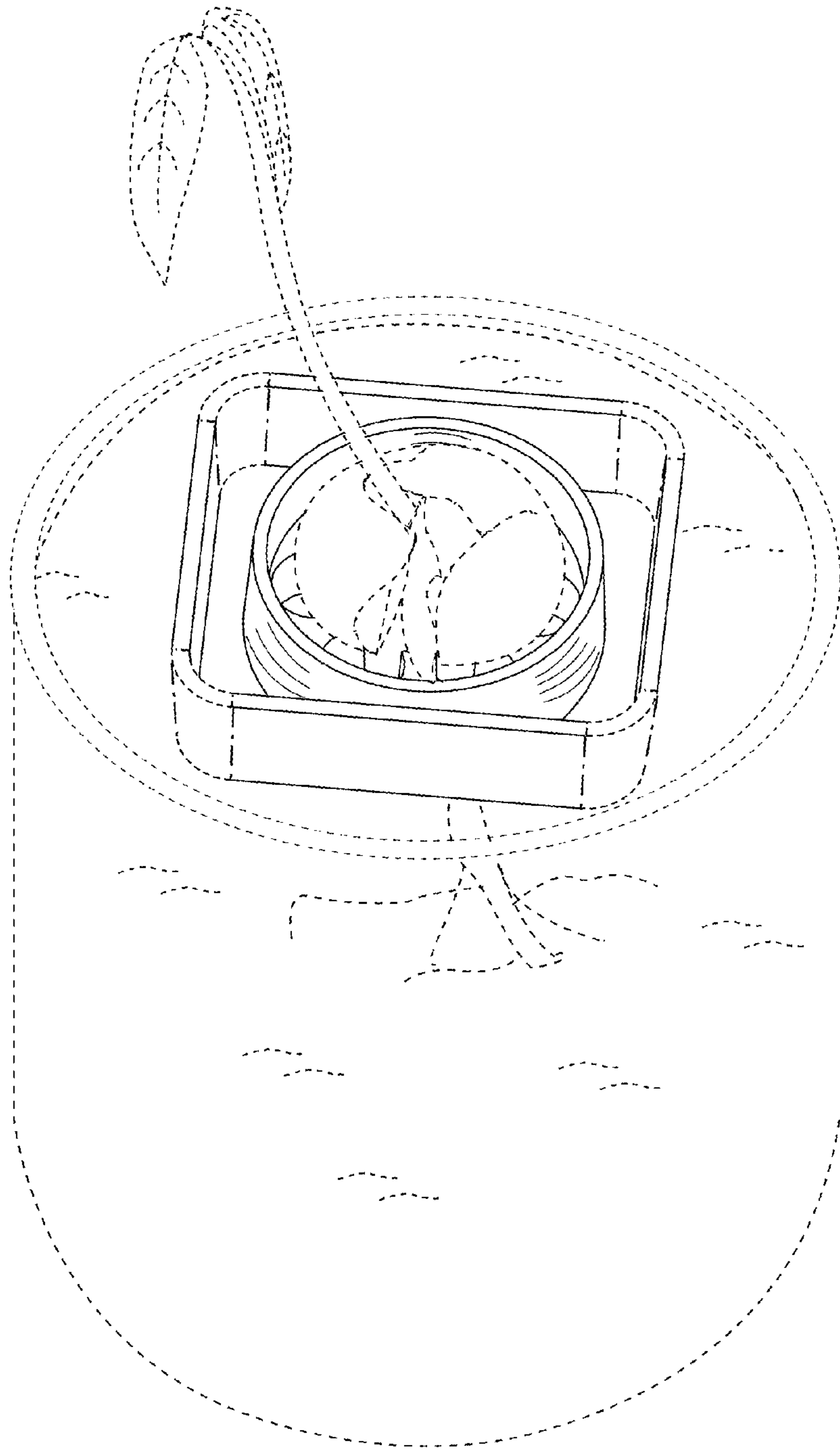


FIG. 6