



US00D761009S

(12) **United States Design Patent**
Jewell et al.

(10) **Patent No.:** **US D761,009 S**
(45) **Date of Patent:** **** Jul. 12, 2016**

- (54) **MEDICATION CARRIER**
- (71) Applicants: **Marlene K. Jewell**, Myrtle Beach, SC (US); **Matthew J. Jewell**, Myrtle Beach, SC (US)
- (72) Inventors: **Marlene K. Jewell**, Myrtle Beach, SC (US); **Matthew J. Jewell**, Myrtle Beach, SC (US)
- (**) Term: **14 Years**
- (21) Appl. No.: **29/474,837**
- (22) Filed: **Feb. 26, 2015**
- (51) **LOC (10) Cl.** **03-01**
- (52) **U.S. Cl.**
USPC **D3/203.3**
- (58) **Field of Classification Search**
USPC D3/201, 203.1, 203.2, 203.3, 203.6, D3/203.8; D9/759, 420, 421, 757
CPC B65D 75/327; B65D 25/04; A61J 7/04
See application file for complete search history.

(56) **References Cited**

U.S. PATENT DOCUMENTS

- 2,492,864 A * 12/1949 Hermani B65D 43/164
206/540
- D227,552 S * 7/1973 Bridges D3/203.3
- 4,372,445 A * 2/1983 Keffeler B65D 21/0204
206/532
- D271,081 S * 10/1983 Noble D3/203.3
- 4,735,318 A * 4/1988 Keffeler A61J 1/03
206/532
- D298,803 S * 12/1988 Ebling D3/203.3
- D304,905 S * 12/1989 Zimmerman D3/203.3
- D309,527 S * 7/1990 Singer D24/229
- D337,725 S * 7/1993 Bunin D3/203.3
- D415,958 S * 11/1999 Noble D3/203.3
- D418,288 S * 1/2000 Priebe D3/201
- D466,801 S * 12/2002 Holland D3/203.3
- D522,742 S * 6/2006 Priebe D3/203.3
- D541,039 S * 4/2007 Stugelmeyer D3/203.3
- 7,387,207 B2 * 6/2008 Priebe A61J 1/03
206/532
- D576,787 S * 9/2008 Fulmer Mason D3/203.3
- D587,005 S * 2/2009 Gardner D3/203.3
- 7,494,012 B1 * 2/2009 Priebe A61J 1/03
206/1.5

- D612,894 S * 3/2010 Evans D21/392
- 7,793,785 B2 * 9/2010 Keffeler A61J 1/03
206/532
- D665,571 S * 8/2012 Tello D3/203.2
- 8,381,911 B2 * 2/2013 Buchner A61J 7/04
206/530
- D684,355 S * 6/2013 Priebe D3/203.3
- D691,366 S * 10/2013 Muncy D3/203.3
- D695,512 S * 12/2013 Priebe D3/203.3
- D696,007 S * 12/2013 Priebe D3/203.3
- D696,008 S * 12/2013 Priebe D3/203.3
- D696,010 S * 12/2013 Priebe D3/203.3
- D696,856 S * 1/2014 Priebe D3/203.3
- D697,303 S * 1/2014 Priebe D3/203.3
- D698,141 S * 1/2014 Priebe D3/203.3
- D698,540 S * 2/2014 Priebe D3/203.3
- D703,943 S * 5/2014 Priebe D3/203.3
- D709,282 S * 7/2014 Priebe D3/203.3
- D727,011 S * 4/2015 Priebe D3/203.3
- D747,869 S * 1/2016 Priebe D3/203.3
- 2004/0089581 A1 * 5/2004 Dienst B65D 83/0445
206/538
- 2005/0218031 A1 * 10/2005 Murphy B65D 21/0204
206/538
- 2010/0044270 A1 * 2/2010 Noble B65D 83/04
206/538
- 2010/0147735 A1 * 6/2010 Musgray A61J 7/047
206/538
- 2014/0251861 A1 * 9/2014 Priebe A61J 1/03
206/534

(Continued)

Primary Examiner — John Windmuller
Assistant Examiner — Steven Czyz
(74) *Attorney, Agent, or Firm* — Paul R. Martin

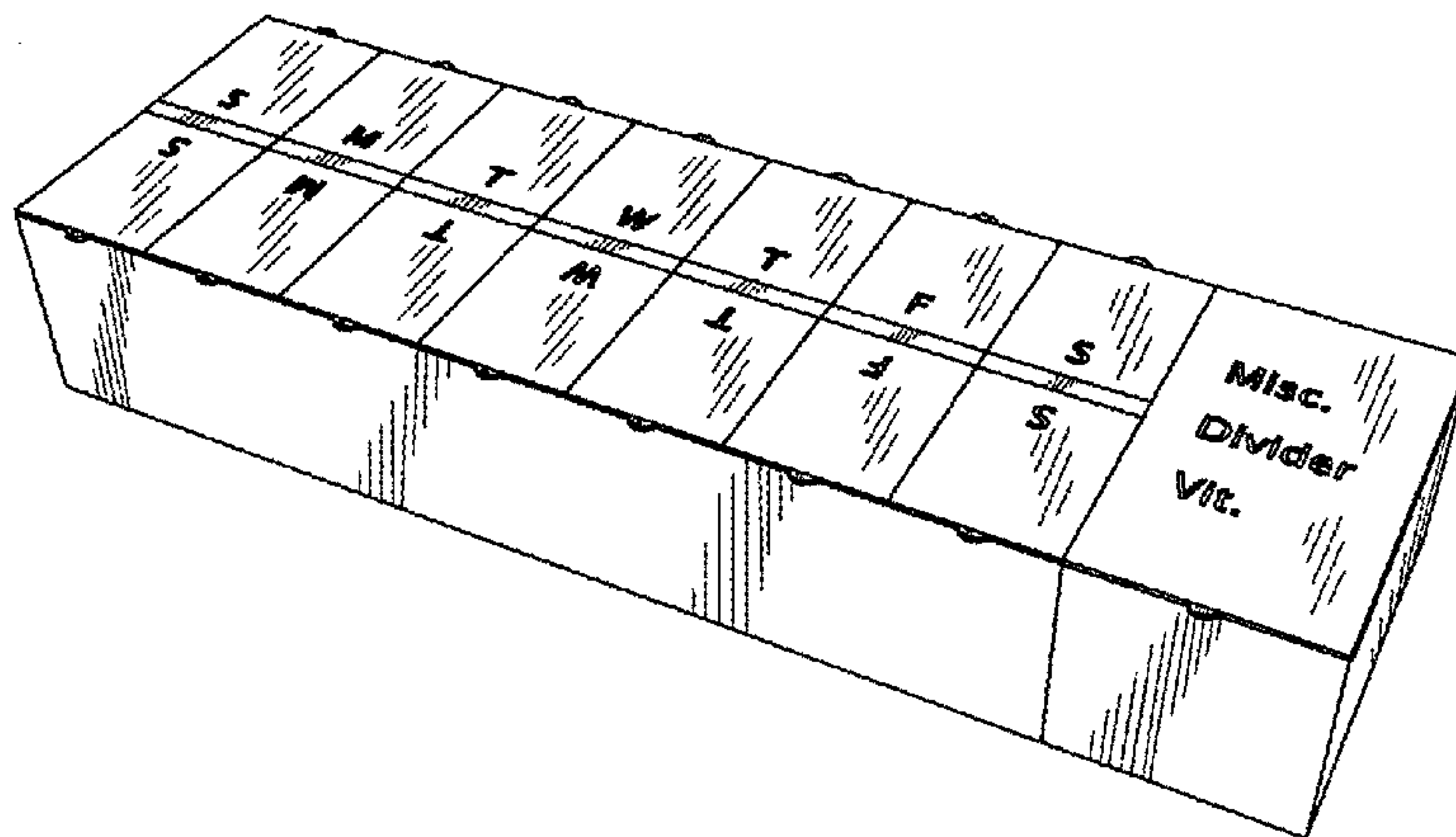
(57) **CLAIM**

The ornamental design for a medication container, as shown and described.

DESCRIPTION

FIG. 1 is a perspective view of the medication carrier of our new design.
FIG. 2 is a top plan view thereof.
FIG. 3 is a bottom plan view thereof.
FIG. 4 is a front elevational view thereof.
FIG. 5 is a rear elevational view thereof.
FIG. 6 is a right side elevational view thereof; and,
FIG. 7 is a left side elevational view thereof.

1 Claim, 3 Drawing Sheets



US D761,009 S

Page 2

(56)

References Cited

U.S. PATENT DOCUMENTS

2014/0251862 A1*	9/2014	Priebe	A61J 1/03 206/534	2015/0209226 A1*	7/2015	Priebe	B65D 43/22 206/538
2014/0251863 A1*	9/2014	Priebe	A61J 1/03 206/534	2015/0257980 A1*	9/2015	Fung	A61J 7/04 700/242
				2015/0366753 A1*	12/2015	Ryan	A61J 1/03 206/570

* cited by examiner

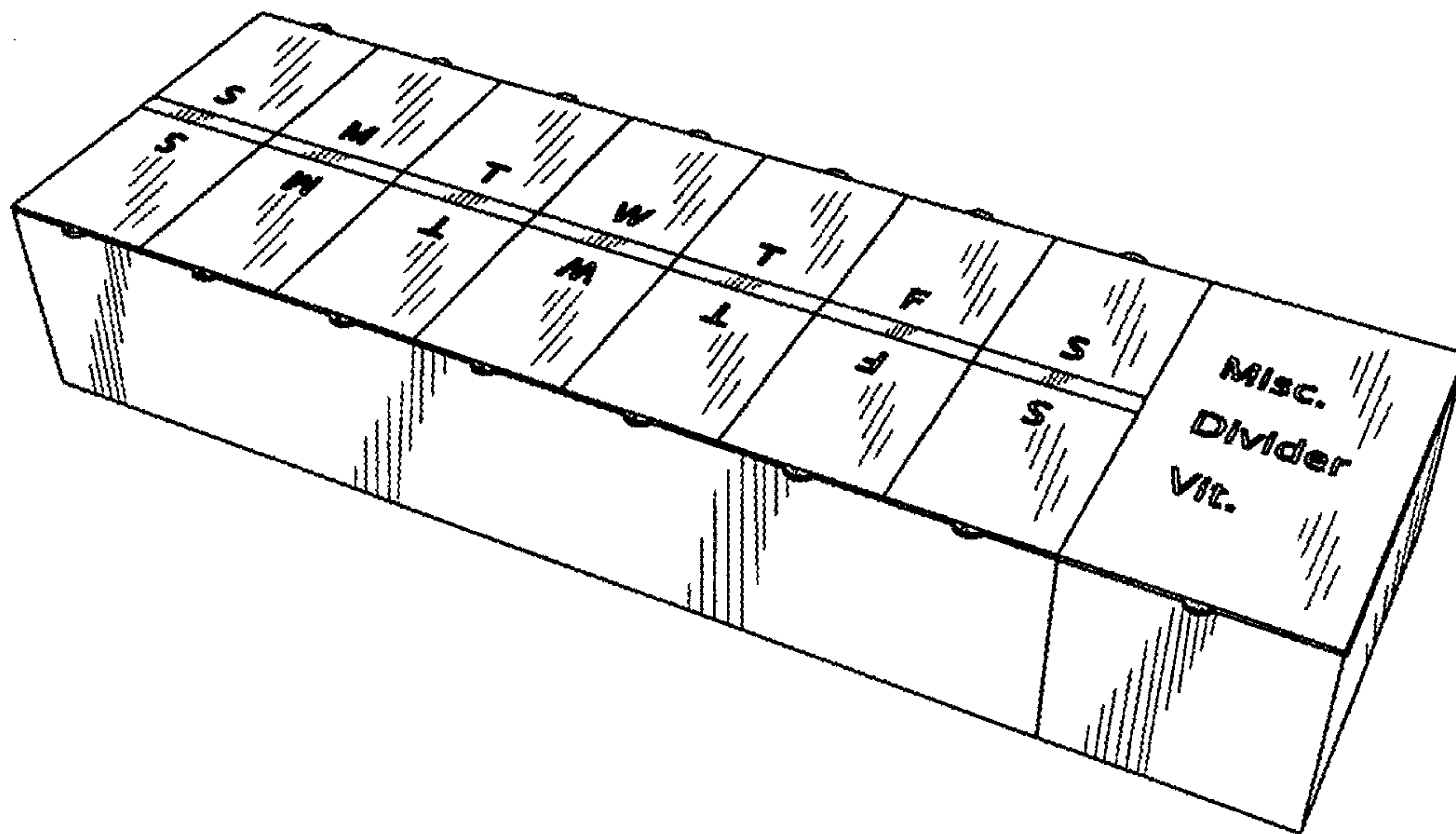


FIG. 1













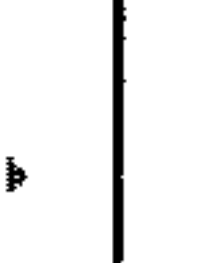

 S	 M	 T	 W	 T	 F	 S	Misc. Divider Vlt.
 S	 M	 T	 W	 T	 F	 S	

FIG. 2

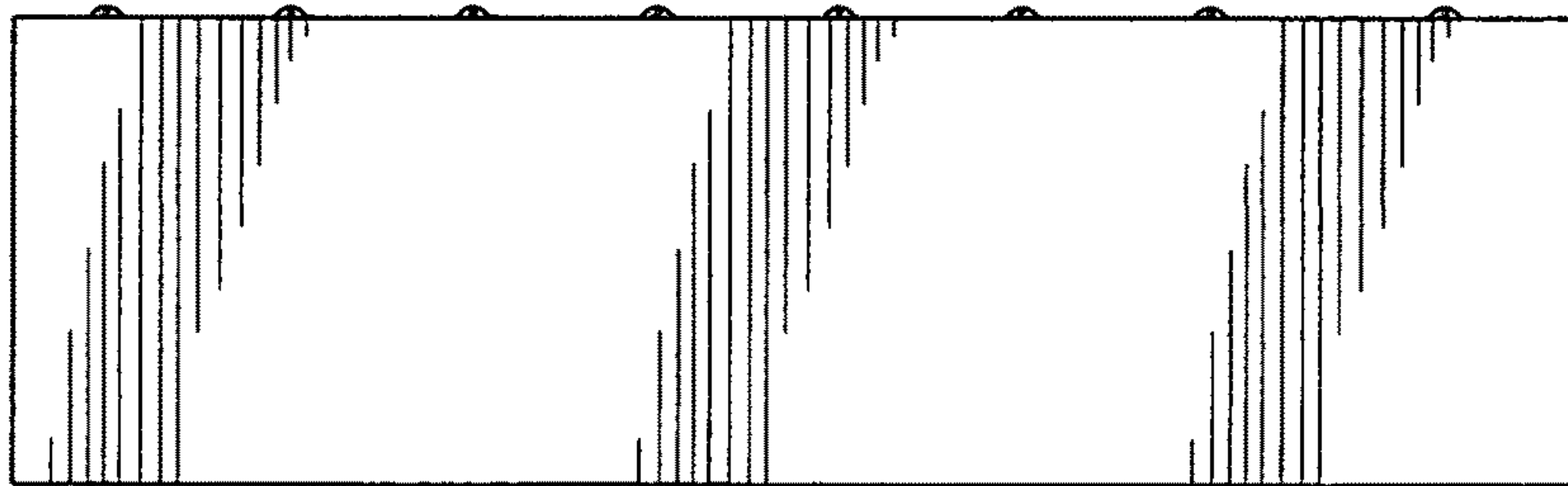


FIG. 3

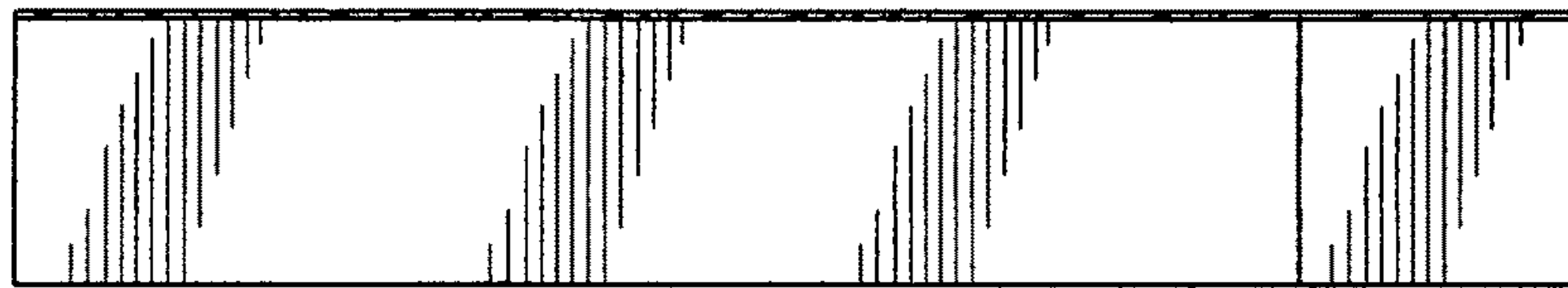


FIG. 4

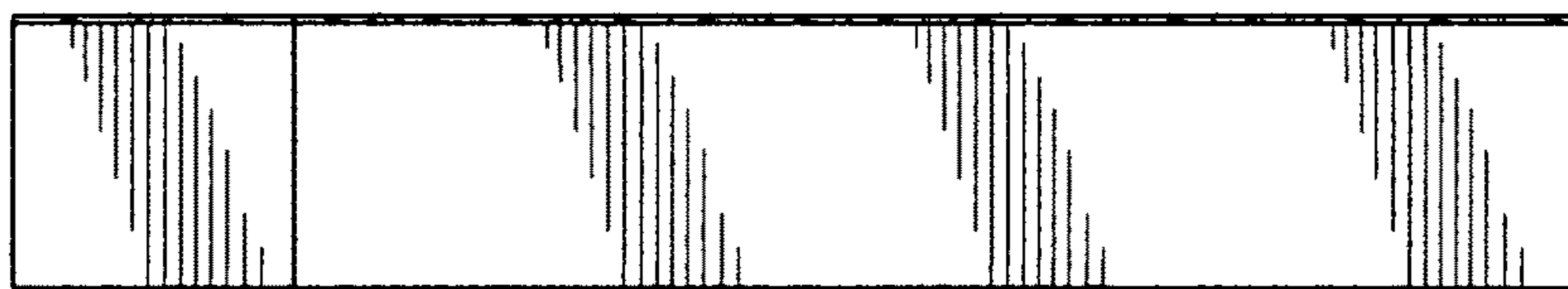


FIG. 5

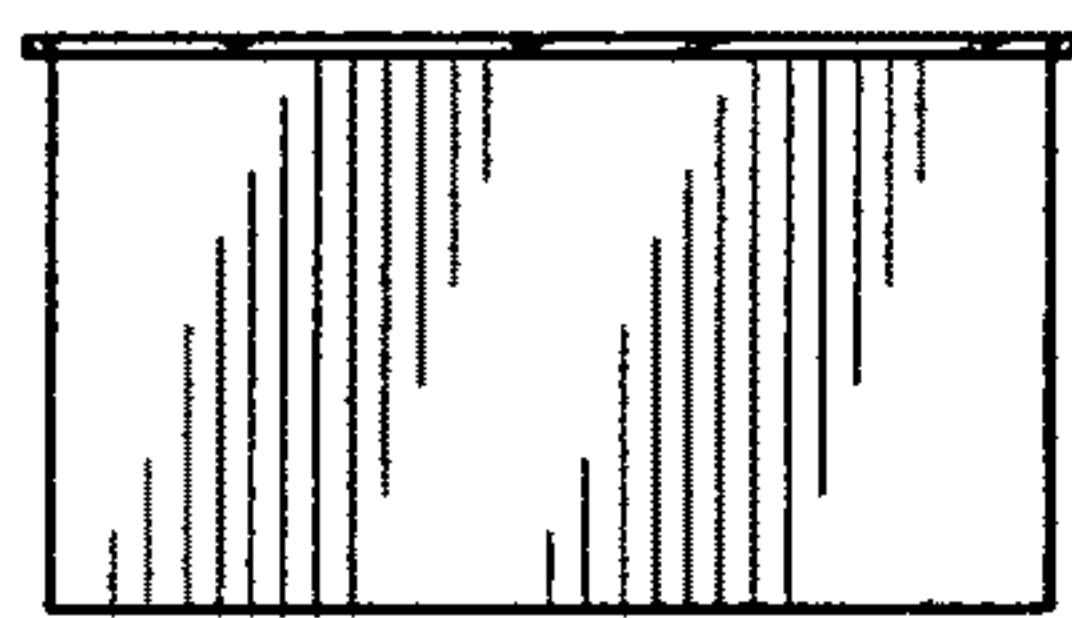


FIG. 6




FIG. 7