



US00D756012S

(12) **United States Design Patent**  
**Yu Shu**

(10) **Patent No.:** **US D756,012 S**  
(45) **Date of Patent:** **\*\* May 10, 2016**

(54) **PIVOTING LIGHT FIXTURE**

(71) Applicant: **Hella KGaA Hueck & Co.**, Lippstadt (DE)

(72) Inventor: **Tsai Yu Shu**, Anping District (TW)

(73) Assignee: **HELLA KGAA HUECK & CO.** (DE)

(\*\*) Term: **14 Years**

(21) Appl. No.: **29/474,202**

(22) Filed: **Jul. 10, 2014**

(30) **Foreign Application Priority Data**

Jan. 14, 2014 (EM) ..... 001398820

(51) **LOC (10) Cl.** ..... **26-03**

(52) **U.S. Cl.**  
USPC ..... **D26/63**

(58) **Field of Classification Search**  
USPC ..... D26/1, 24, 61, 63, 65, 85, 92  
CPC ..... F21V 21/14; F21V 15/01; F21V 14/02;  
F21V 21/30; F21V 21/00; F21V 14/00;  
F21S 8/00; F21S 8/003; F21S 8/043; F21Y  
2105/001

See application file for complete search history.

(56) **References Cited**

**U.S. PATENT DOCUMENTS**

D370,070 S \* 5/1996 Kay ..... D26/63  
D414,579 S \* 9/1999 Denison et al. .... D26/63

D417,519 S \* 12/1999 Cutler ..... D26/63  
D427,696 S \* 7/2000 Scott et al. .... D26/28  
D435,925 S \* 1/2001 Hiller et al. .... D26/63  
D507,668 S \* 7/2005 Kwong ..... D26/63  
D574,532 S \* 8/2008 Lee et al. .... D26/63  
D590,979 S \* 4/2009 Mullen ..... D26/63  
D625,871 S \* 10/2010 Huang ..... D26/63  
D659,871 S \* 5/2012 Lee et al. .... D26/63  
D667,981 S \* 9/2012 Connolly et al. .... D26/63  
D698,477 S \* 1/2014 Korpi ..... D26/63  
D723,726 S \* 3/2015 Reed et al. .... D26/63

\* cited by examiner

*Primary Examiner* — Brian N Vinson

(74) *Attorney, Agent, or Firm* — Husch Blackwell LLP


(57) **CLAIM**

I claim the ornamental design for a pivoting light fixture, as shown and described.

**DESCRIPTION**

FIG. 1 is a front elevation view of pivoting light fixture according to my new design;  
FIG. 2 is a perspective view thereof;  
FIG. 3 is a left side elevation view thereof;  
FIG. 4 is a right side elevation view thereof;  
FIG. 5 is a bottom plan view thereof;  
FIG. 6 is a top plan view thereof; and,  
FIG. 7 is a rear elevation view thereof.  
The broken line disclosure represents a portion of the fixture which forms no part of the claimed design.

**1 Claim, 2 Drawing Sheets**






FIG. 1




FIG. 2