



US00D754113S

(12) **United States Design Patent**  
**Weng et al.**

(10) **Patent No.:** **US D754,113 S**  
(45) **Date of Patent:** **\*\* Apr. 19, 2016**

(54) **MOBILE PHONE LEATHER SHEATH**

(56) **References Cited**

(71) Applicant: **Huizhou TCL Mobile Communication Co., Ltd.**, Huizhou, Guangdong Province (CN)

U.S. PATENT DOCUMENTS

(72) Inventors: **Jie Weng**, Huizhou (CN); **Cheolwoo Park**, Huizhou (CN); **Guoxing Wang**, Huizhou (CN); **Weihong Chen**, Huizhou (CN)

4,840,288	A *	6/1989	Lunderman et al.	220/817
D550,961	S *	9/2007	Eskandry	D3/303
D582,405	S *	12/2008	Andre et al.	D3/299
D641,348	S *	7/2011	Kim et al.	D14/250
D652,829	S *	1/2012	Kim et al.	D14/250
D657,354	S *	4/2012	Kim	D14/250
D678,260	S *	3/2013	Bau	D14/250
D704,181	S *	5/2014	Stevinson	D14/250
D705,783	S *	5/2014	Weng	D14/440
D706,270	S *	6/2014	Akana et al.	D14/440
D708,172	S *	7/2014	Ryu et al.	D14/250
D712,393	S *	9/2014	Kim et al.	D14/250
D723,020	S *	2/2015	Kim et al.	D14/250
2003/0150756	A1 *	8/2003	Kajiya	206/320
2014/0166505	A1 *	6/2014	Yu et al.	206/37
2014/0262934	A1 *	9/2014	Fathollahi et al.	206/774
2015/0024812	A1 *	1/2015	Xie et al.	455/575.8

(73) Assignee: **HUIZHOU TCL MOBILE COMMUNICATION CO., LTD.**, Huizhou, Guangdong Province (CN)

(\*\*) Term: **14 Years**

\* cited by examiner

(21) Appl. No.: **29/458,612**

*Primary Examiner* — Carla Jobe Wright

(22) Filed: **Jun. 20, 2013**

(74) *Attorney, Agent, or Firm* — Cheng-Ju Chiang

(30) **Foreign Application Priority Data**

(57) **CLAIM**

Apr. 11, 2013 (CN) ..... 2013 3 0108949

The ornamental design for a mobile phone leather sheath, as shown and described.

(51) **LOC (10) Cl.** ..... **14-03**

**DESCRIPTION**

(52) **U.S. Cl.**  
USPC ..... **D14/250**

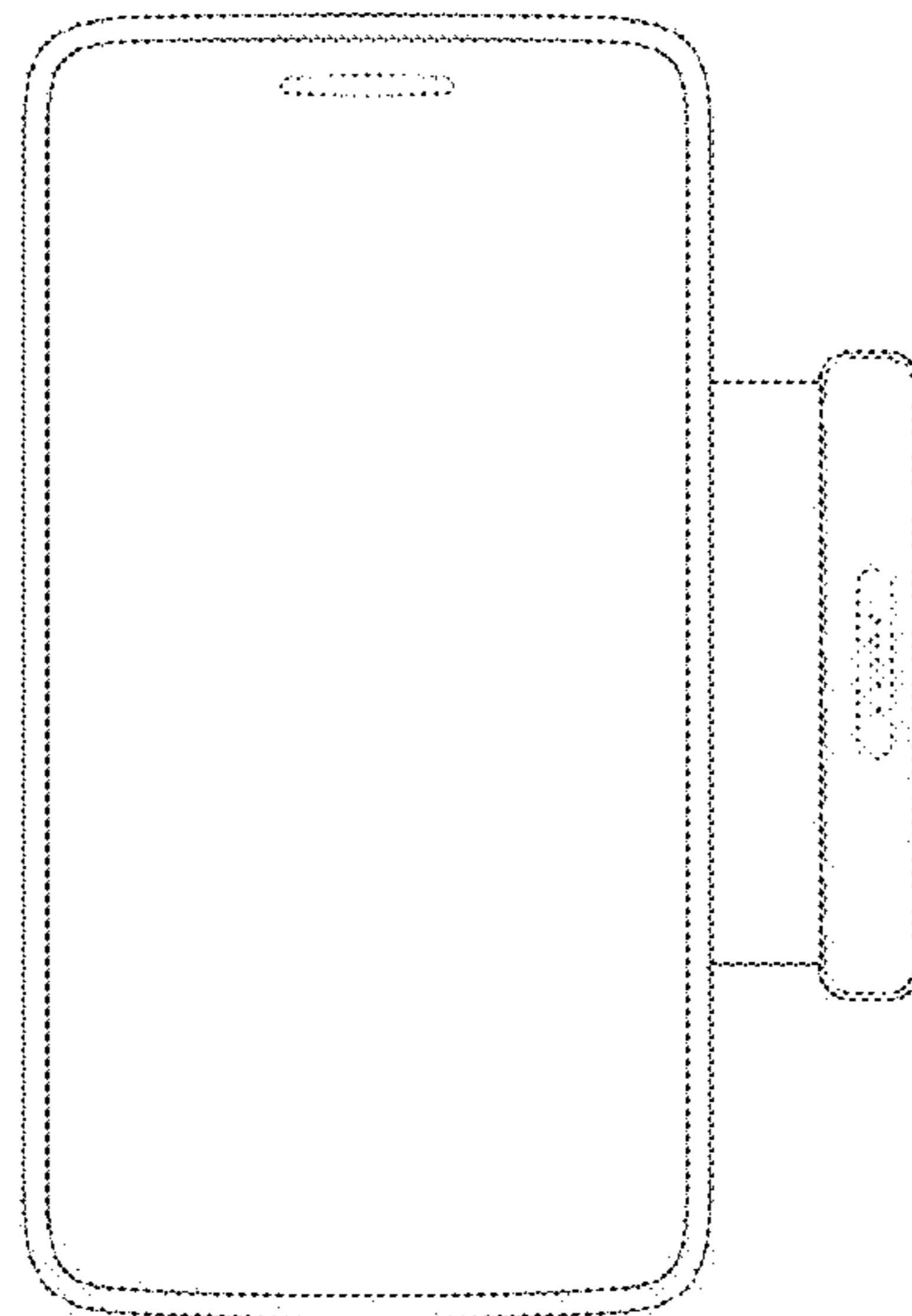
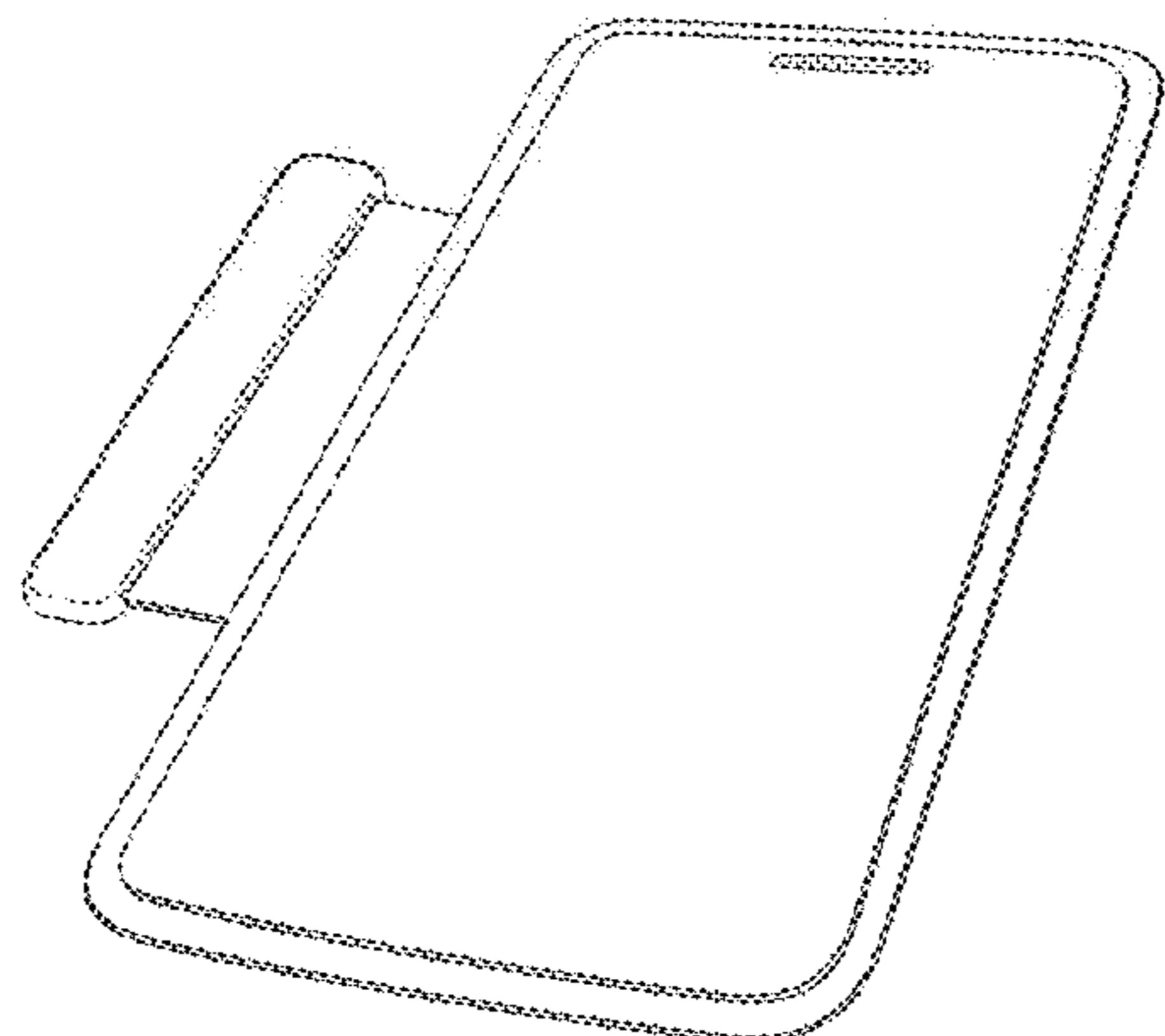
FIG. 1 is a front, bottom and right perspective view of a mobile phone leather sheath showing our new design; FIG. 2 is a front elevational view thereof; FIG. 3 is a rear elevational view thereof; FIG. 4 is a left side elevational view thereof; FIG. 5 is a right side elevational view thereof; and, FIG. 6 is a top plan view thereof, the bottom view being a mirror image of FIG. 6.

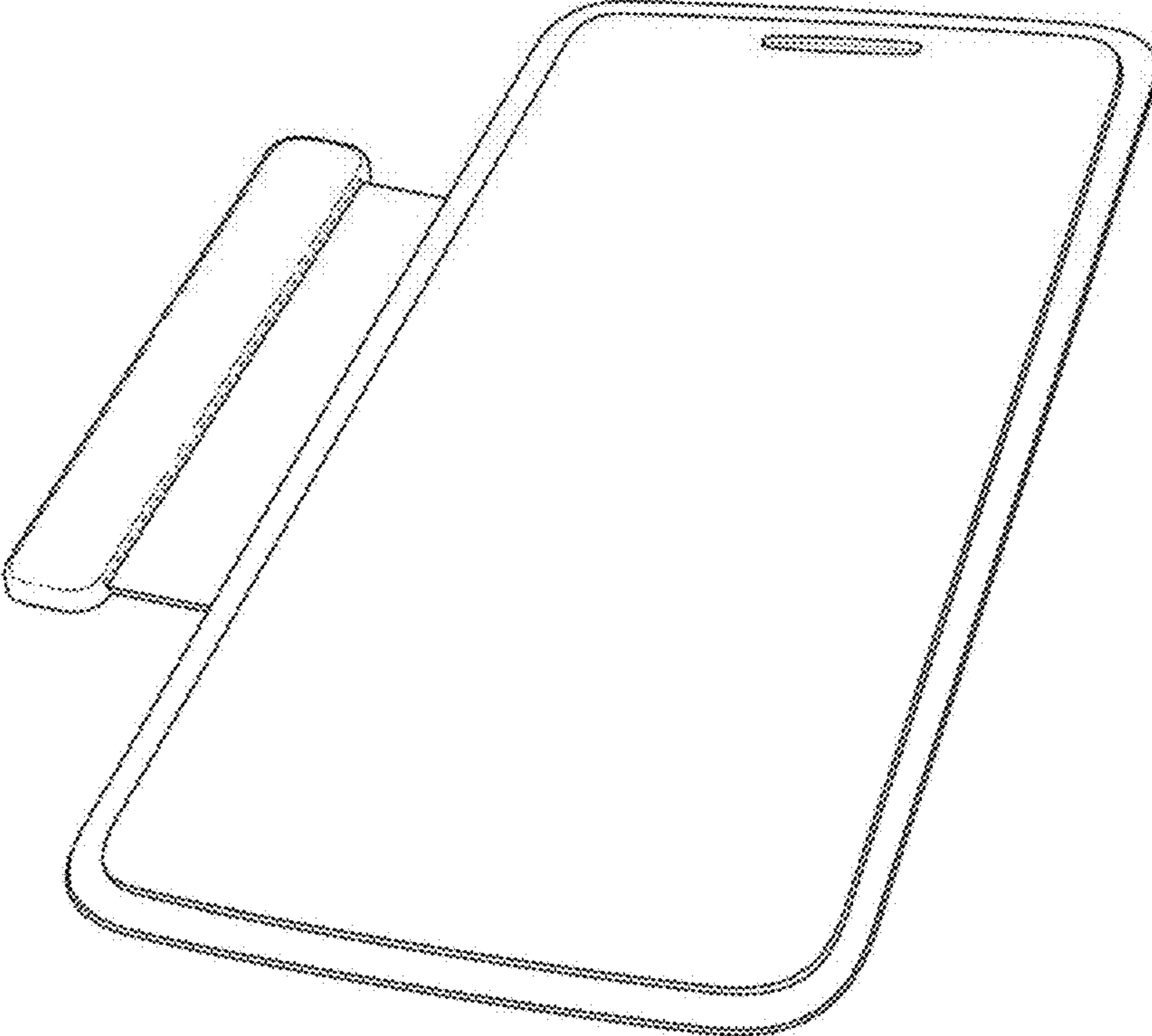
(58) **Field of Classification Search**  
USPC ..... D14/238.1, 248, 250, 251–253, 440, D14/447, 496; D13/103, 107–108, 119; D3/201, 218, 247, 269, 273, 301, 303  
CPC ..... A45C 1/06; A45C 3/02; A45C 11/00; A45C 11/18; A45C 13/02; A45C 2011/002; A45F 5/02; A45F 2005/026; A45F 2200/0525; A45F 2200/0516; H01K 7/00; H04B 1/3888; H04M 1/0283

The dot-dash broken line in FIG. 3 represents a boundary of the claimed design. The dash-dash broken lines depict environmental subject matter that forms no part of the claimed design. The broken lines form no part of the claimed design.

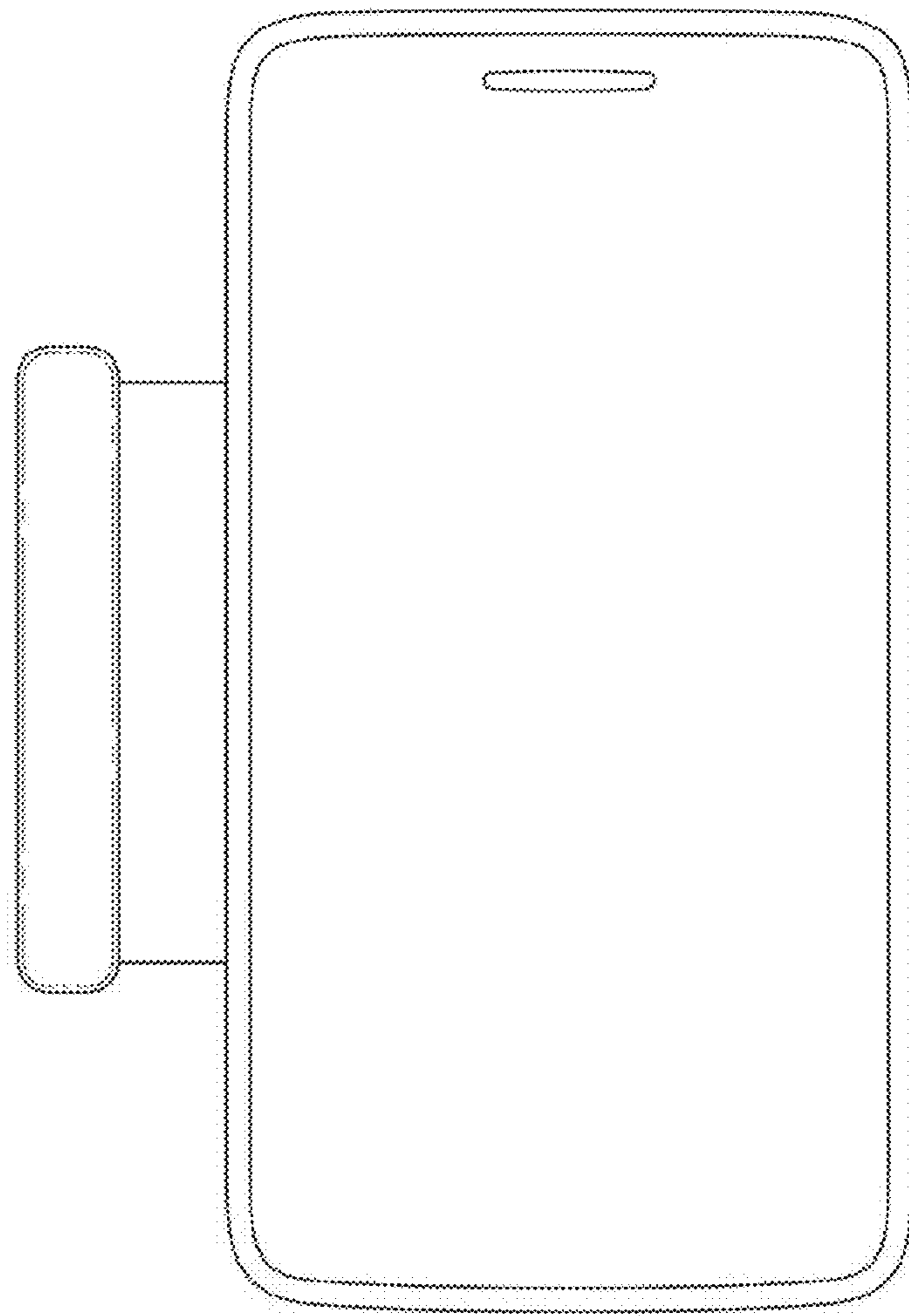
See application file for complete search history.

**1 Claim, 6 Drawing Sheets**

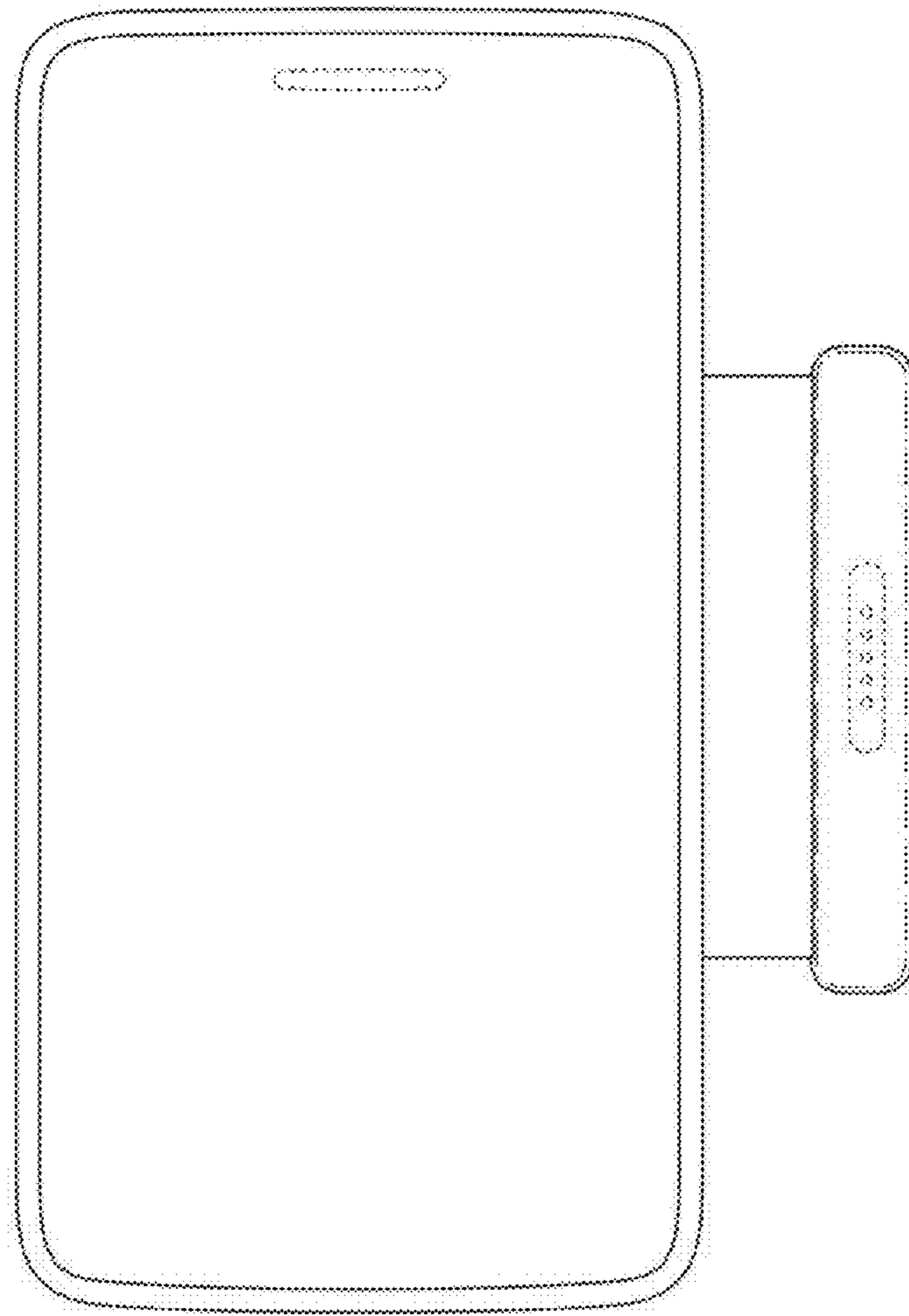




*Fig. 1*



*Fig. 2*




*Fig. 3*



*Fig. 4*



*Fig. 5*



*Fig. 6*