



US00D752931S

(12) **United States Design Patent**
Merritt

(10) **Patent No.:** **US D752,931 S**
(45) **Date of Patent:** **** Apr. 5, 2016**

(54) **JUG WRENCH**
(71) Applicant: **Michael J. Merritt**, Bend, OR (US)
(72) Inventor: **Michael J. Merritt**, Bend, OR (US)
(**) Term: **14 Years**
(21) Appl. No.: **29/522,933**
(22) Filed: **Apr. 3, 2015**
(51) **LOC (10) Cl.** **08-05**
(52) **U.S. Cl.**
USPC **D8/17**
(58) **Field of Classification Search**
USPC D8/17, 21–29, 44, 81–87, 102–107, 98,
D8/99, 55, 93, 94; 81/60–63.2, 177.1,
81/177.85, 177.8, 489, 125.1, 121.1,
81/119–120, 176.1, 186, 177.9, 185.1,
81/176.2, 165, 170, 3.35, 58, 3.345, 155;
206/378; 16/429, 441, 124.6; 7/100,
7/138, 168, 157; D24/146
CPC B25B 13/48; B25B 13/02; B25B 13/04
See application file for complete search history.

4,836,065 A 6/1989 Setliff
4,881,432 A 11/1989 Olorenshaw et al.
5,054,338 A 10/1991 Weis
5,056,383 A 10/1991 Halpin
5,913,953 A 6/1999 Eve
6,098,497 A 8/2000 Larose
6,105,468 A 8/2000 Fohrman et al.
D435,409 S * 12/2000 Roberts D8/17
D445,655 S * 7/2001 Maddox D8/105
6,352,235 B2 3/2002 Cizek
D458,523 S * 6/2002 Newton, Sr. D8/17
6,477,919 B1 11/2002 Thomas et al.
6,578,223 B1 6/2003 Link et al.
6,971,281 B1 12/2005 Jarvis
6,988,430 B1 * 1/2006 Putney B25B 13/04
81/60
7,086,310 B2 8/2006 Oleksy
7,107,880 B2 * 9/2006 Kitchen B25B 13/02
81/119
D548,552 S * 8/2007 Elkaim D22/199
D567,319 S * 4/2008 Beard D21/793
D584,932 S * 1/2009 Chang D8/27
D619,435 S * 7/2010 Navas D8/27
D644,897 S * 9/2011 Stricker D8/21
D662,383 S * 6/2012 Cizek D8/40
D666,883 S * 9/2012 Howard D8/19

(Continued)

Primary Examiner — Randall Gholson
(74) *Attorney, Agent, or Firm* — Leber Patent Law P.C.

(56) **References Cited**
U.S. PATENT DOCUMENTS

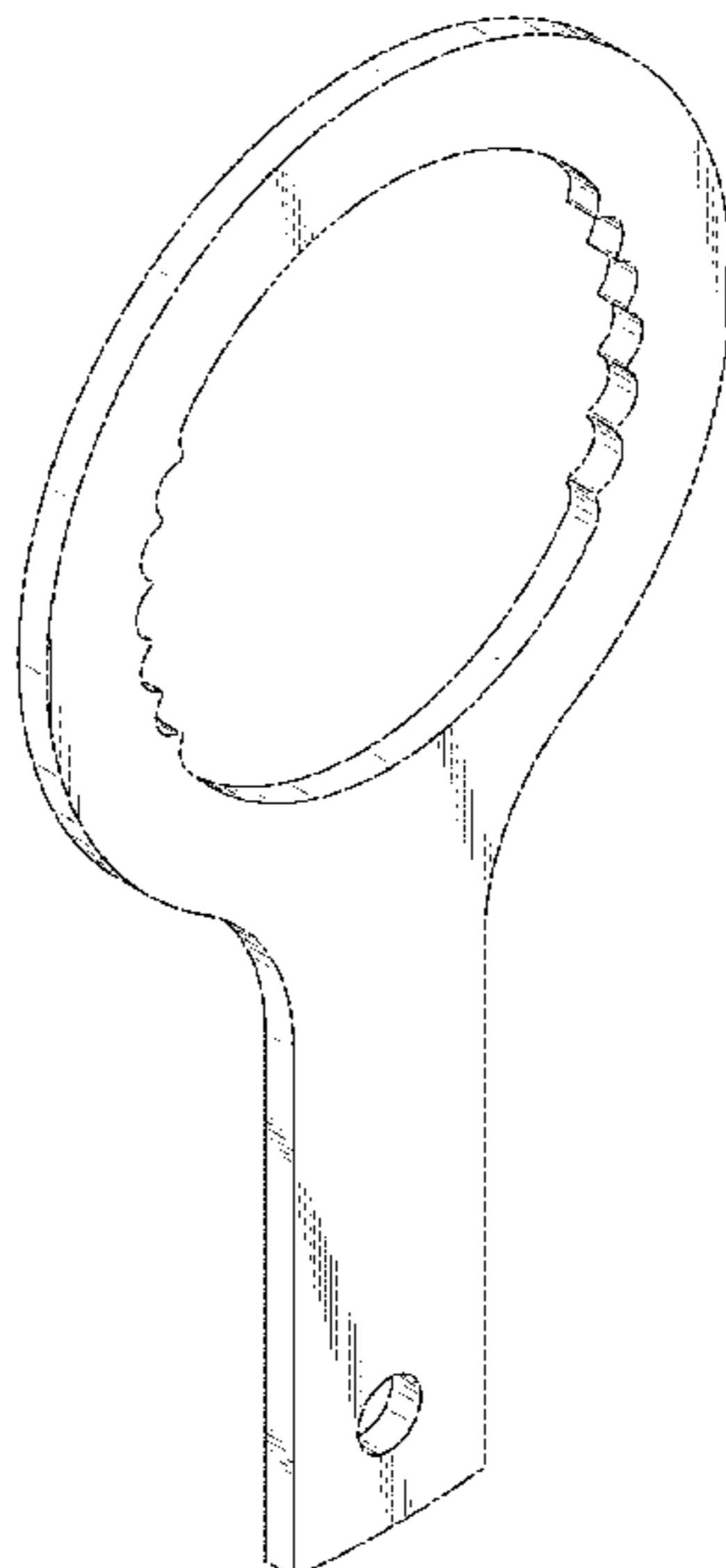
1,853,735 A 4/1932 Lawler
2,052,641 A 9/1936 McCready
2,083,957 A 6/1937 Marsella
2,423,145 A 7/1947 Halm
2,486,523 A 11/1949 Philip
2,523,544 A 9/1950 Stamp
2,746,323 A 5/1956 Johnson
2,796,782 A 6/1957 Rosenthal
2,811,062 A 10/1957 Robertson
3,007,357 A 11/1961 Le Roy
3,812,741 A 5/1974 Heine
4,058,132 A * 11/1977 Dietz A45D 29/18
132/73
4,509,784 A 4/1985 Vollers
4,532,833 A 8/1985 Downs

(57) **CLAIM**
The ornamental design for a jug wrench, as shown and described.

DESCRIPTION

FIG. 1 is a top-left perspective view of the jug wrench;
FIG. 2 is a front elevational view thereof (the rear elevational view is identical and is thus omitted);
FIG. 3 is a right-side elevational view thereof (the left side view is identical and is thus omitted);
FIG. 4 is a top plan view thereof; and,
FIG. 5 is a bottom plan view thereof.

1 Claim, 3 Drawing Sheets



(56)

References Cited

U.S. PATENT DOCUMENTS

D672,625 S *	12/2012	Serret	D8/17	2004/0237724 A1	12/2004	Cope
D694,611 S *	12/2013	Yoakum	D8/349	2005/0252343 A1	11/2005	Turner
D717,132 S *	11/2014	Van Dyke	D7/708	2007/0079670 A1	4/2007	Chaconas et al.
D718,103 S *	11/2014	Geissele	D8/17	2008/0083305 A1	4/2008	Miley
D719,426 S *	12/2014	Whitehead	D8/17	2009/0229418 A1	9/2009	Garman
8,950,291 B1 *	2/2015	Coleman	B67B 7/44 81/3.09	2010/0186553 A1	7/2010	Seastrom
D739,194 S *	9/2015	Kieu	D8/34	2011/0296955 A1	12/2011	Silvers
				2013/0283979 A1	10/2013	Nott
				2013/0327184 A1	12/2013	Nelson
				2014/0224071 A1	8/2014	Kamakura et al.

* cited by examiner

FIG. 1

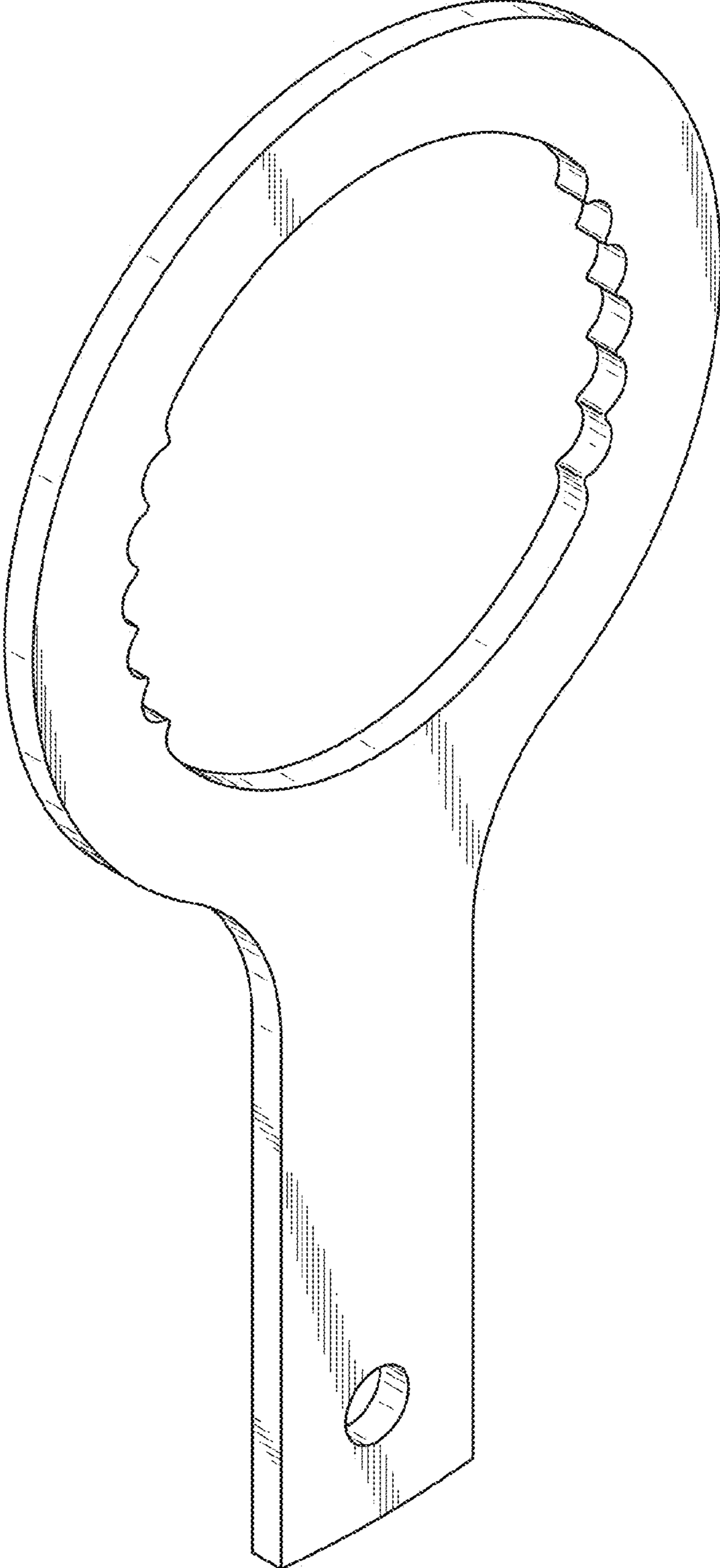


FIG. 2

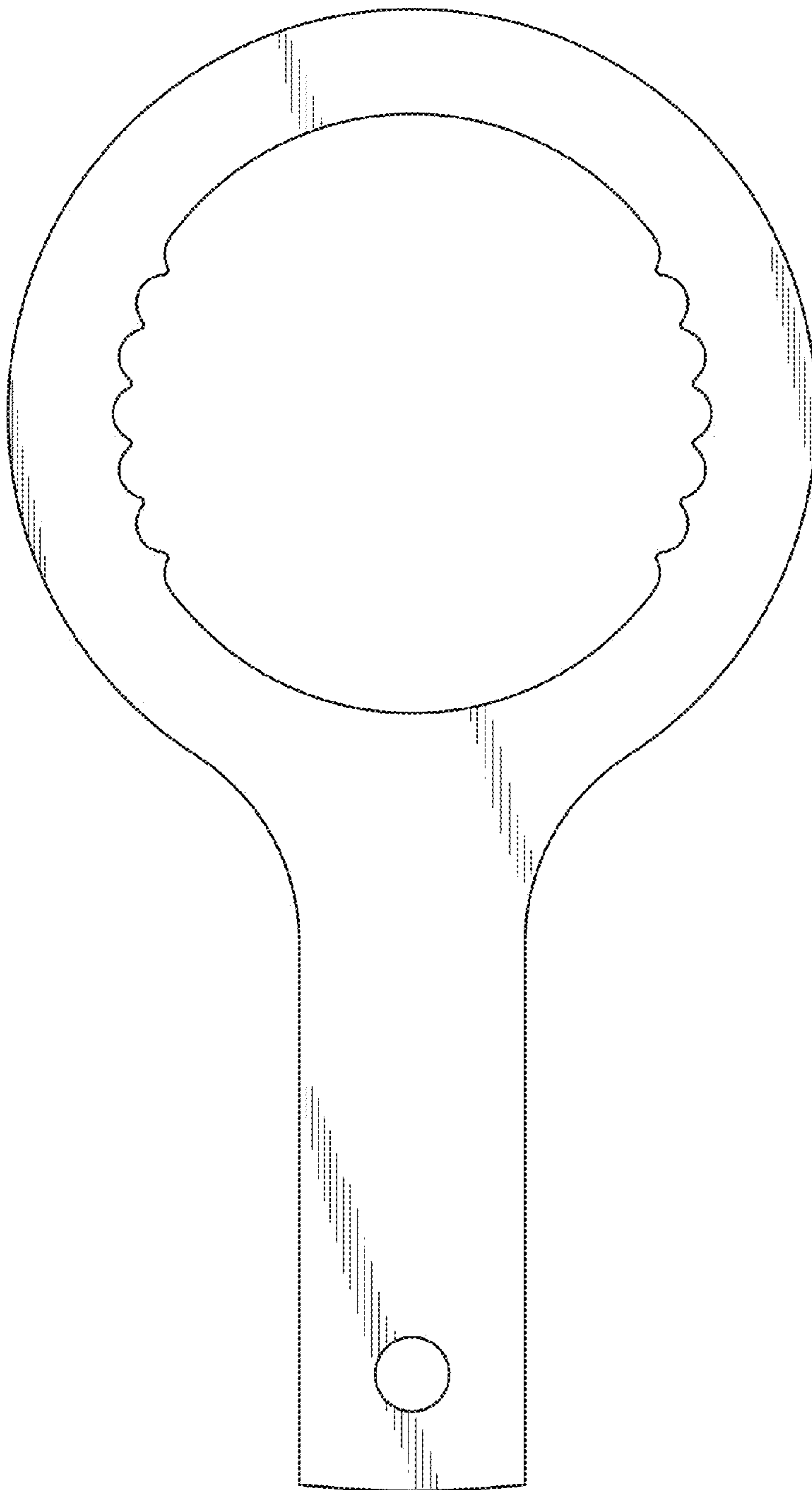


FIG. 3



FIG. 4




FIG. 5

