

US00D750195S

(12) **United States Design Patent**
Leffler

(10) **Patent No.:** **US D750,195 S**
(45) **Date of Patent:** **** Feb. 23, 2016**

(54) **FISHING ROD**

(71) Applicant: **Gary Leffler**, Bonaparte, IA (US)

(72) Inventor: **Gary Leffler**, Bonaparte, IA (US)

(**) Term: **14 Years**

(21) Appl. No.: **29/499,636**

(22) Filed: **Aug. 18, 2014**

(51) **LOC (10) Cl.** **22-05**

(52) **U.S. Cl.**
USPC **D22/137**

(58) **Field of Classification Search**
USPC D22/126, 137-138; 43/18.1 R, 18.5,
43/19-23; 242/223-224, 229, 233, 241,
242/311

See application file for complete search history.

(56) **References Cited**

U.S. PATENT DOCUMENTS

- 2,478,131 A * 8/1949 Rossi A01K 87/00
43/18.1 R
- 4,873,780 A * 10/1989 Lancette A01K 87/00
43/25.2
- 6,003,263 A * 12/1999 Thurber A01K 87/00

- 6,383,588 B1 * 5/2002 You A01K 87/00
43/18.5
- D518,868 S * 4/2006 von Mohr D22/137
- D607,531 S * 1/2010 Chen D22/137

* cited by examiner

Primary Examiner — Catheri Oliver-Garcia

(74) *Attorney, Agent, or Firm* — Zarley Law Firm, P.L.C.

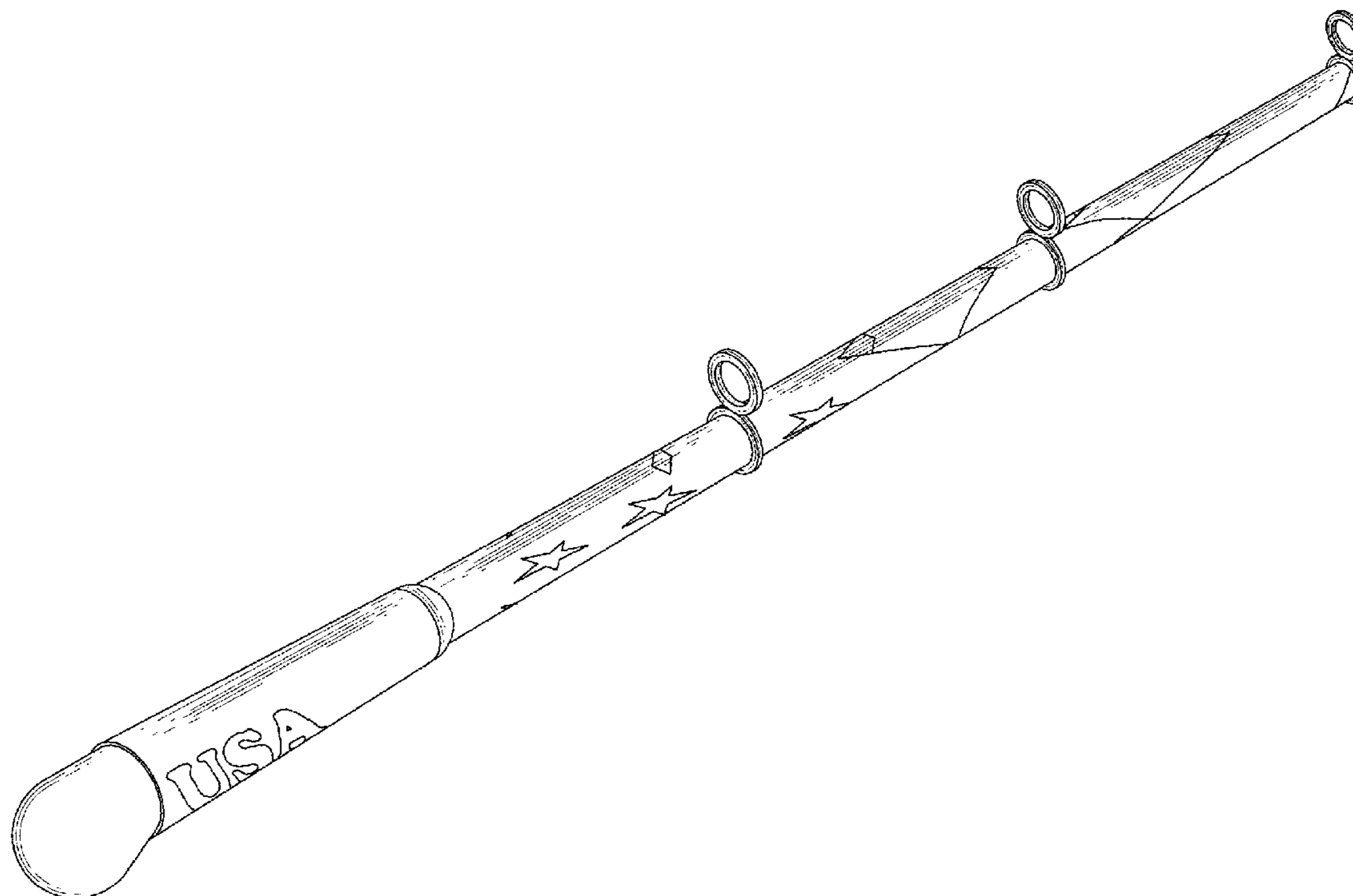
(57) **CLAIM**

I claim the ornamental design for a fishing rod, substantially as shown.

DESCRIPTION

FIG. 1 is a perspective view of a fishing rod;
FIG. 2 is a right side elevation view of a fishing rod;
FIG. 3 is a left side elevation view of a fishing rod;
FIG. 4 is a front elevation view of a fishing rod;
FIG. 5 is a rear elevation view of a fishing rod;
FIG. 6 is a top elevation view of a fishing rod; and,
FIG. 7 is a bottom elevation view of a fishing rod.

1 Claim, 4 Drawing Sheets



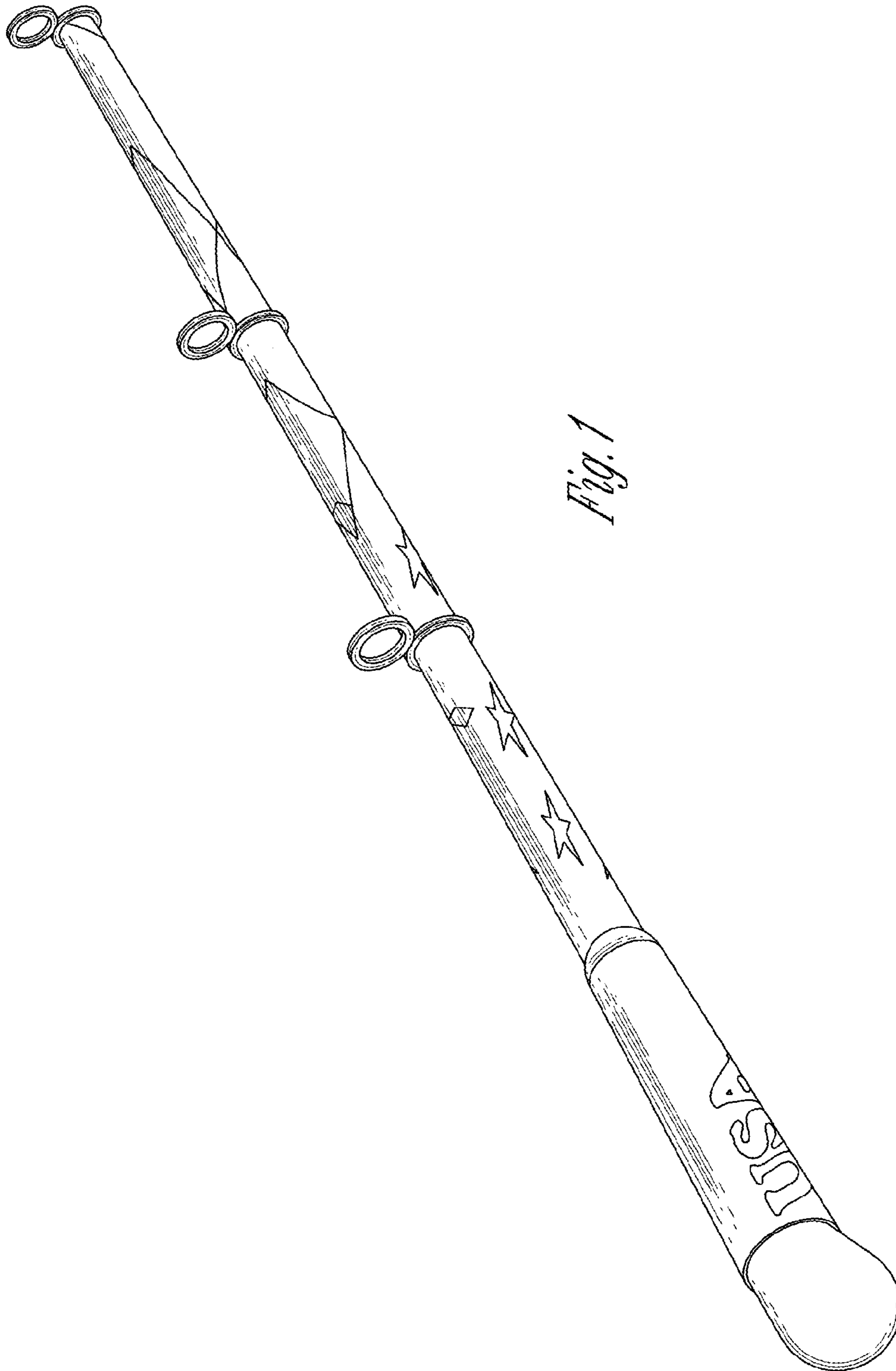


Fig. 1

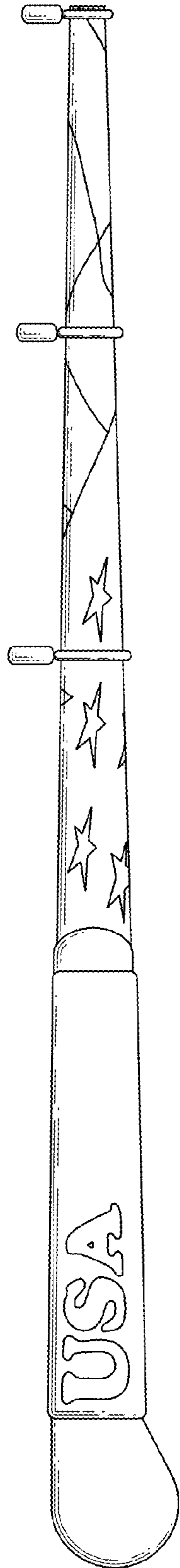


Fig. 2

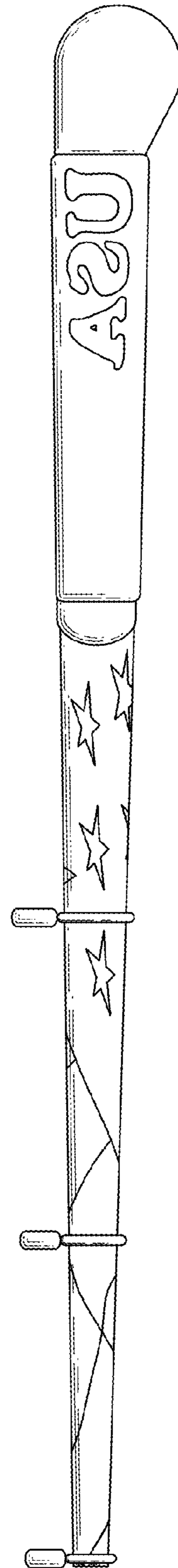


Fig. 3

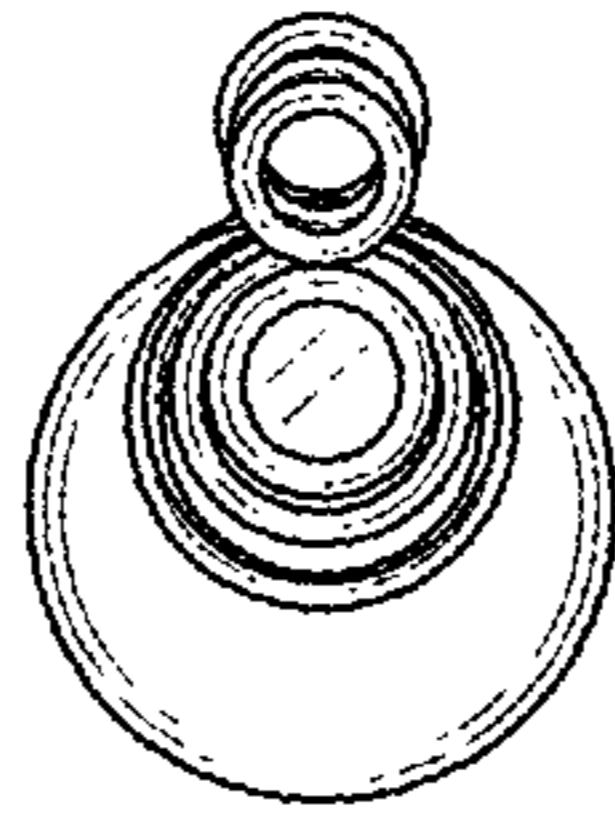


Fig. 4




Fig. 5

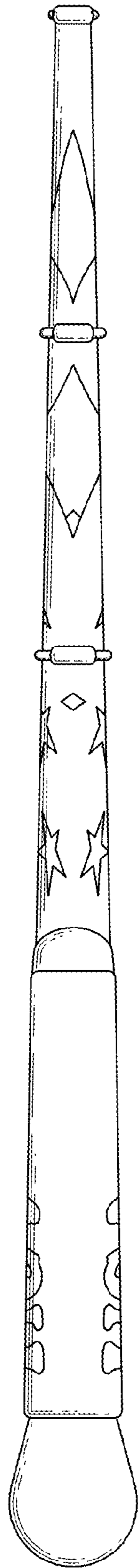


Fig. 6

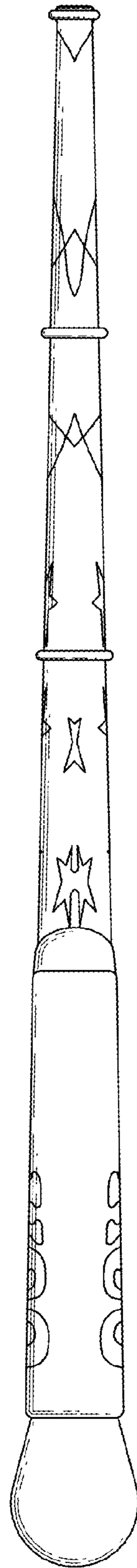


Fig. 7