



US00D747900S

(12) **United States Design Patent**
Sheppard

(10) **Patent No.:** **US D747,900 S**

(45) **Date of Patent:** **** Jan. 26, 2016**

- (54) **ENCLOSED RACK CABINET**
- (71) Applicant: **Canburg Limited**, Wiltshire (GB)
- (72) Inventor: **Peter Ralph Sheppard**, London (GB)
- (73) Assignee: **Canburg Limited**, Devizes, Wiltshire (GB)
- (**) Term: **14 Years**
- (21) Appl. No.: **29/502,921**
- (22) Filed: **Sep. 22, 2014**
- (51) **LOC (10) Cl.** **06-04**
- (52) **U.S. Cl.**
USPC **D6/661**
- (58) **Field of Classification Search**
USPC D6/657, 660, 661, 662, 662.1, 671.2
CPC A47F 3/00; A47F 3/005; A47B 17/04;
A47B 67/005; A47B 47/03; A47B 67/00;
A47B 88/00
See application file for complete search history.

- D407,919 S * 4/1999 Zaidman D6/661
- D430,425 S * 9/2000 Hazen D6/660
- D458,048 S * 6/2002 Camfferman D6/662.1
- 6,419,100 B1 * 7/2002 Menz A47F 5/00
211/187
- D479,411 S * 9/2003 Nielsen D6/661
- D559,582 S * 1/2008 Orozco D6/660

* cited by examiner

Primary Examiner — Mimoso De

(74) *Attorney, Agent, or Firm* — Gesmer Updegrave LLP

(57) **CLAIM**

What is claimed is the ornamental design for the enclosed rack cabinet, as shown and described herein.

DESCRIPTION

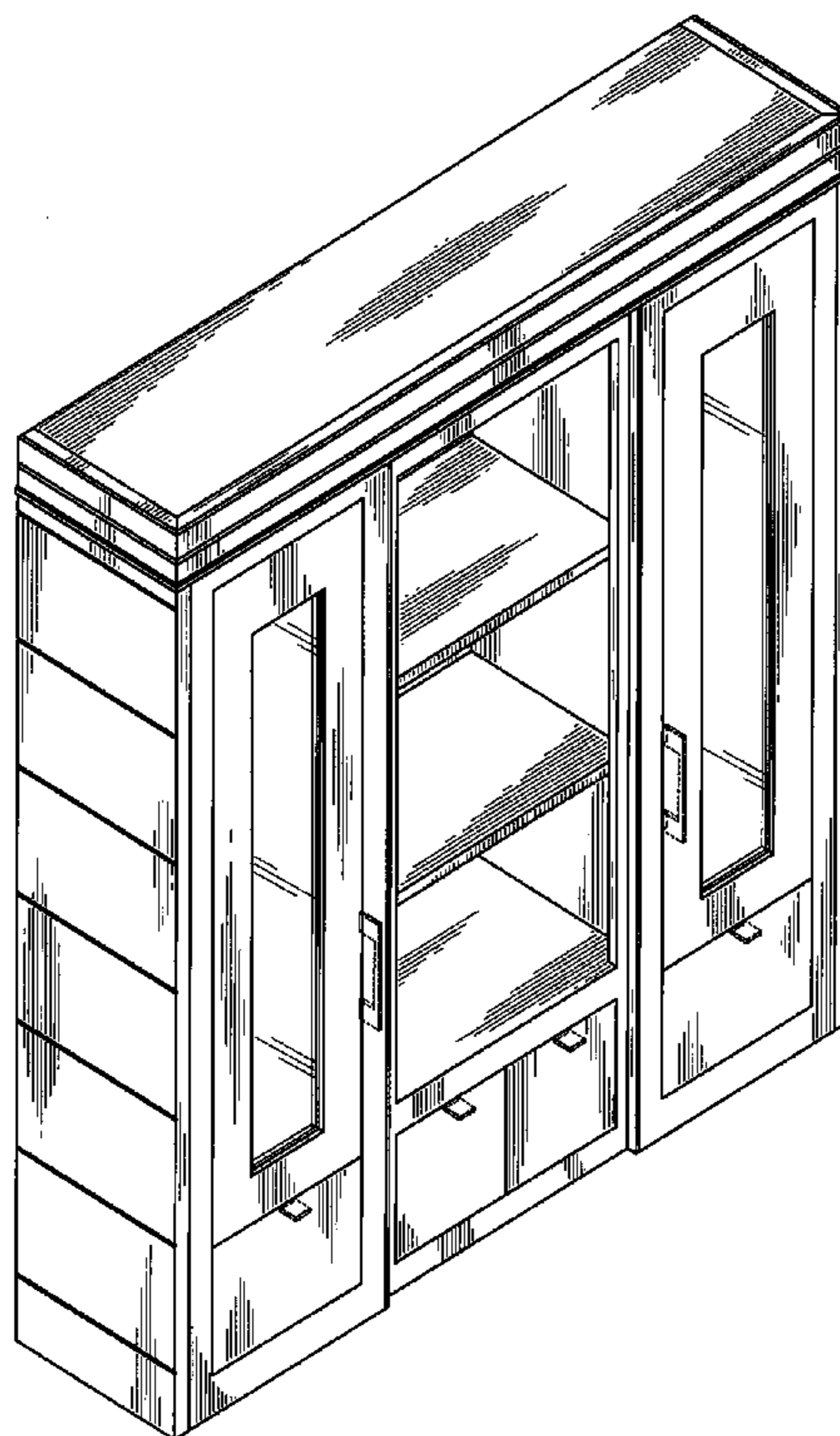
FIG. 1 depicts a perspective view of the enclosed rack cabinet;
 FIG. 2 depicts a top view of the enclosed rack cabinet of FIG. 1;
 FIG. 3 depicts a front view of the enclosed rack cabinet of FIG. 1;
 FIG. 4 depicts a back view of the enclosed rack cabinet of FIG. 1;
 FIG. 5 depicts a bottom view of the enclosed rack cabinet of FIG. 1;
 FIG. 6 depicts a left side view of the enclosed rack cabinet of FIG. 1; and,
 FIG. 7 depicts a right side view of the enclosed rack cabinet of FIG. 1.
 The broken lines in FIGS. 1-3 and 5-7 form no part of the claimed design.

(56) **References Cited**

U.S. PATENT DOCUMENTS

- D61,889 S * 2/1923 Chase D6/661
- D83,463 S * 2/1931 McGaugh D6/660
- D178,057 S * 6/1956 Herrmann D6/661
- D262,927 S * 2/1982 Smith, Jr. D6/661
- D263,359 S * 3/1982 Parrish, III D6/661
- D337,454 S * 7/1993 Short D6/661

1 Claim, 4 Drawing Sheets



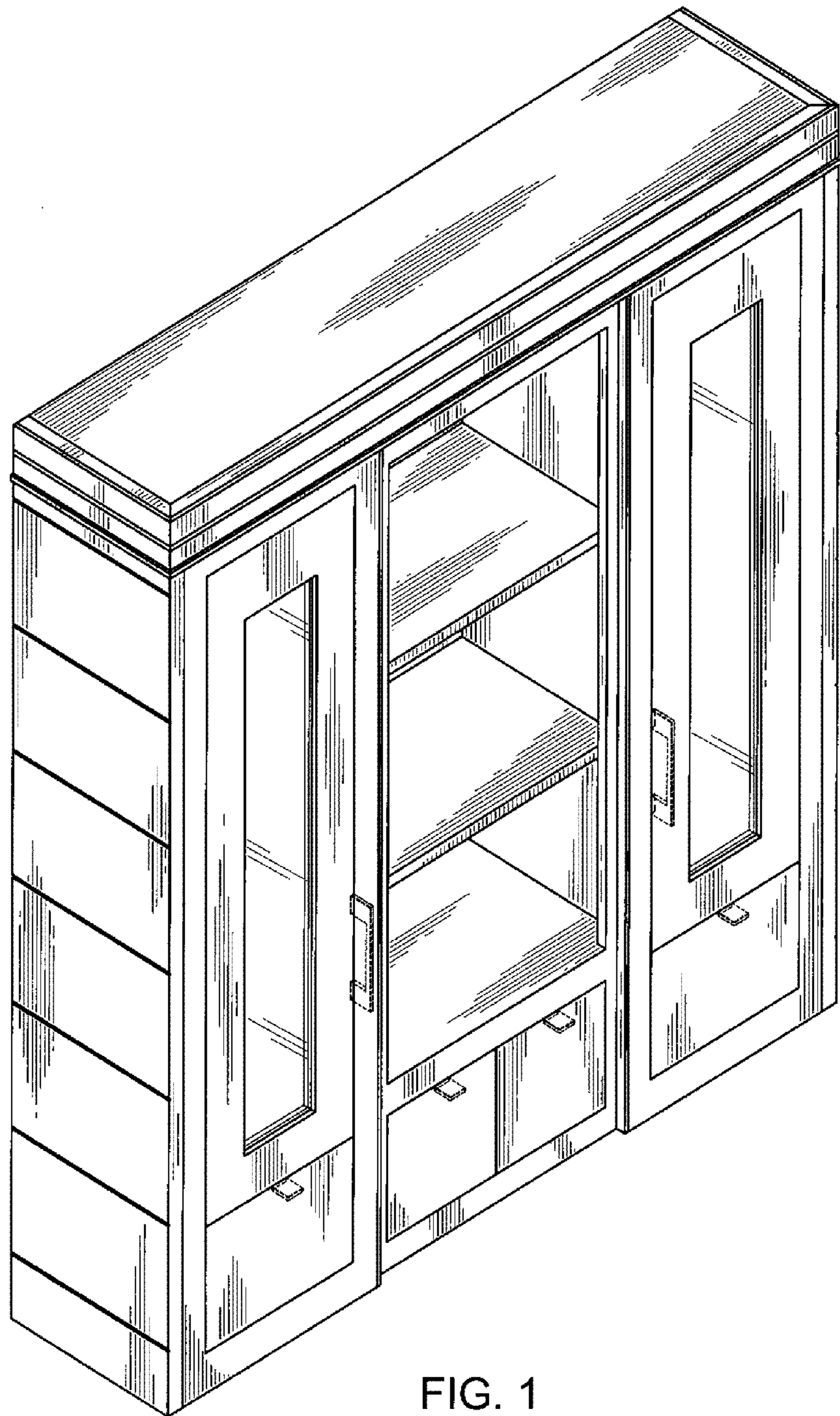


FIG. 1

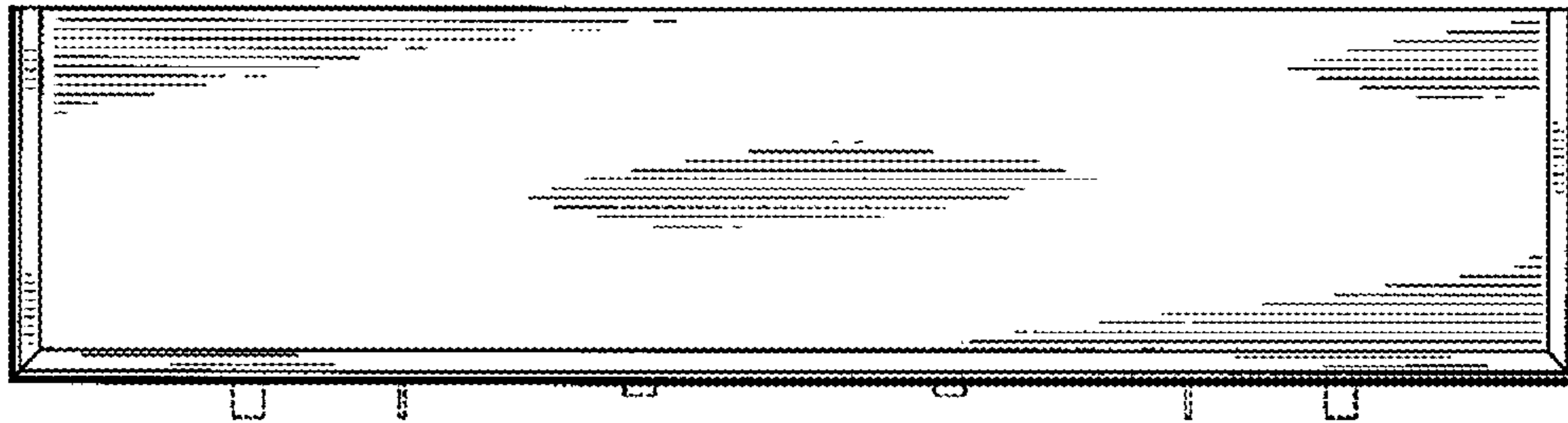


FIG. 2




FIG. 3




FIG. 4

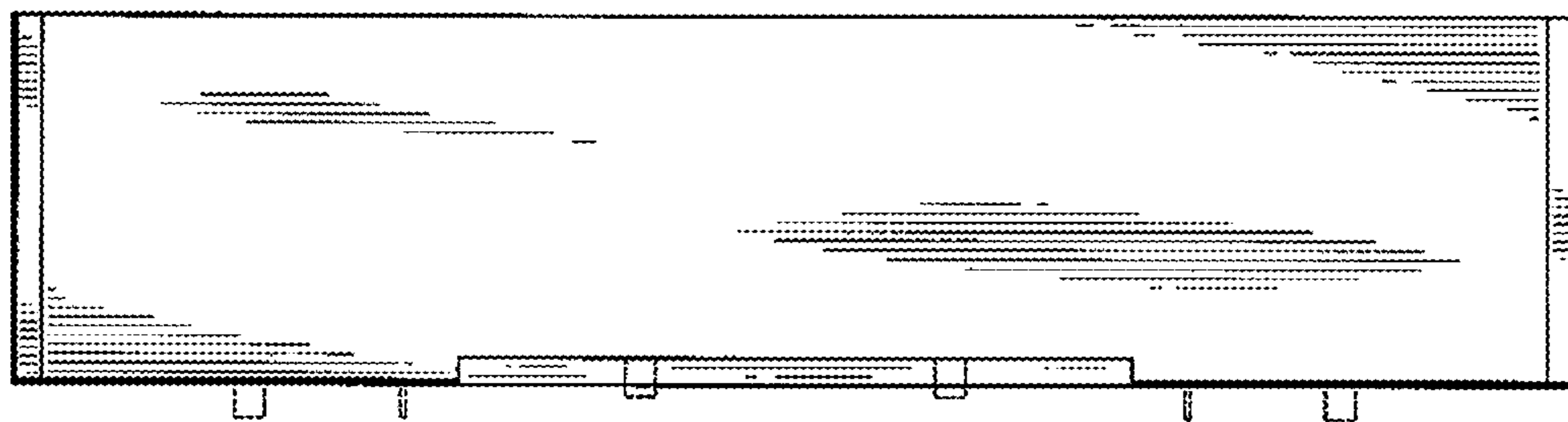


FIG. 5

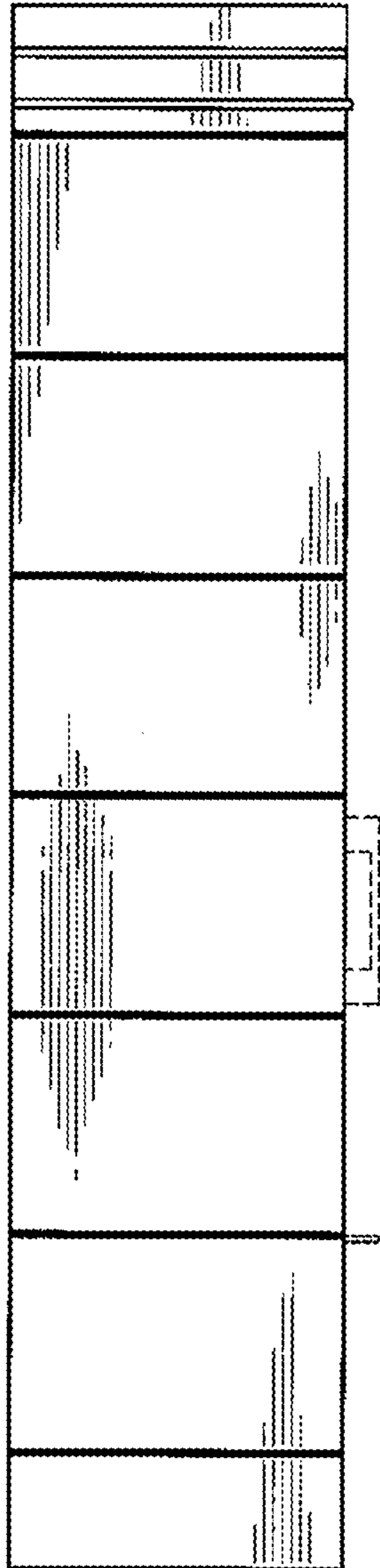


FIG. 6

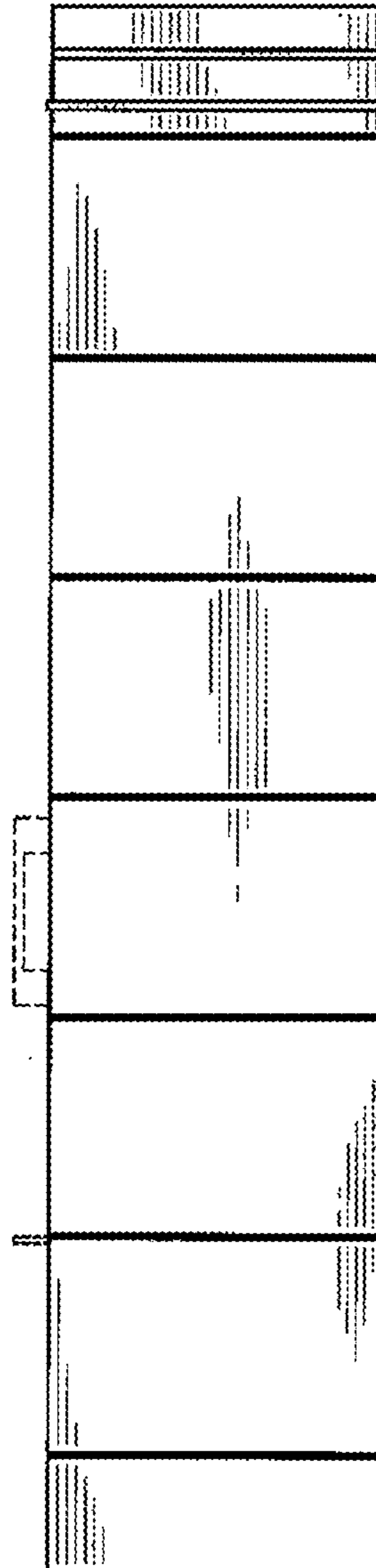


FIG. 7