



US00D747613S

(12) **United States Design Patent**
Scarlett

(10) **Patent No.:** **US D747,613 S**
(45) **Date of Patent:** **** Jan. 19, 2016**

(54) **CUSHION**

(71) Applicant: **Rouand Mortimer Scarlett**, Auckland (NZ)

(72) Inventor: **Rouand Mortimer Scarlett**, Auckland (NZ)

(**) Term: **14 Years**

(21) Appl. No.: **29/462,497**

(22) Filed: **Aug. 5, 2013**

(30) **Foreign Application Priority Data**

Apr. 2, 2013 (NZ) 417272

(51) **LOC (10) Cl.** **06-09**

(52) **U.S. Cl.**
USPC **D6/601**

(58) **Field of Classification Search**
USPC D06/595-601, 604, 605; D21/803, 809;
D24/183, 190-193; 5/420, 630-651,
5/652, 655.3, 655.9, 656, 706, 710,
5/690-692, 900, 902, 910, 922, 928-930,
5/932, 935, 948, 953; 128/202.18;
441/40, 66, 80-81, 127; D7/553.2,
D7/553.5
CPC A47G 9/10; A47G 9/1009; A47G
2009/1018; A47G 9/1027; A47G 9/1036;
A47G 9/1045; A47G 9/1063; A47G 9/1072;
A47G 9/1081; A47G 9/109

See application file for complete search history.

(56) **References Cited**

U.S. PATENT DOCUMENTS

4,835,801	A *	6/1989	Walpin et al.	5/652
5,134,739	A *	8/1992	Gaffe et al.	5/648
6,079,066	A *	6/2000	Backlund	5/636
D595,986	S *	7/2009	Kloes et al.	D6/601
D620,298	S *	7/2010	Tanaka	D6/601
D634,960	S *	3/2011	Anson	D6/601
D698,586	S *	2/2014	Davis et al.	D6/601
D702,459	S *	4/2014	Scarlett	D6/601
D715,579	S *	10/2014	Scarlett	D6/601
2003/0121103	A1 *	7/2003	Wempe	5/654
2006/0174414	A1 *	8/2006	Maarbjerg	5/636
2009/0139031	A1 *	6/2009	Davis et al.	5/639
2009/0211031	A1 *	8/2009	Kloes et al.	5/640

* cited by examiner

Primary Examiner — Rosemary K Tarca

Assistant Examiner — Nathaniel D Buckner

(74) *Attorney, Agent, or Firm* — Locke Lord LLP; Jeffrey D. Hsi; Howard M. Gitten

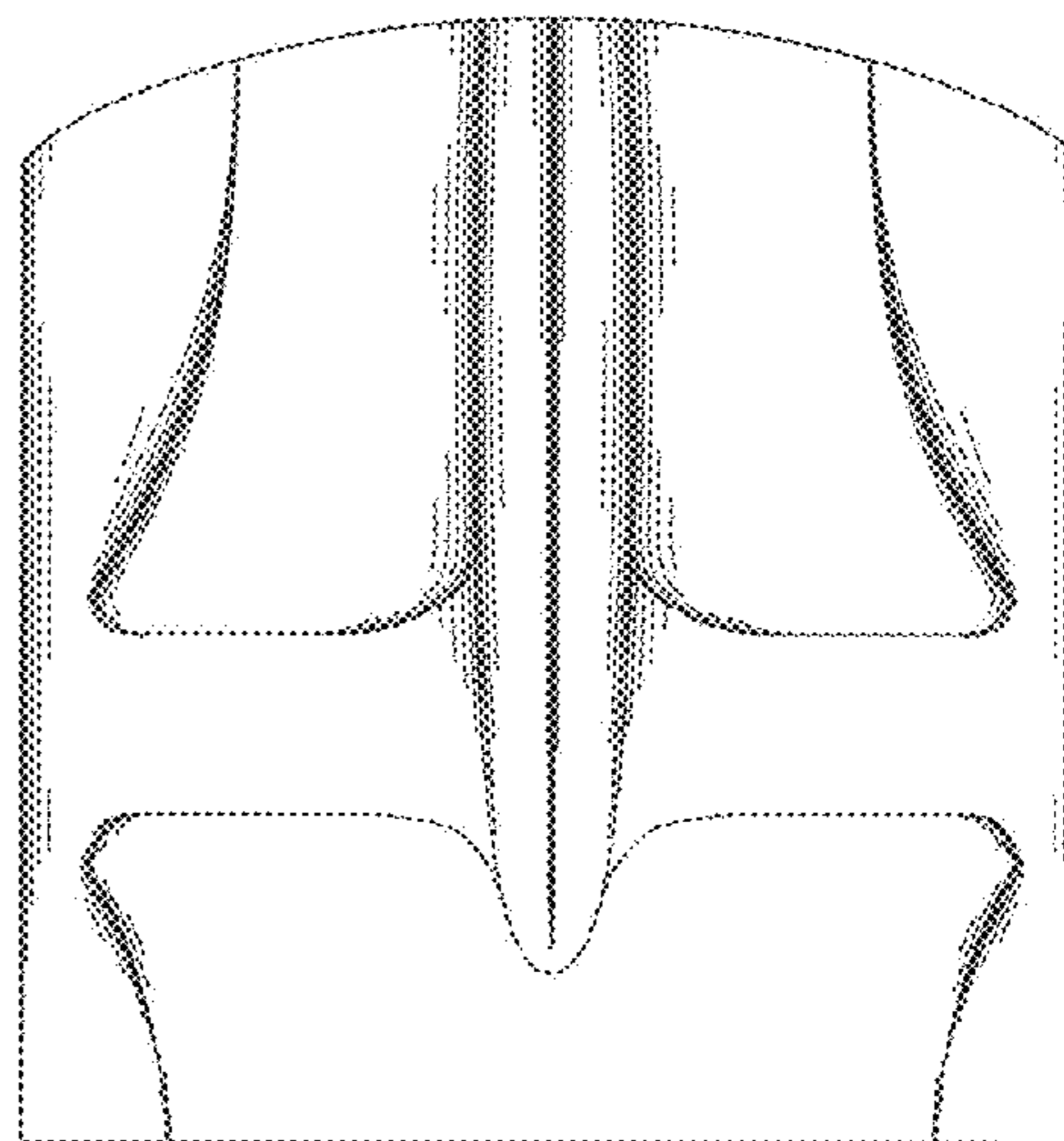
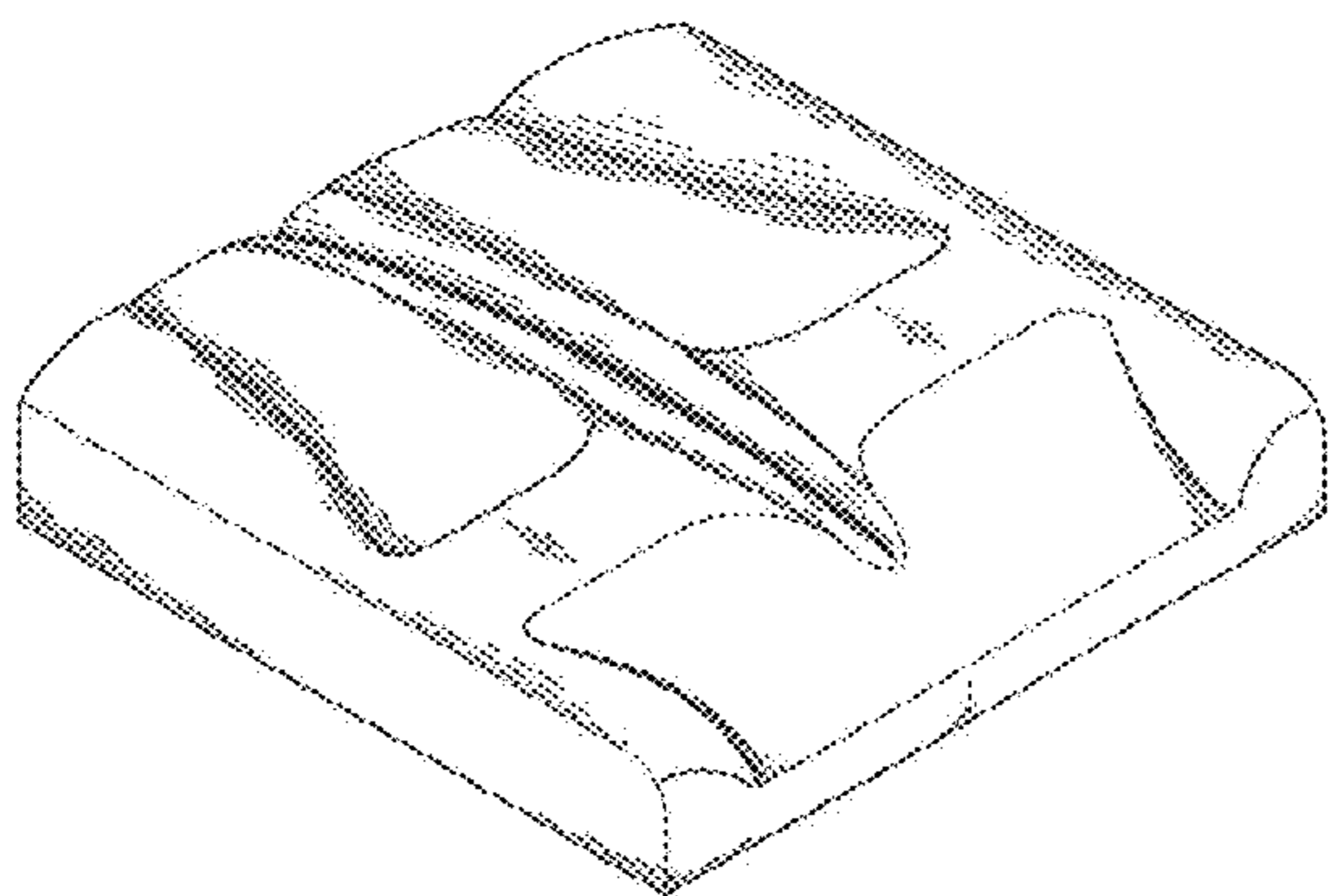
(57) **CLAIM**

The ornamental design for a cushion, as shown.

DESCRIPTION

FIG. 1 is a perspective view of the top, left, and front side of a cushion;
FIG. 2 is a top plan view thereof;
FIG. 3 is a front view thereof;
FIG. 4 is a rear view thereof;
FIG. 5 is a right side view thereof; and,
FIG. 6 is a left side view thereof.

1 Claim, 3 Drawing Sheets



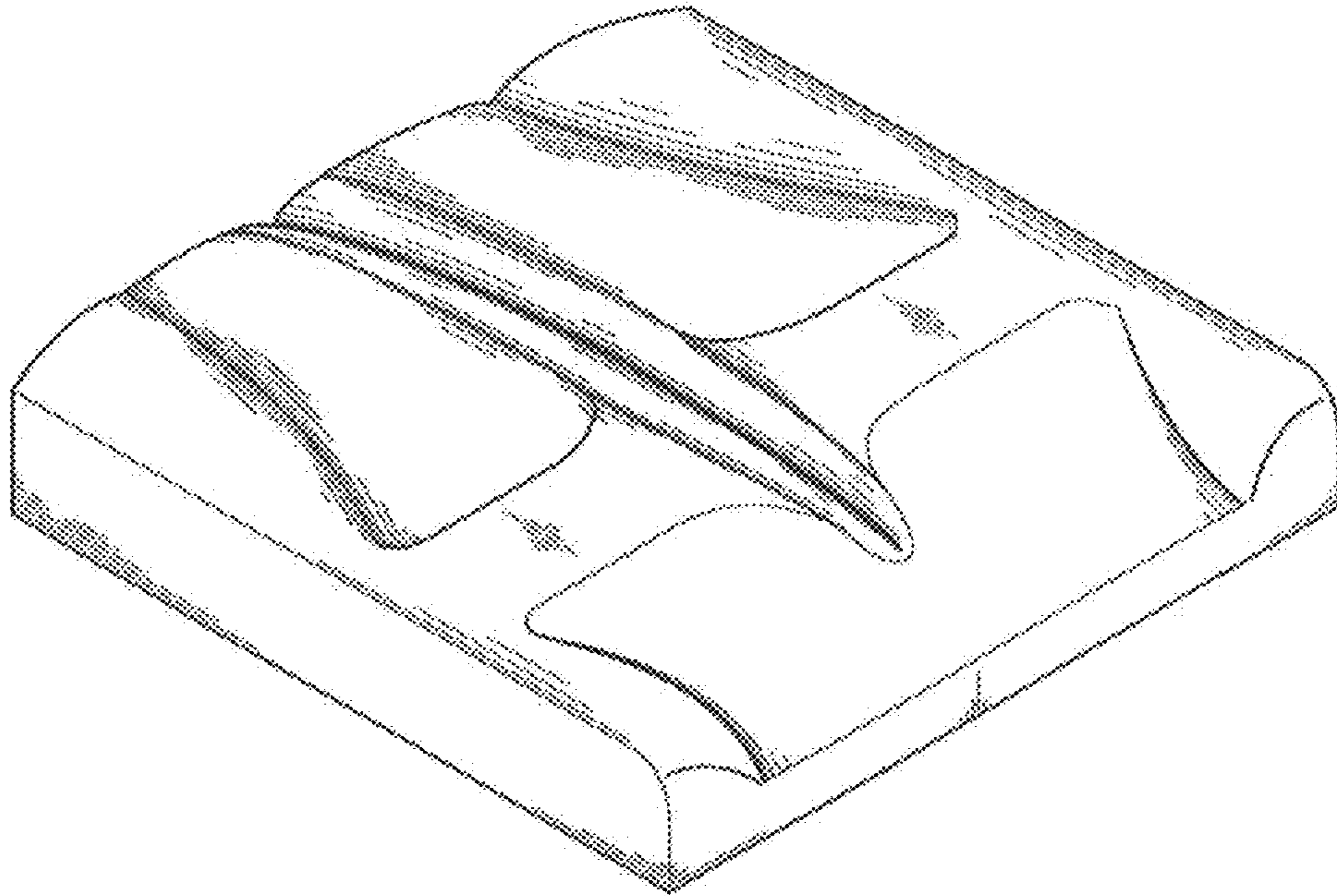


FIG. 1

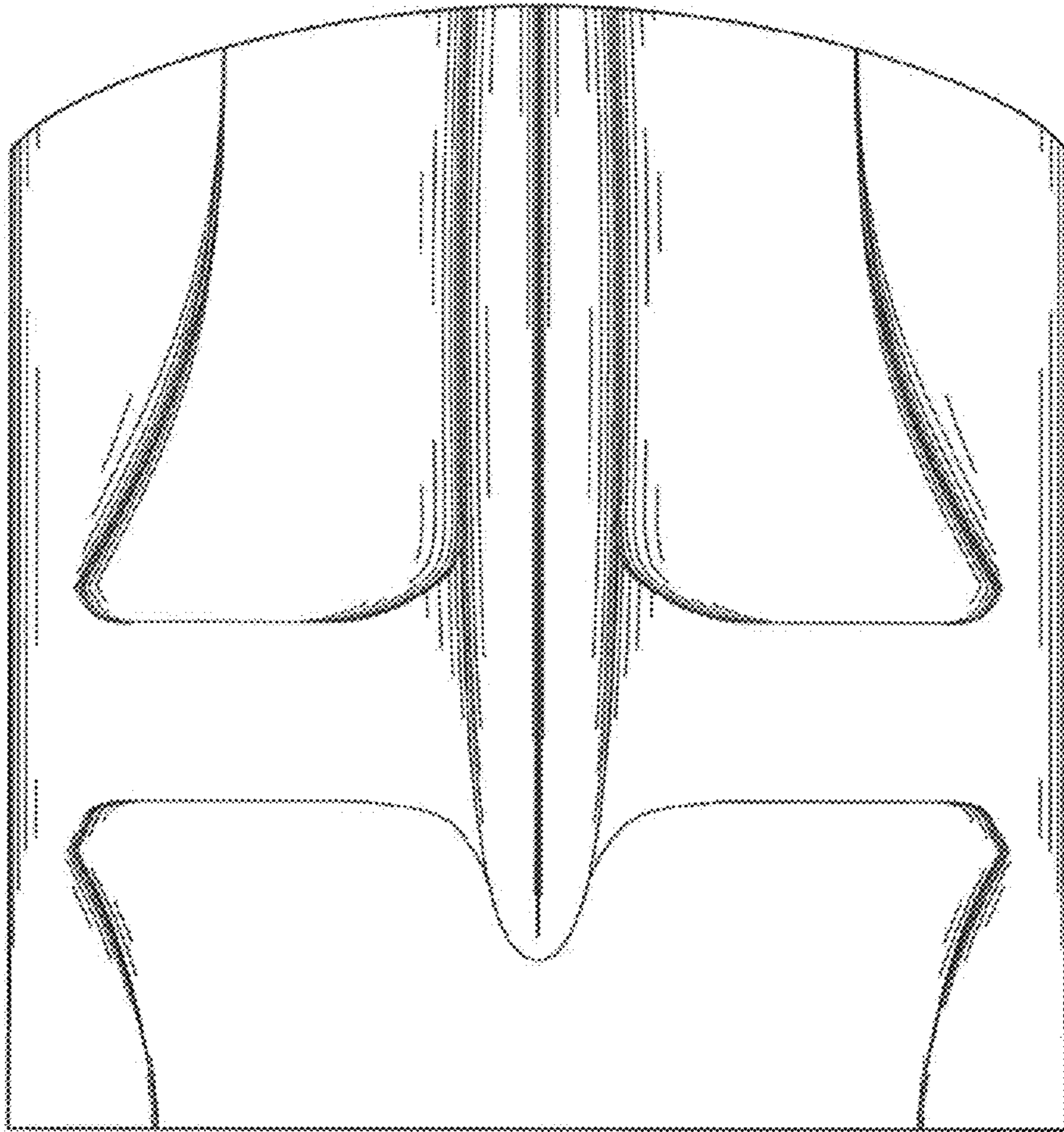


FIG. 2




FIG. 3




FIG. 4




FIG. 5




FIG. 6