



US00D744399S

(12) **United States Design Patent**
Juergens et al.

(10) **Patent No.:** **US D744,399 S**

(45) **Date of Patent:** **** Dec. 1, 2015**

(54) **VEHICLE WHEEL**

(71) Applicant: **Bayerische Motoren Werke Aktiengesellschaft, Munich (DE)**

(72) Inventors: **Dirk Juergens, Munich (DE); Rainer Mueller, Munich (DE)**

(73) Assignee: **Bayerische Motoren Werke Aktiengesellschaft, Munich (DE)**

(**) Term: **14 Years**

(21) Appl. No.: **29/510,226**

(22) Filed: **Nov. 26, 2014**

(30) **Foreign Application Priority Data**

May 27, 2014 (DE) 40 2014 100 452

(51) **LOC (10) Cl.** **12-16**

(52) **U.S. Cl.**
USPC **D12/209**

(58) **Field of Classification Search**
USPC D12/204-213
CPC B60B 7/00; B60B 7/02; B60B 7/04;
B60B 7/01; B60B 7/06; B60B 3/02; B60B
3/04; B60B 3/06; B60B 3/10; B60B 1/00;
B60B 1/08; B60B 1/10; B60B 1/12
See application file for complete search history.

(56) **References Cited**

U.S. PATENT DOCUMENTS

D286,278 S * 10/1986 Sandberg D12/211
D370,883 S * 6/1996 Bhambra D12/209
D432,479 S * 10/2000 Lee et al. D12/209
D462,643 S * 9/2002 Murkett et al. D12/211
D470,093 S 2/2003 Frizzi
D486,110 S 2/2004 Elmitt
D500,470 S * 1/2005 Rice D12/211

D503,370 S 3/2005 Nordmann
D507,221 S 7/2005 Stopka
D522,431 S * 6/2006 Hieke D12/209
D535,934 S * 1/2007 Scheu D12/211
D538,215 S * 3/2007 Laengerer et al. D12/209
D542,729 S * 5/2007 Hieke D12/211
D553,067 S * 10/2007 Muzzarelli D12/211
D586,281 S * 2/2009 Pfeiffer D12/209
D589,425 S 3/2009 Theiss
D589,426 S * 3/2009 Yoon D12/211
D620,868 S * 8/2010 Gallert D12/211
D621,318 S * 8/2010 Elmitt D12/209
D639,717 S * 6/2011 Chung D12/211
D641,301 S * 7/2011 Hilpert D12/211
D664,910 S * 8/2012 Gallert D12/211
D666,546 S * 9/2012 Juergens et al. D12/209
D690,248 S * 9/2013 Bildhaeuser D12/209

FOREIGN PATENT DOCUMENTS

EM 000010442-0009 7/2003
EM 000032438-0006 10/2003

(Continued)

Primary Examiner — Stacia Cadmus

(74) *Attorney, Agent, or Firm* — Crowell & Moring LLP


(57) **CLAIM**

The ornamental design for a vehicle wheel, as shown and described.

DESCRIPTION

FIG. 1 is a perspective view of a vehicle wheel according to the design;
FIG. 2 is an additional perspective view thereof;
FIG. 3 is an additional perspective view thereof;
FIG. 4 is a front view thereof;
FIG. 5 is a rear view thereof in a lighter gray scale, representing environmental features that form no part of the claimed design; and,
FIG. 6 is a side view thereof.

1 Claim, 6 Drawing Sheets



(56)

References Cited

EM	000825609-0002	11/2009
WO	WO DM/056821	9/2001
WO	WO DM/060154	7/2002

FOREIGN PATENT DOCUMENTS

EM	000213335-0003	11/2004
EM	000901061-0001	7/2008

* cited by examiner



Fig. 1



Fig. 2



Fig. 3



Fig. 4




Fig. 5




Fig. 6