



US00D743686S

(12) **United States Design Patent**
Caron

(10) **Patent No.:** **US D743,686 S**

(45) **Date of Patent:** **** Nov. 24, 2015**

(54) **SHOE UPPER**

(71) Applicant: **NIKE, Inc.**, Beaverton, OR (US)

(72) Inventor: **Paul Eugene Caron**, Hillsboro, OR (US)

(73) Assignee: **NIKE, Inc.**, Beaverton, OR (US)

(**) Term: **15 Years**

(21) Appl. No.: **29/528,586**

(22) Filed: **May 29, 2015**

(51) **LOC (10) Cl.** **02-99**

(52) **U.S. Cl.**
USPC **D2/972**

(58) **Field of Classification Search**
USPC D2/902, 906-908, 944, 969, 971-974
CPC .. A43B 13/181; A43B 13/141; A43B 13/186;
A43B 13/188; A43B 23/00; A43B 23/02;
A43B 5/00
See application file for complete search history.

(56) **References Cited**

U.S. PATENT DOCUMENTS

D341,703 S *	11/1993	Hatfield et al.	D2/973
D342,600 S *	12/1993	Hatfield et al.	D2/969
D443,978 S *	6/2001	McDowell	D2/972
D495,866 S	9/2004	Holmes		
D498,580 S	11/2004	Schambra		
D498,583 S *	11/2004	Yun	D2/972
D529,276 S	10/2006	Fogg		
D537,617 S *	3/2007	Hlavacs	D2/972
D636,584 S	4/2011	Williams, Jr.		
D636,586 S	4/2011	Williams, Jr.		
D636,587 S *	4/2011	Williams, Jr.	D2/972
D638,621 S	5/2011	Mayden		
D645,241 S	9/2011	McCullagh		
D650,570 S	12/2011	Luedecke		

D650,571 S	12/2011	Thornhill		
D654,262 S	2/2012	Jarvis		
D671,734 S *	12/2012	Petrie	D2/972
D675,006 S *	1/2013	Thornhill	D2/972
D682,533 S *	5/2013	Little	D2/972
D683,133 S *	5/2013	Petrie	D2/972
D683,532 S *	6/2013	O'Connor	D2/972
D689,685 S	9/2013	Chang		

(Continued)

OTHER PUBLICATIONS

Nike Footwear Catalog, 2013 Fall Core Footwear, p. 3, published Nov. 2012, NIKE, Inc., USA.

(Continued)

Primary Examiner — Dominic Simone

(74) *Attorney, Agent, or Firm* — Banner & Witcoff, Ltd.

(57) **CLAIM**

The ornamental design for a shoe upper, as shown and described.

DESCRIPTION

FIG. 1 is a front perspective view of a shoe upper showing my new design;

FIG. 2 is a side view thereof;

FIG. 3 is a rear perspective view thereof;

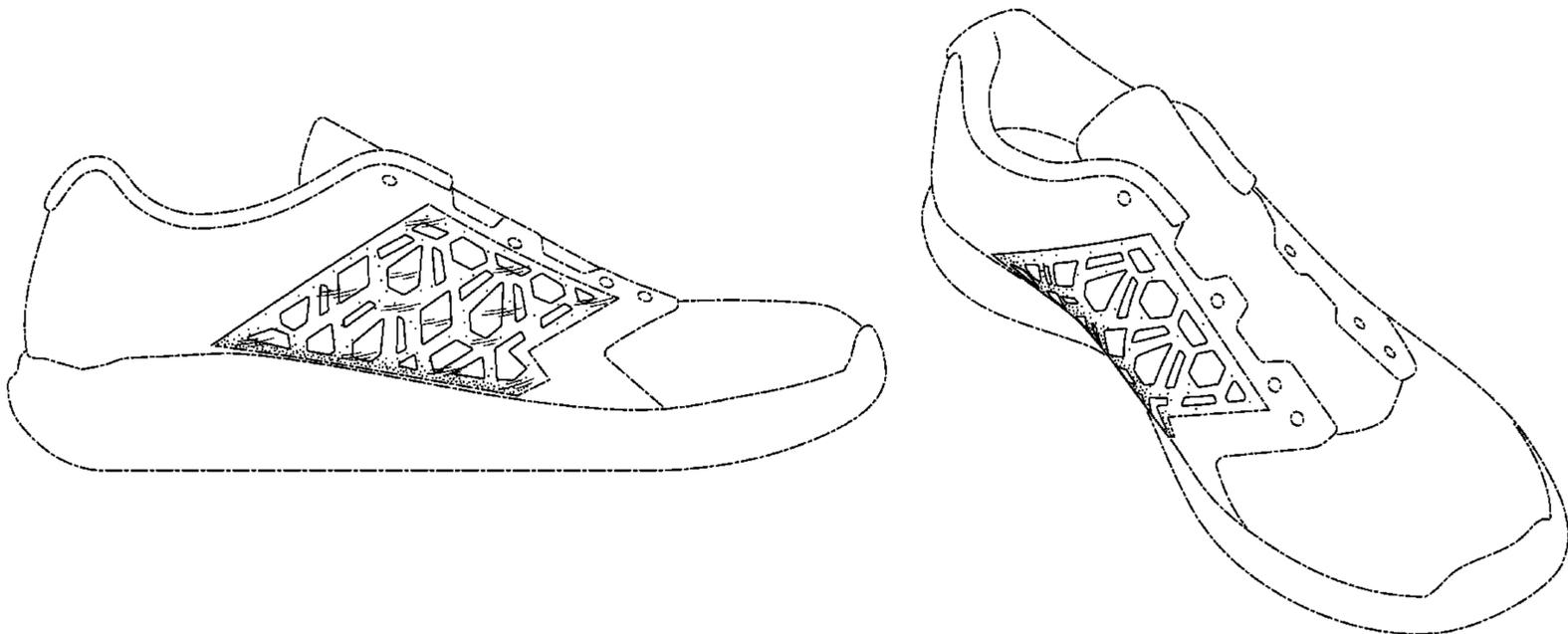
FIG. 4 is a front perspective view of an alternative embodiment of a shoe upper showing my new design;

FIG. 5 is a side view thereof; and,

FIG. 6 is a rear perspective view thereof.

The broken lines immediately adjacent to the shaded area represent unclaimed boundaries of the design. The broken lines showing the remainder of the shoe are for environmental purposes only and form no part of the claimed design.

1 Claim, 6 Drawing Sheets



(56)

References Cited

U.S. PATENT DOCUMENTS

D690,924 S	*	10/2013	Hardman	D2/972
D690,925 S		10/2013	Hardman		
D707,030 S		6/2014	Miner		
D710,586 S	*	8/2014	Williams, Jr.	D2/972
D713,634 S		9/2014	Shyllon		
D719,337 S	*	12/2014	Miner	D2/972
D721,480 S		1/2015	Williams, Jr.		
D722,223 S	*	2/2015	Williams, Jr.	D2/972
D722,429 S	*	2/2015	Amphyon	D2/972

OTHER PUBLICATIONS

Nike Footwear Catalog, 2012 Summer Reax Footwear, p. 7, published Aug. 2011, NIKE, Inc., USA.
Nike Footwear Catalog, 2011 Summer Women's Footwear Performance, p. 23, published Aug. 2010, NIKE, Inc., USA.
Nike Footwear Catalog, 2012 Summer Core Performance Footwear, p. 3, published Aug. 2011, NIKE, Inc., USA.
Nike Footwear Catalog, 2012 Spring Women's Performance Footwear, p. 33, published May 2011, NIKE, Inc., USA.

* cited by examiner

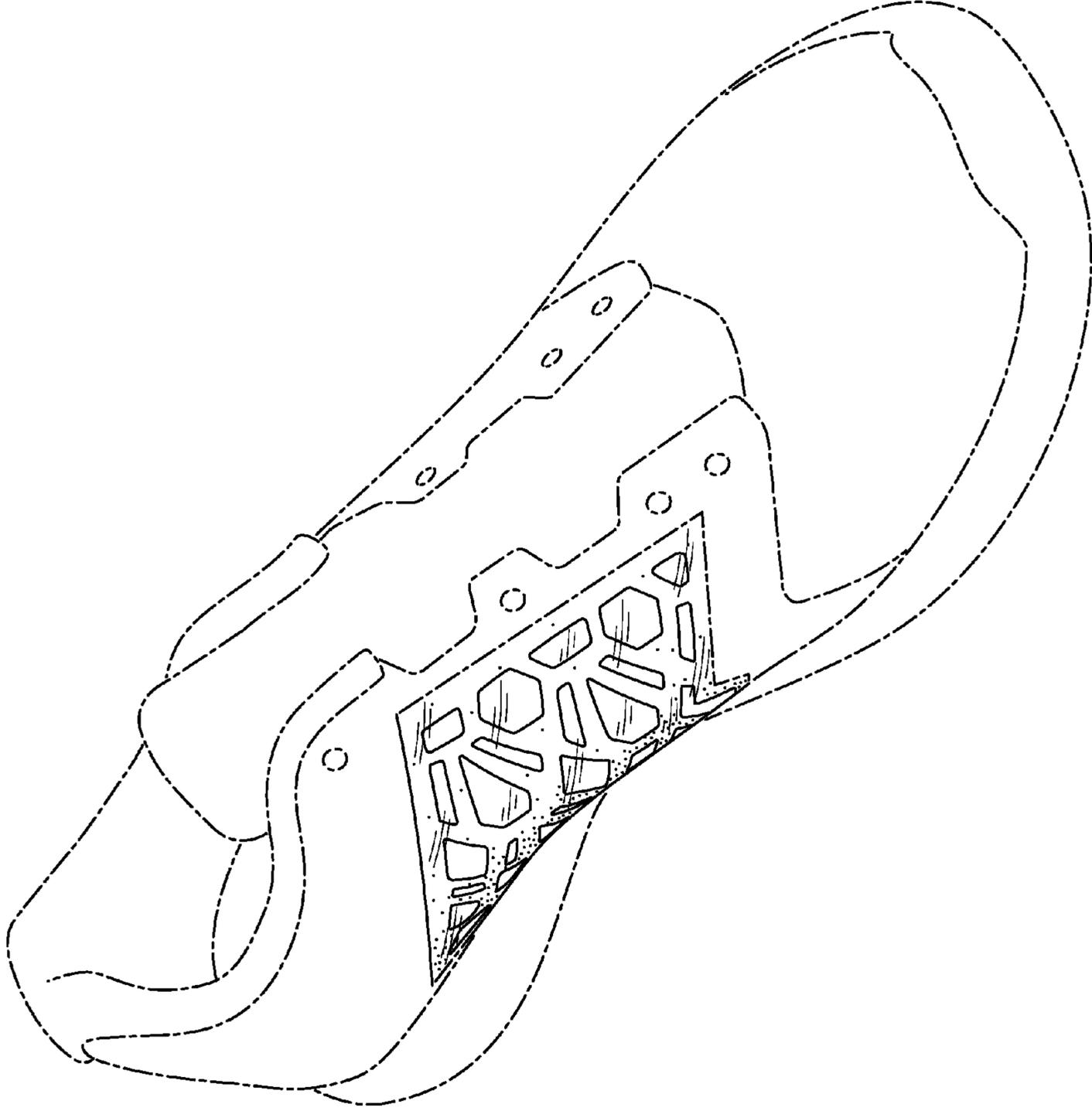


FIG. 1

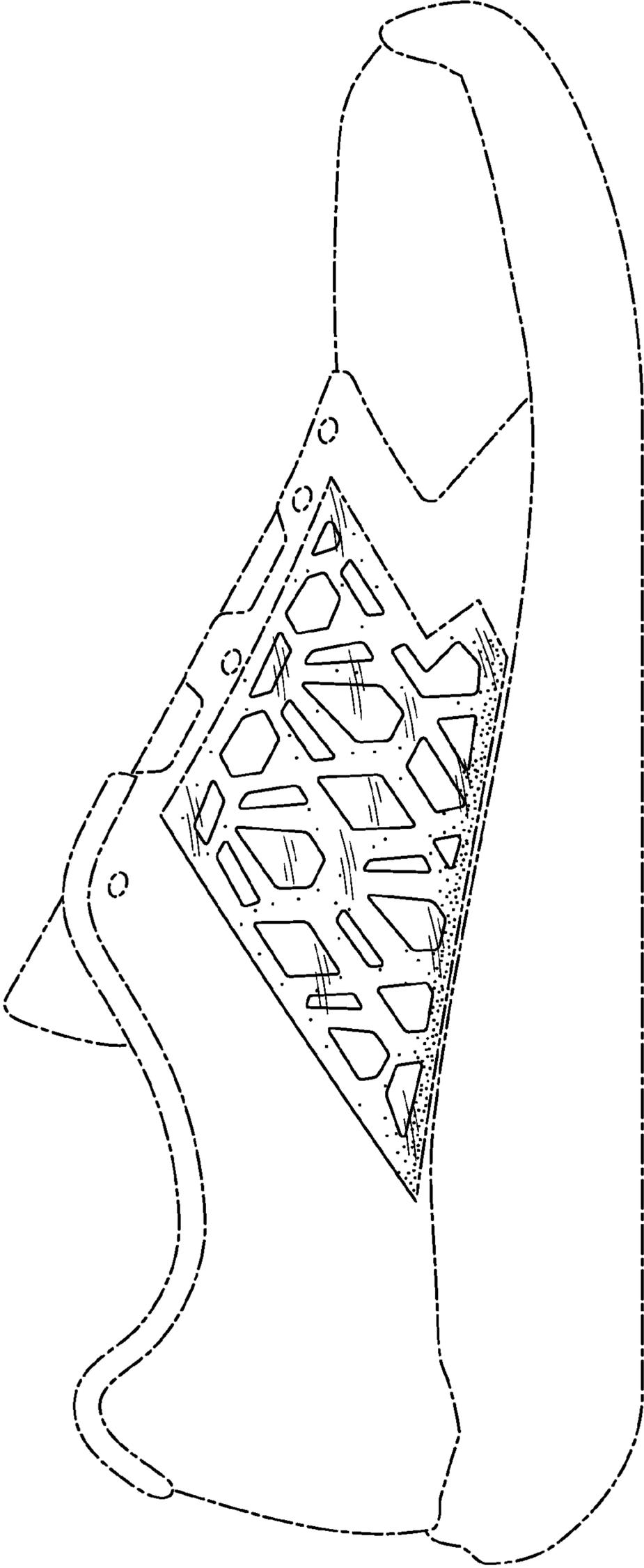


FIG. 2

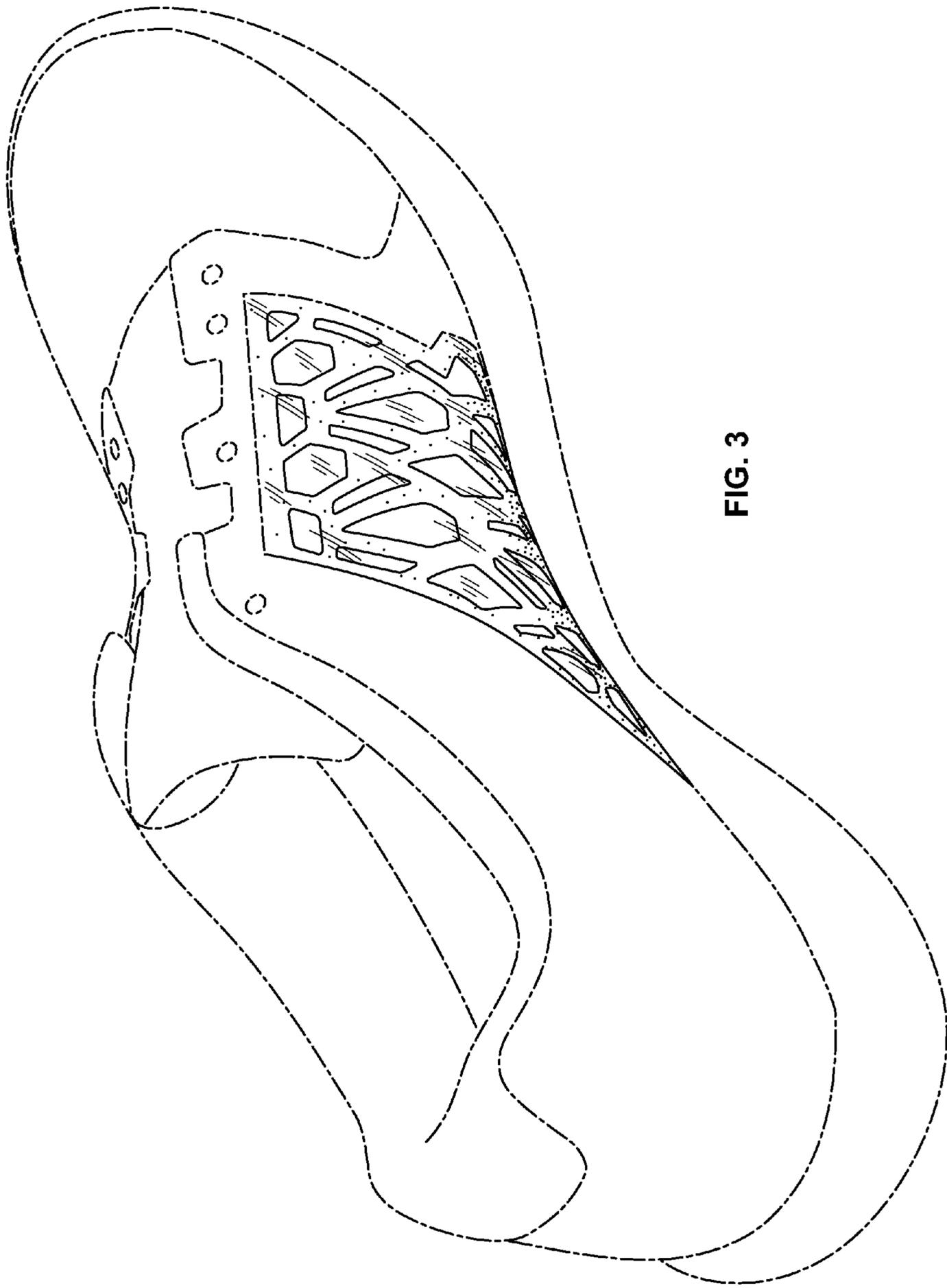


FIG. 3

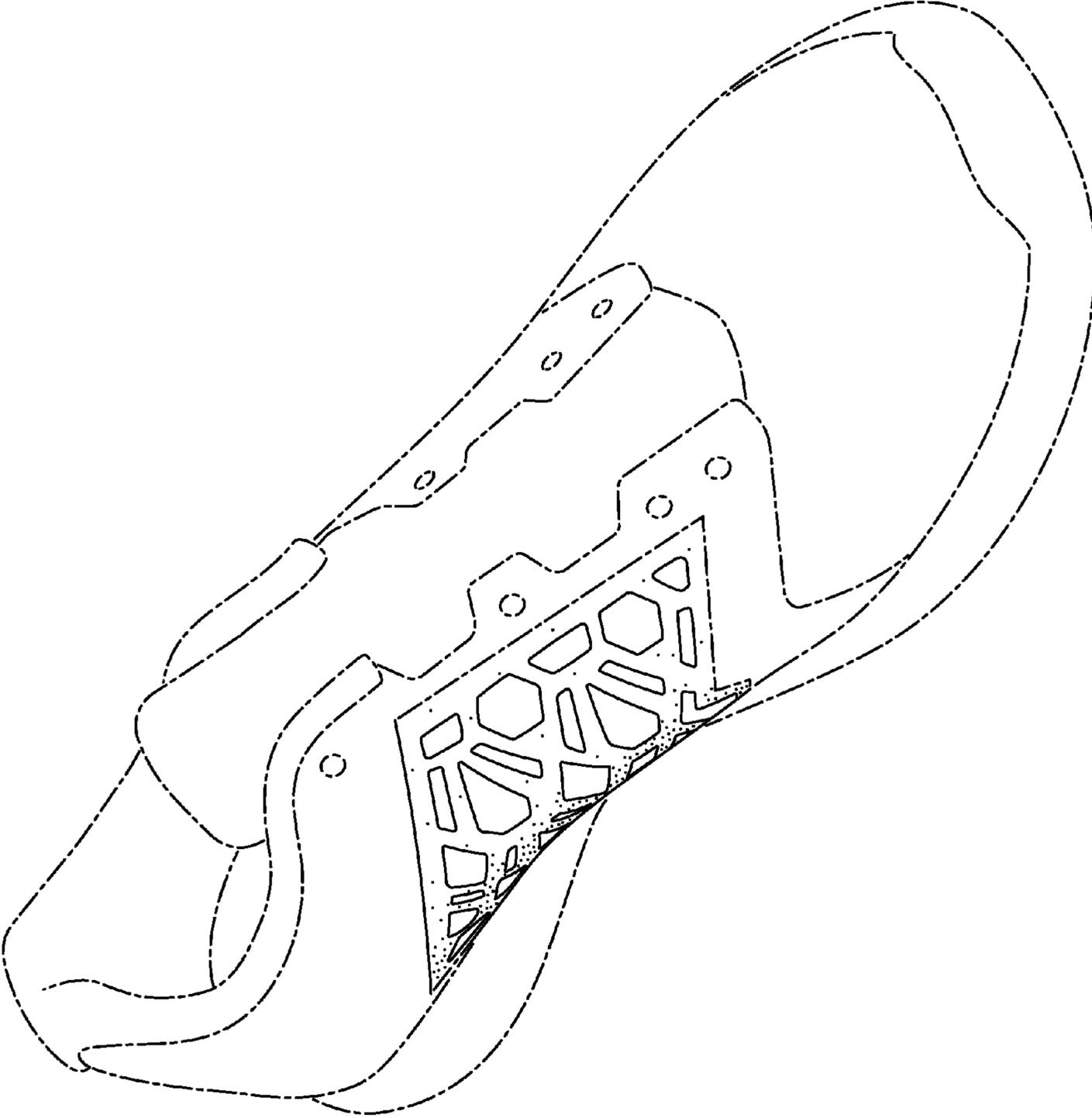


FIG. 4

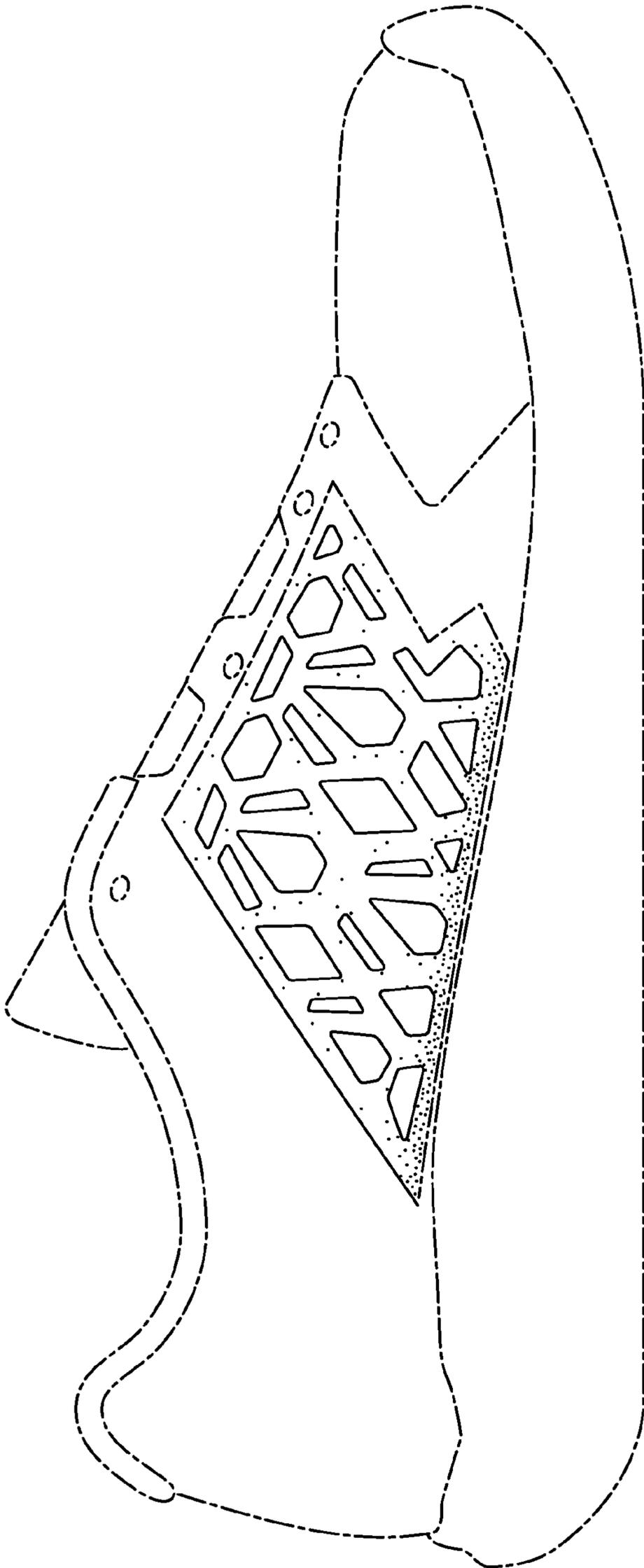


FIG. 5

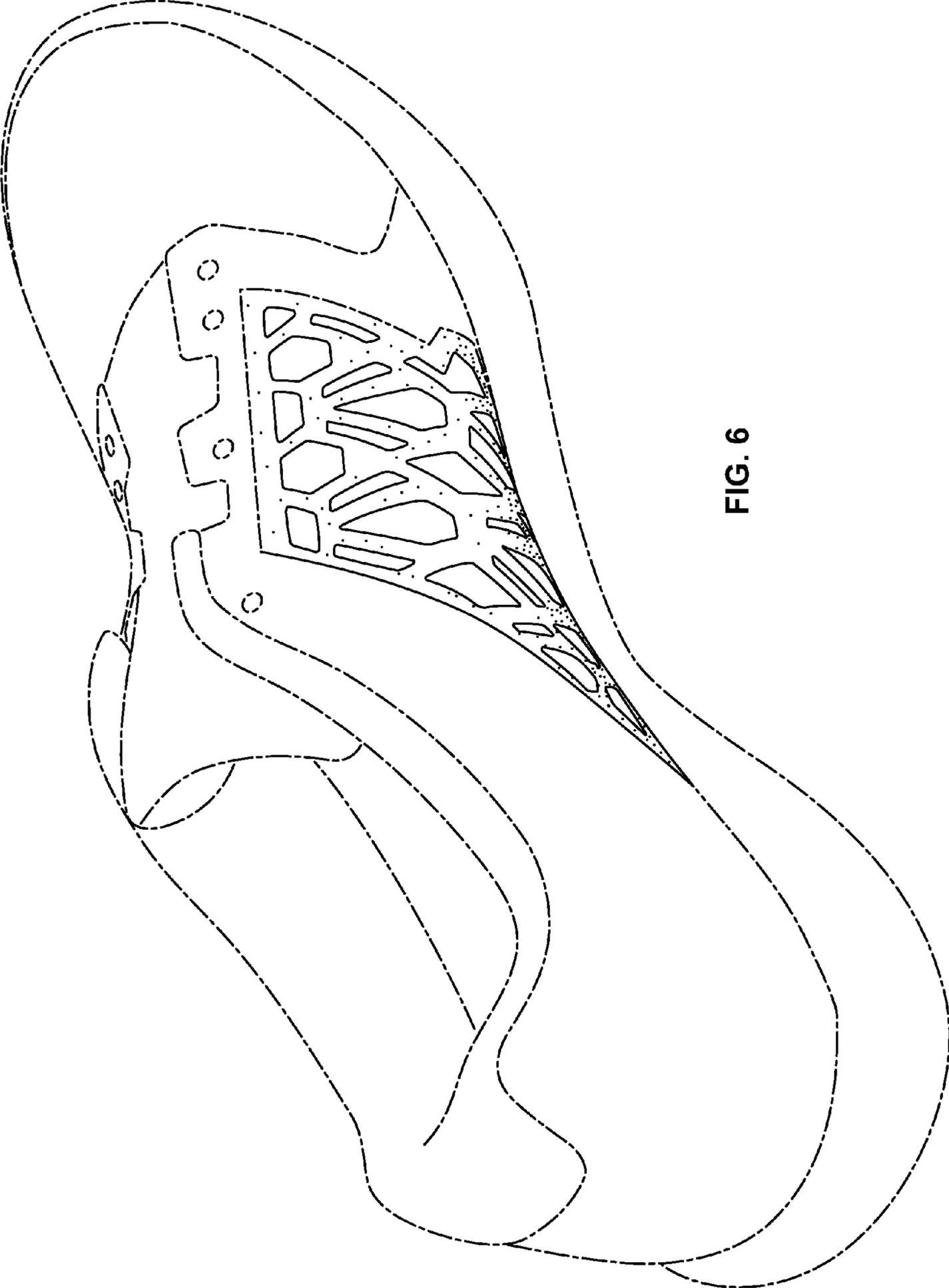


FIG. 6