

US00D737715S

(12) **United States Design Patent**
Coin

(10) **Patent No.:** **US D737,715 S**
(45) **Date of Patent:** **** Sep. 1, 2015**

- (54) **ARTICLE OF JEWELRY**
- (71) Applicant: **ROBERTO COIN S.p.A.**, Vicenza (IT)
- (72) Inventor: **Roberto Coin**, Vicenza (IT)
- (73) Assignee: **ROBERTO COIN S.P.A.** (IT)
- (**) Term: **14 Years**
- (21) Appl. No.: **29/470,557**
- (22) Filed: **Oct. 22, 2013**

5,520,017	A *	5/1996	Vivat	63/28
D375,612	S *	11/1996	Elder	D30/152
D394,411	S *	5/1998	Gozlan	D11/4
D463,307	S *	9/2002	Charriol	D11/3
D470,429	S *	2/2003	Bonnet	D11/3
D473,155	S *	4/2003	Bonnet	D11/26
D512,337	S *	12/2005	Della Valle	D11/4
D514,467	S *	2/2006	Della Valle	D11/4
D567,227	S *	4/2008	Hada	D11/4
7,802,449	B1 *	9/2010	Levitt	63/28
D643,428	S *	8/2011	Janky et al.	D14/344
D703,069	S *	4/2014	Adams et al.	D10/31
D705,111	S *	5/2014	Namazzy	D11/3
D708,089	S *	7/2014	Burbano	D11/6
2009/0071192	A1 *	3/2009	Bauman	63/15
2014/0174124	A1 *	6/2014	Duggal	63/5.1

- (30) **Foreign Application Priority Data**
- Apr. 23, 2013 (EM) 002226084-0001
- Apr. 23, 2013 (EM) 002226084-0002
- (51) **LOC (10) Cl.** **11-01**
- (52) **U.S. Cl.**
- USPC **D11/3**
- (58) **Field of Classification Search**
- USPC D11/1-30, 79, 81, 82, 162, 200, 213,
D11/216, 220; 63/1.11, 1.13, 1.14, 1.15,
63/1.16, 3, 3.1, 3.2, 4, 5.1, 7, 9, 10, 11, 12,
63/15, 15.1, 15.2, 15.3, 15.45, 15.5, 15.9,
63/24, 26, 28, 33; D10/30-32, 38, 46;
D30/151-153; D7/632, 633, 634;
D14/344
- See application file for complete search history.

* cited by examiner

Primary Examiner — Cynthia Ramirez
Assistant Examiner — Llorellys Martinez-Rivera
(74) *Attorney, Agent, or Firm* — The Belles Group, P.C.

- (56) **References Cited**
- U.S. PATENT DOCUMENTS
- 843,006 A * 2/1907 Dover 63/28
- 1,422,819 A * 7/1922 Blaicher 63/15
- 1,687,020 A * 10/1928 Herzog 63/15
- 4,821,533 A * 4/1989 Bonnefoy 63/3
- 5,036,682 A * 8/1991 Kennedy 63/15
- D336,866 S * 6/1993 Tasou D11/4

(57) **CLAIM**
I claim the ornamental design for an article of jewelry, as shown and described.

DESCRIPTION

FIG. 1 is a front perspective view of an article of jewelry in accordance with the present invention;
FIG. 2 is a front view thereof;
FIG. 3 is a rear view thereof;
FIG. 4 is a left-side view thereof;
FIG. 5 is a right-side view thereof;
FIG. 6 is a top view thereof; and,
FIG. 7 is a bottom view thereof.
The claimed design is indicated by the relatively dark portions in the figures, while the relatively light portion shown in FIG. 1 indicates an inner surface of the article of jewelry which forms no part of the claimed design.

1 Claim, 7 Drawing Sheets






Figure 1

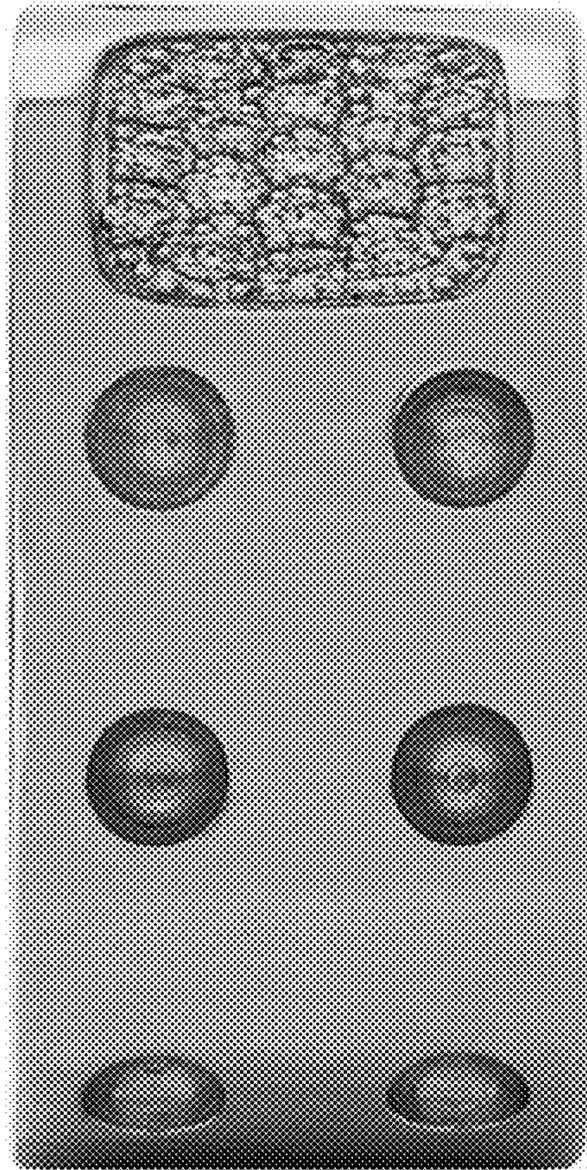


Figure 2

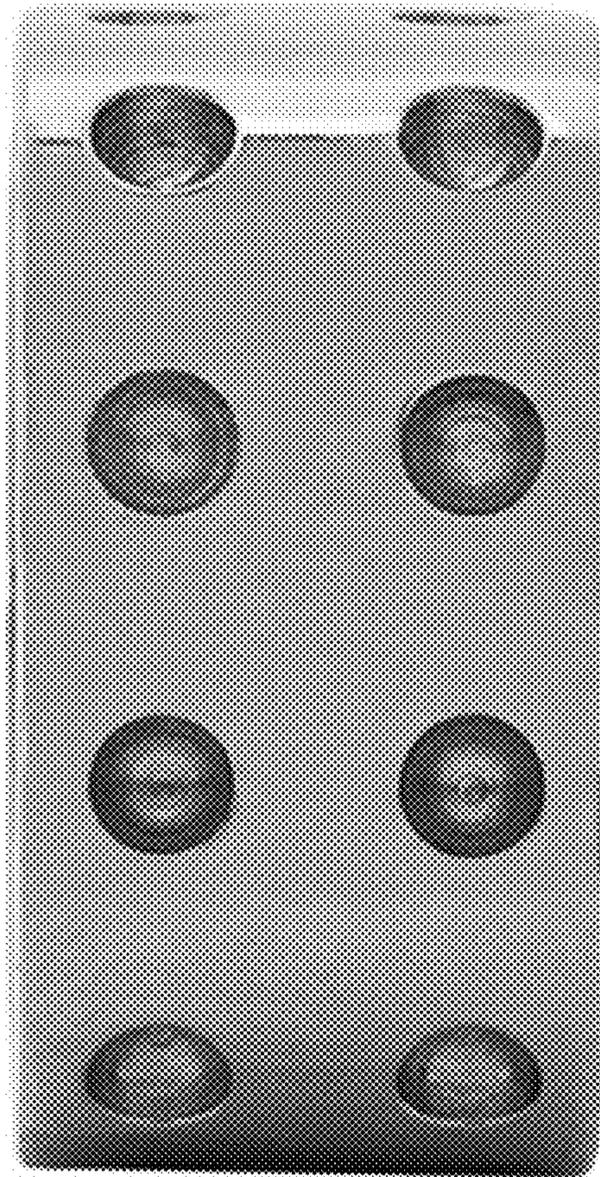


Figure 3



Figure 4




Figure 5

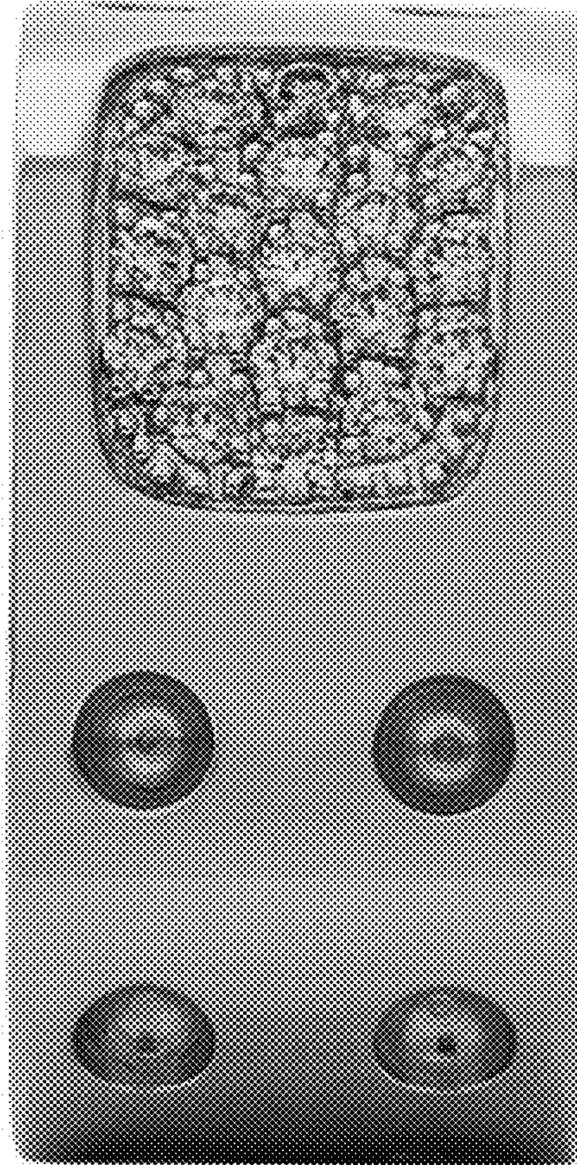


Figure 6

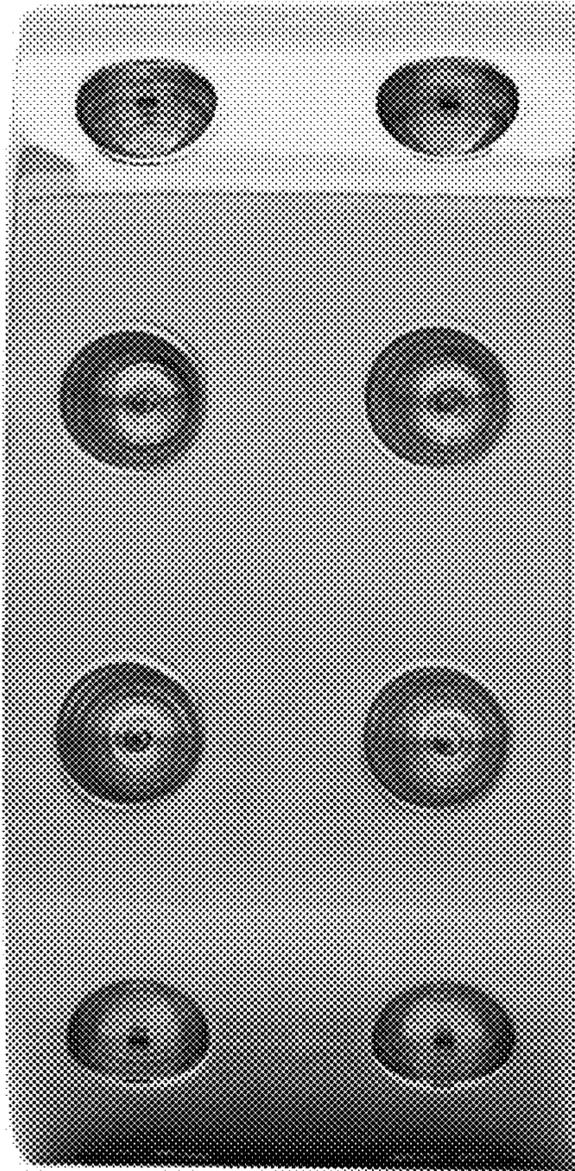


Figure 7