



US00D736098S

(12) **United States Design Patent**  
**Burger et al.**

(10) **Patent No.:** **US D736,098 S**

(45) **Date of Patent:** **\*\* Aug. 11, 2015**

(54) **MULTI-USE BAG**

(71) Applicants: **Chris Burger**, Cologne (DE); **Dieter Gwiasda**, Cologne (DE)

(72) Inventors: **Chris Burger**, Cologne (DE); **Dieter Gwiasda**, Cologne (DE)

(73) Assignee: **BURGER/GWIASDA GBR** (DE)

(\*\*) Term: **14 Years**

(21) Appl. No.: **29/445,646**

(22) Filed: **Feb. 14, 2013**

(51) **LOC (10) Cl.** ..... **09-05**

(52) **U.S. Cl.**  
USPC ..... **D9/703**

(58) **Field of Classification Search**  
USPC ..... D9/702-714, 734, 414-415, 424, 430,  
D9/432; 383/63, 34, 26-27, 104, 121, 73,  
383/9-15, 22, 103, 200, 120; 220/905,  
220/495.03, 495.01, 495.05; D32/30;  
221/27; 206/806, 429; D7/607, 622,  
D7/624.21, 709; 229/114, 116.1, 117;  
D3/303

See application file for complete search history.

(56) **References Cited**

**U.S. PATENT DOCUMENTS**

D278,974 S \* 5/1985 Ray ..... D9/704  
D300,004 S \* 2/1989 Korey ..... D9/704

D335,032 S \* 4/1993 Durkin, III ..... D4/199  
D355,598 S \* 2/1995 Aronhalt ..... D9/415  
D384,273 S \* 9/1997 Willis ..... D9/704  
D395,005 S \* 6/1998 Burton ..... D9/705  
D454,062 S \* 3/2002 Garrant et al. .... D9/415  
D482,614 S \* 11/2003 Countee, Jr. .... D9/430  
D544,369 S \* 6/2007 Liu ..... D9/704  
D545,214 S \* 6/2007 Carter ..... D9/703  
D600,940 S \* 9/2009 Eliš et al. .... D6/407  
D668,159 S \* 10/2012 Althoff ..... D9/711  
D692,774 S \* 11/2013 Cheng ..... D9/704

\* cited by examiner

*Primary Examiner* — Caron D Veynar

*Assistant Examiner* — Abraham Bahta

(74) *Attorney, Agent, or Firm* — Dergosits & Noah LLP;  
Todd A. Noah

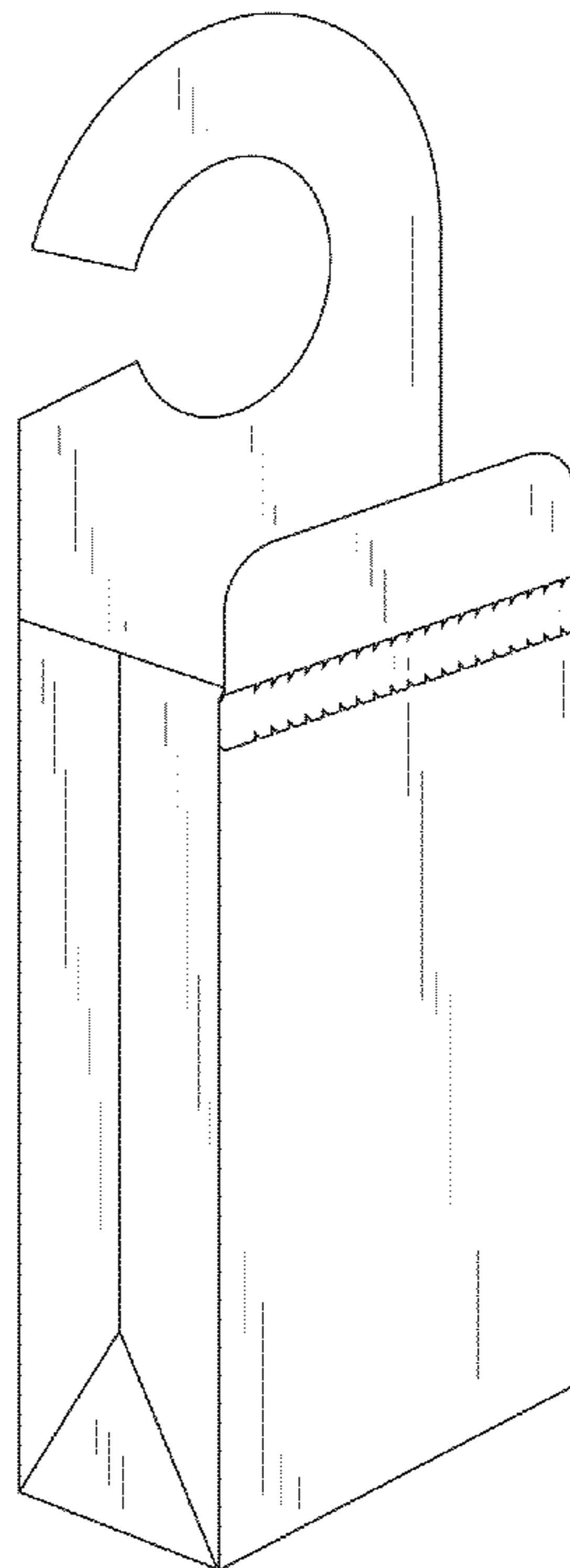
(57) **CLAIM**

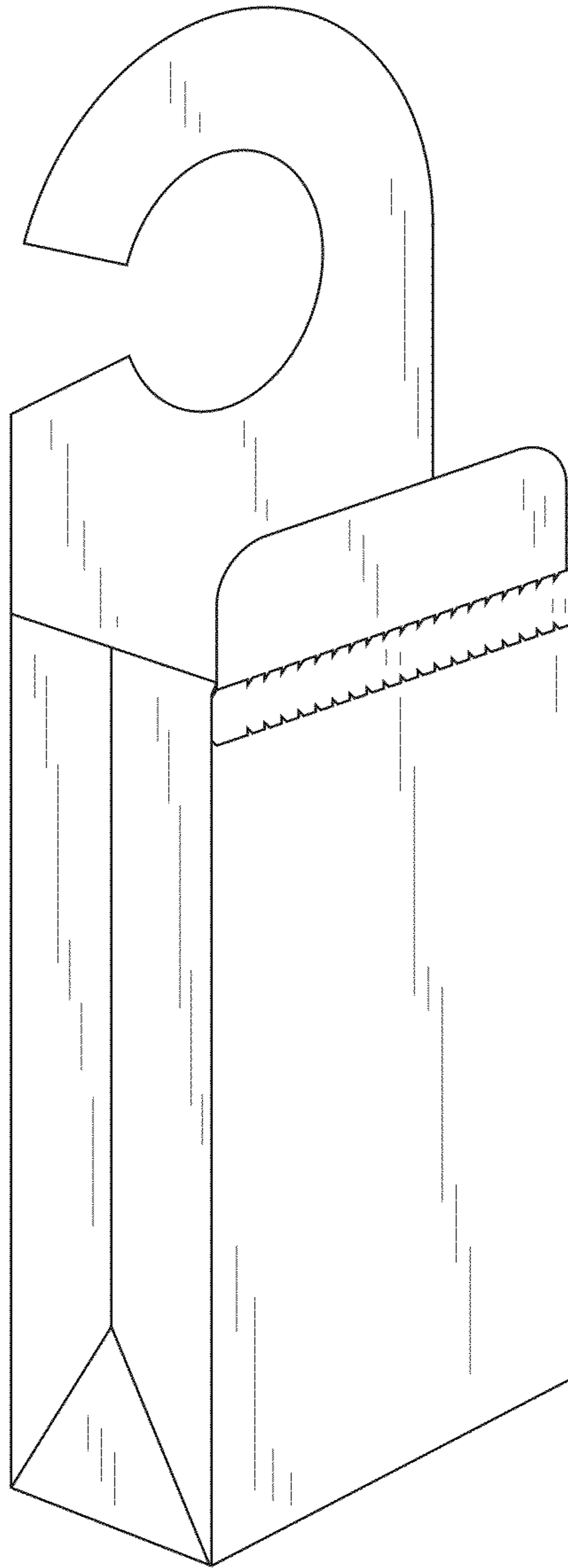
The ornamental design for a multi-use bag, as shown and described.

**DESCRIPTION**

FIG. 1 is a perspective view of the multi-use bag;  
FIG. 2 is a front view of the multi-use bag;  
FIG. 3 is a back view of the multi-use bag;  
FIG. 4 is a right-side view of the multi-use bag;  
FIG. 5 is a left-side view of the multi-use bag, opposite to the view shown in FIG. 4;  
FIG. 6 is a top view of the multi-use bag; and,  
FIG. 7 is a bottom view of the multi-use bag, opposite to the view shown in FIG. 6.

**1 Claim, 3 Drawing Sheets**





**FIG. 1**

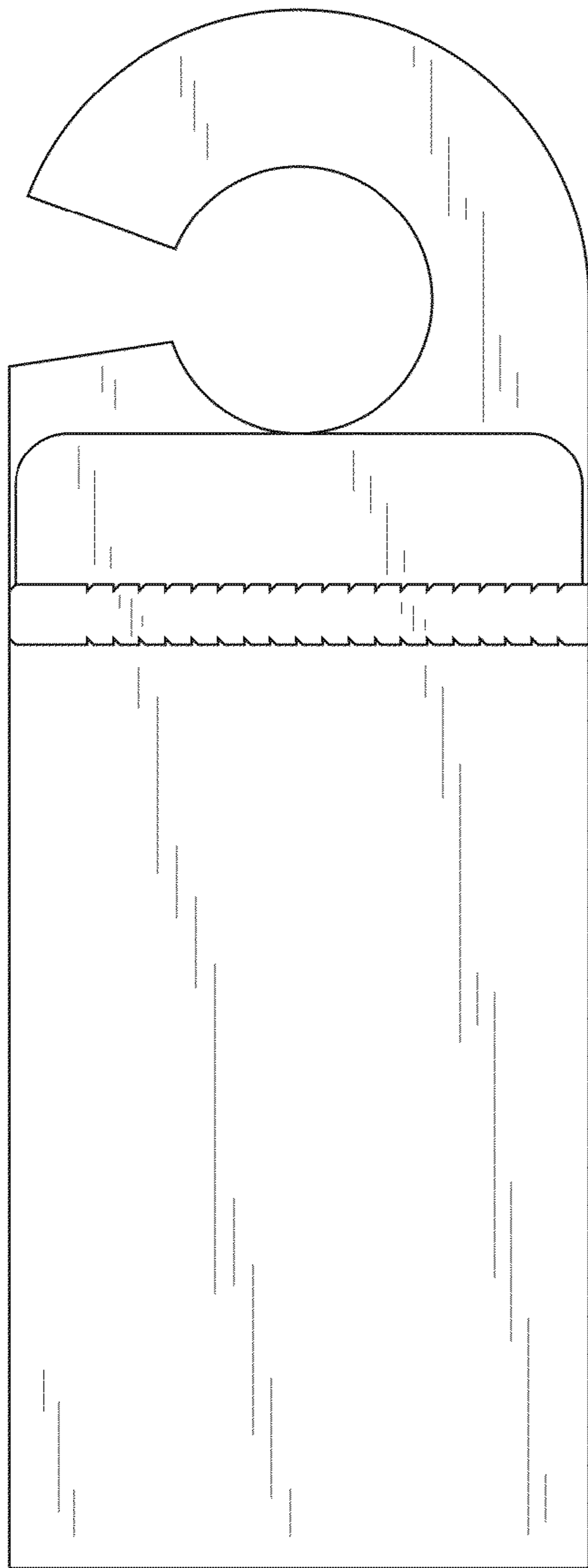


FIG. 2




FIG. 3




FIG. 4




FIG. 5

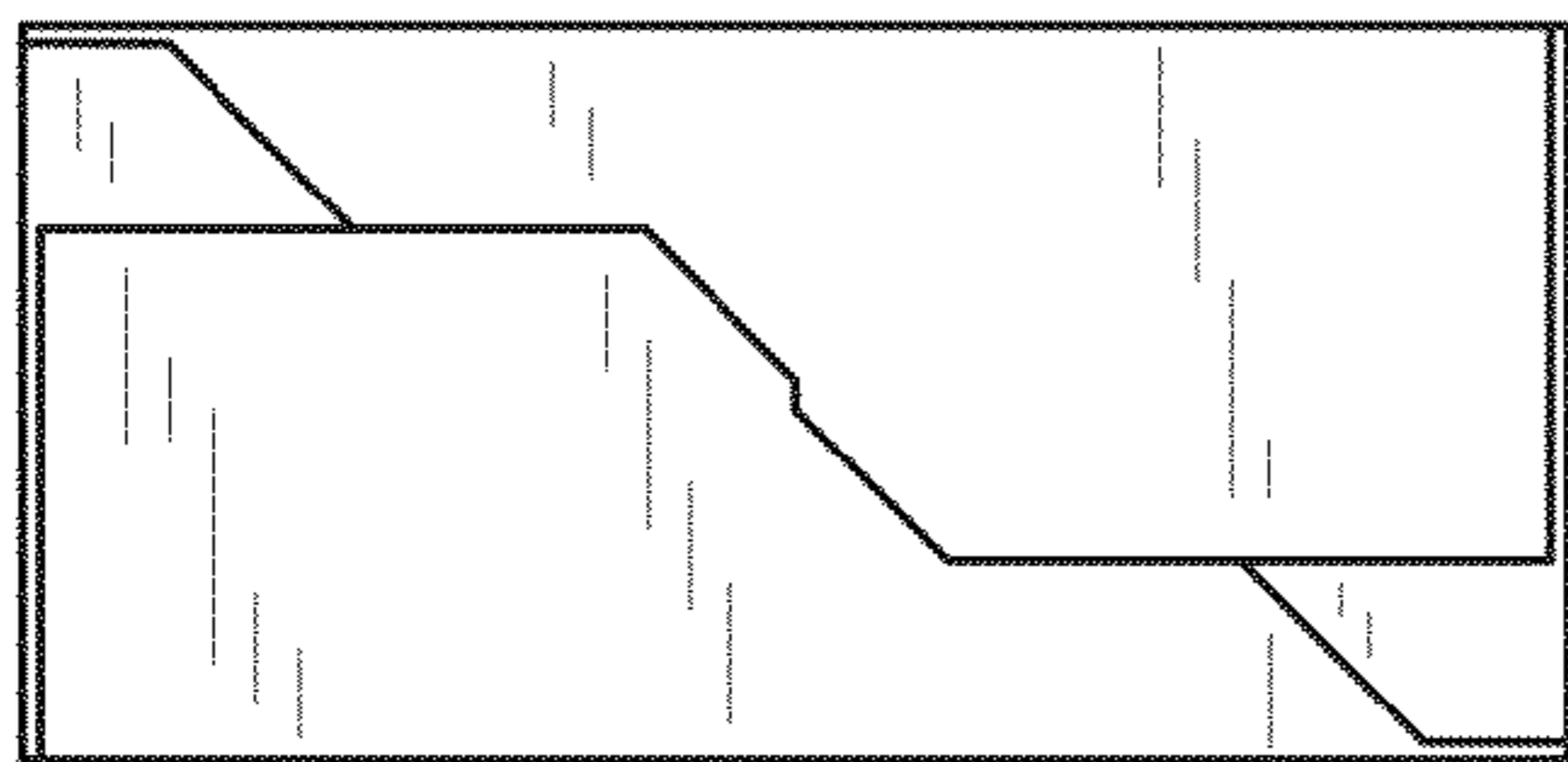


FIG. 6

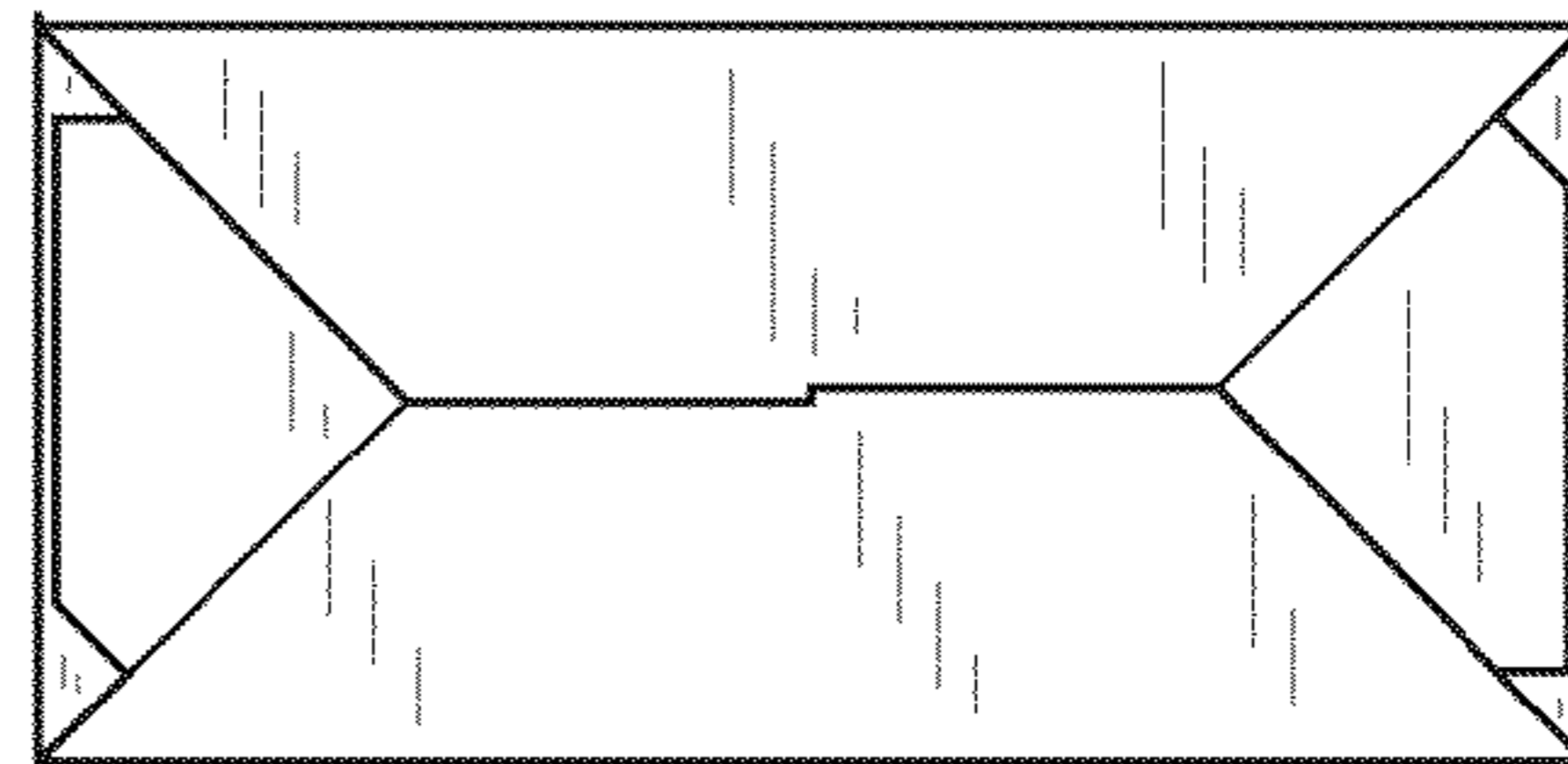


FIG. 7