



US00D733220S

(12) **United States Design Patent**
Ehrlich et al.

(10) **Patent No.:** **US D733,220 S**
(45) **Date of Patent:** **** Jun. 30, 2015**

- (54) **PENCIL WITH STYLUS**
- (71) Applicant: **J.S. Staedtler GmbH & Co. KG,**
Nürnberg (DE)
- (72) Inventors: **André Ehrlich, Fürth (DE); Christian**
Leibeck, Nürnberg (DE); Bastian
Weber, Nürnberg (DE)
- (73) Assignee: **J.S. STAEDTLER GMBH & CO. KG,**
Nürnberg (DE)
- (**) Term: **14 Years**
- (21) Appl. No.: **29/461,605**
- (22) Filed: **Jul. 25, 2013**
- (30) **Foreign Application Priority Data**
Jan. 25, 2013 (EM) 002 172 510
- (51) **LOC (10) Cl.** **19-06**
- (52) **U.S. Cl.**
USPC **D19/186**
- (58) **Field of Classification Search**
USPC D14/411; D19/115-186, 190-204;
24/11 F, 11 P, 11 R; 401/52, 99, 192,
401/195, 196
See application file for complete search history.
- (56) **References Cited**
U.S. PATENT DOCUMENTS
1,957,366 A * 5/1934 Stockman 401/195
2,595,974 A * 5/1952 Norlin 24/11 P

D392,316 S *	3/1998	Verhaeghe	D19/49
D459,393 S *	6/2002	Verhaeghe	D19/43
D500,338 S *	12/2004	Kommer	D19/43
D500,521 S *	1/2005	Hautzinger et al.	D19/51
D504,154 S *	4/2005	Collin	D19/49
D516,625 S *	3/2006	Bertheaux	D19/51
D527,049 S *	8/2006	Bhavnani	D19/36
D548,280 S *	8/2007	Shimizu	D19/48
D622,768 S *	8/2010	Tissier	D19/46
D628,629 S *	12/2010	Liu	D19/36
D628,636 S *	12/2010	Wang	D19/48
D645,083 S *	9/2011	Stukenkemper	D19/48
D659,758 S *	5/2012	Kim	D19/48
D662,986 S *	7/2012	Liu	D19/51
D667,883 S *	9/2012	Chen	D19/51
D679,322 S *	4/2013	Martin	D19/48
D685,426 S *	7/2013	Liu	D19/51
D700,656 S *	3/2014	Schweig	D19/168
D700,657 S *	3/2014	Schweig	D19/174
D701,267 S *	3/2014	Schweig	D19/170
D701,268 S *	3/2014	Schweig	D19/174
D703,751 S *	4/2014	Schweig	D19/168

* cited by examiner

Primary Examiner — Elizabeth Albert

(74) *Attorney, Agent, or Firm* — Lucas & Mercanti, LLP;
Klaus P. Stoffel

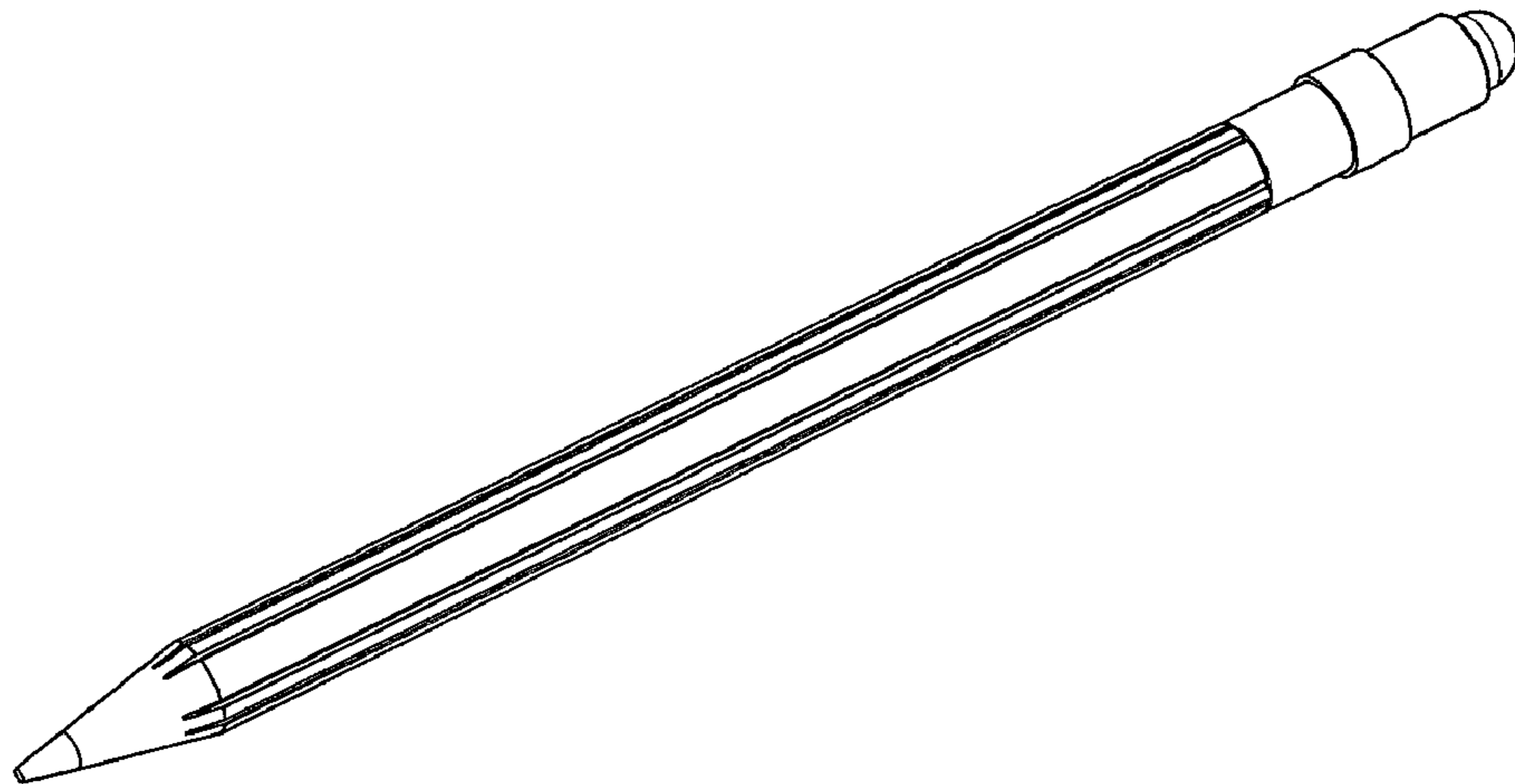
(57) **CLAIM**

The ornamental design for a pencil with stylus, as shown and described.

DESCRIPTION

FIG. 1 is a perspective view of the pencil with stylus of the present invention; and, FIG. 2 is a side view thereof.

1 Claim, 2 Drawing Sheets






FIGURE 1




FIGURE 2