

US00D726584S

(12) **United States Design Patent**
Lee et al.

(10) **Patent No.:** **US D726,584 S**
(45) **Date of Patent:** **** Apr. 14, 2015**

(54) **TRANSPARENT FLOWERPOT**

FOREIGN PATENT DOCUMENTS

(71) Applicant: **Samsung Display Co., Ltd.**, Yongin,
Gyeonggi-Do (KR)

JP 3084897 12/2001
KR 30-0538662 9/2009

(72) Inventors: **Ju-An Lee**, Seoul (KR); **Sung-Hoon Lee**, Seoul (KR); **Joon-Hee Song**, Seoul (KR); **Min-Hyung Lee**, Yongin (KR)

OTHER PUBLICATIONS

Internet: Publication Date: Before Nov. 25, 2012; Address: <http://www.tuvie.com/wp-content/uploads/pot-moots-by-matej-korytar2.jpg>.
Registration No. KR 300538662S; Applicant: Moon Eungsik; Application Date: Sep. 3, 2008; Registration Date: Aug. 27, 2009; Flowerpot Supporter.

(73) Assignee: **Samsung Display Co., Ltd.**, Yongin-si (KR)

(**) Term: **14 Years**

* cited by examiner

(21) Appl. No.: **29/454,314**

Primary Examiner — Robert M Spear
Assistant Examiner — Marissa J Cash

(22) Filed: **May 8, 2013**

(74) *Attorney, Agent, or Firm* — Christie, Parker & Hale, LLP

(30) **Foreign Application Priority Data**

Apr. 10, 2013 (KR) 30-2013-0018698

(51) **LOC (10) Cl.** **11-02**

(57) **CLAIM**

(52) **U.S. Cl.**
USPC **D11/152**

The ornamental design for a transparent flowerpot, as shown and described.

(58) **Field of Classification Search**

CPC A01G 9/02; B67D 1/08; B67D 1/0829; B67D 7/346; A47G 19/2205; B65D 85/52; B65D 85/505; B65D 65/04; B65D 1/0223
USPC D6/403-405, 556-558; D7/300, 500; D11/143-156, 164; D19/77, 80, 81, D19/84; D26/9-11, 16, 19; D34/1, 2, 4-6; D99/5, 19; 47/17, 32.7, 33, 39, 41.01, 47/41.1, 41.11-41.15, 44-47, 63, 65.5, 47/65.9, 66.1, 66.2, 66.6, 66.7, 67-71

DESCRIPTION

See application file for complete search history.

FIG. 1 is a front perspective view of the transparent flowerpot; FIG. 2 is a front elevation view thereof; FIG. 3 is a rear elevation view thereof; FIG. 4 is a left side elevation view thereof; FIG. 5 is a right side elevation view thereof; FIG. 6 is a top plan view thereof; FIG. 7 is a bottom plan view thereof; and, FIG. 8 is an exemplary diagram of the use of the transparent flowerpot thereof in which an image is displayed on a portion of the transparent flowerpot and a flower is planted in the transparent flowerpot, shown from a different perspective than FIG. 1.

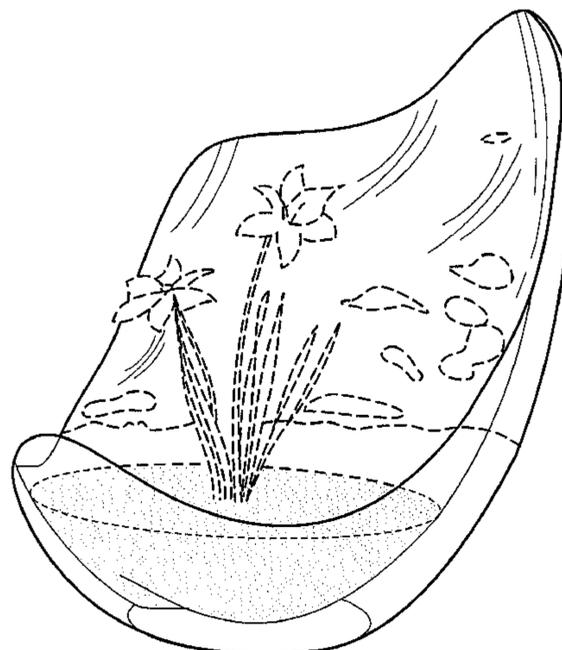
(56) **References Cited**

U.S. PATENT DOCUMENTS

D174,819 S * 5/1955 Kritchever D27/135
D202,647 S * 10/1965 Miller D26/11
D566,363 S * 4/2008 Lown et al. D34/1
D619,421 S * 7/2010 France et al. D7/586
D684,429 S * 6/2013 Lion et al. D7/543

The broken lines in the drawings are for illustrative purpose only and form no part of the claimed design.

1 Claim, 5 Drawing Sheets



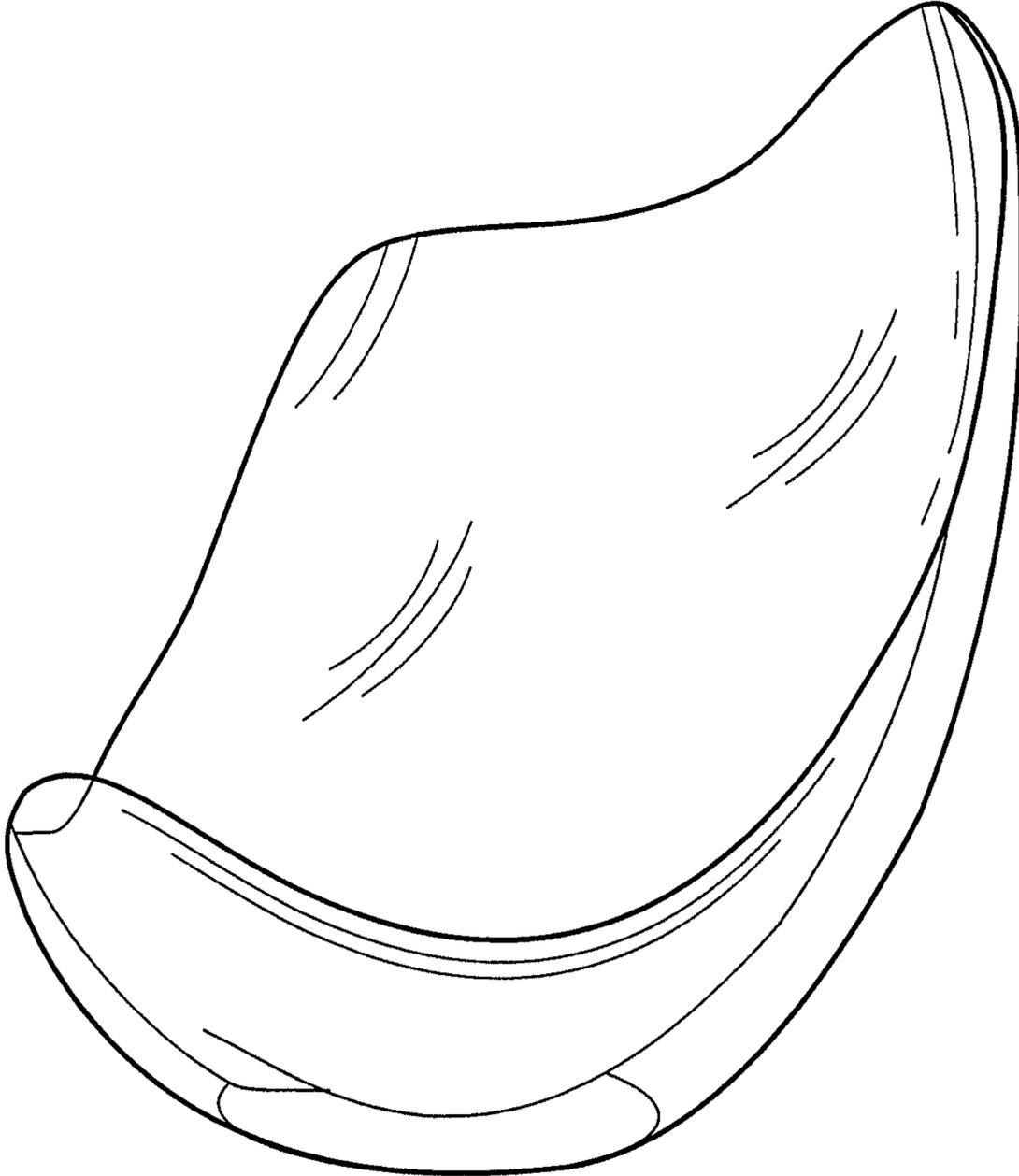


FIG. 1

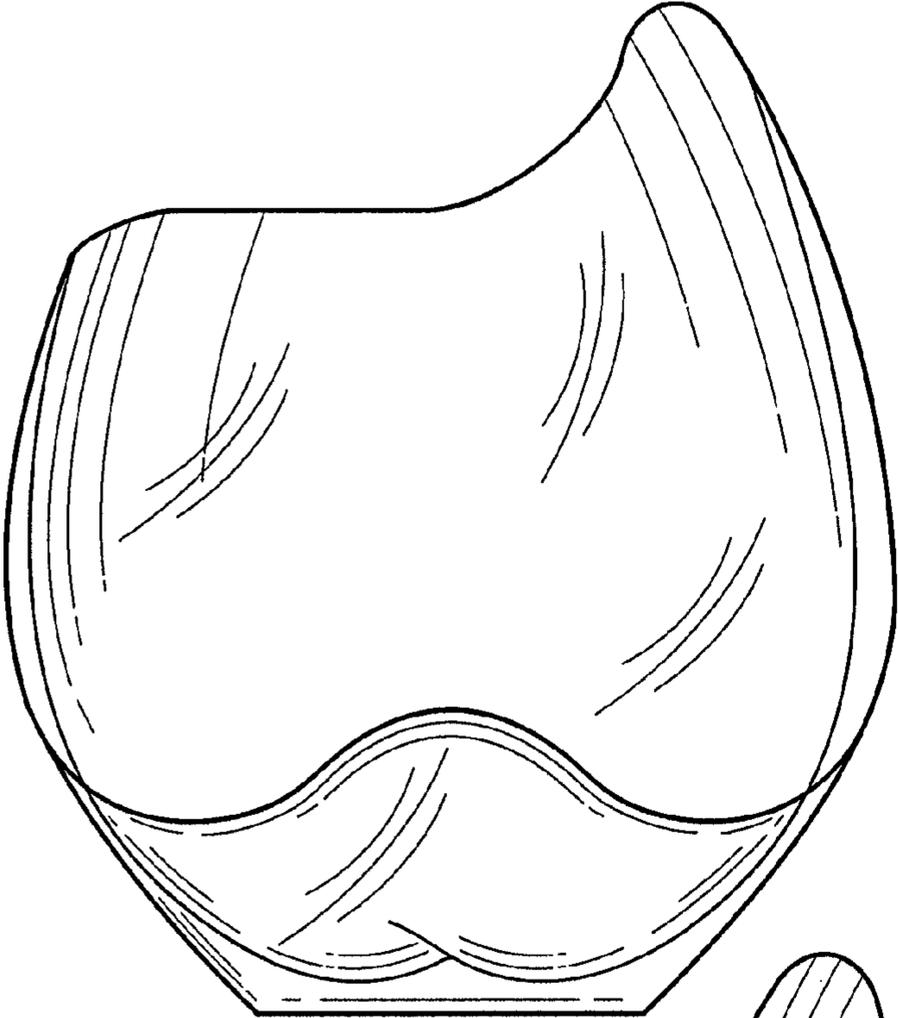


FIG. 2

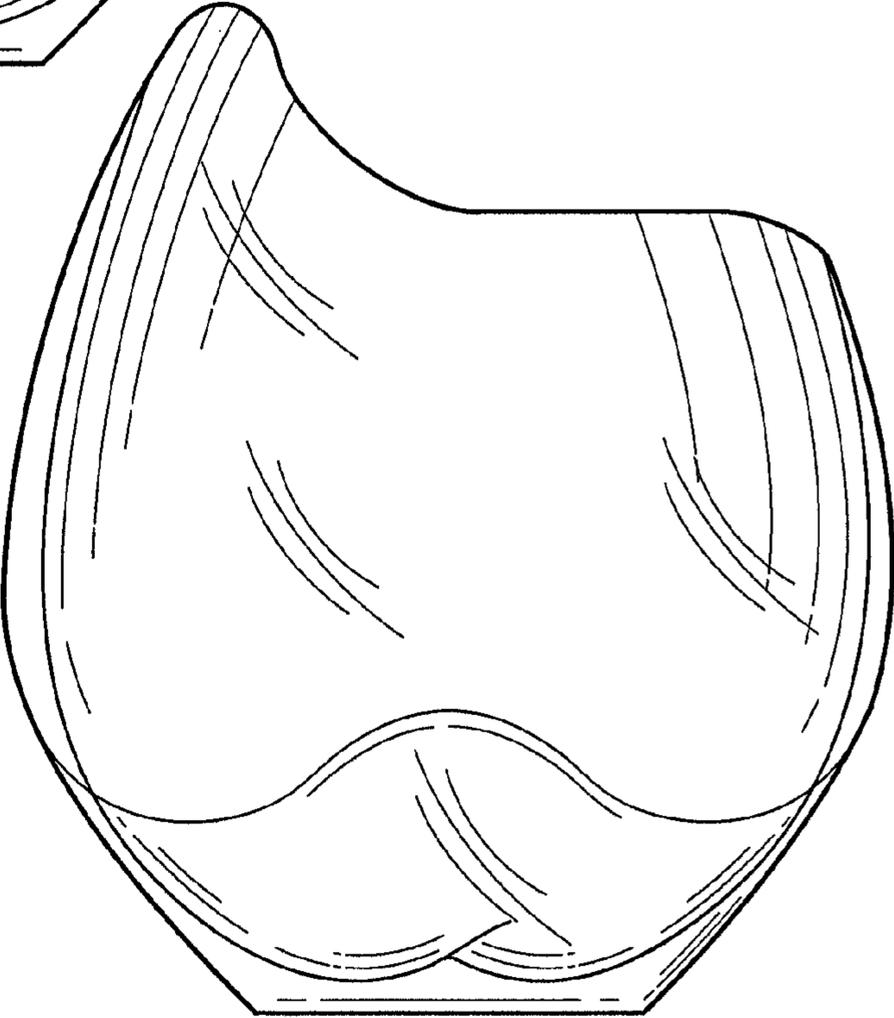


FIG. 3

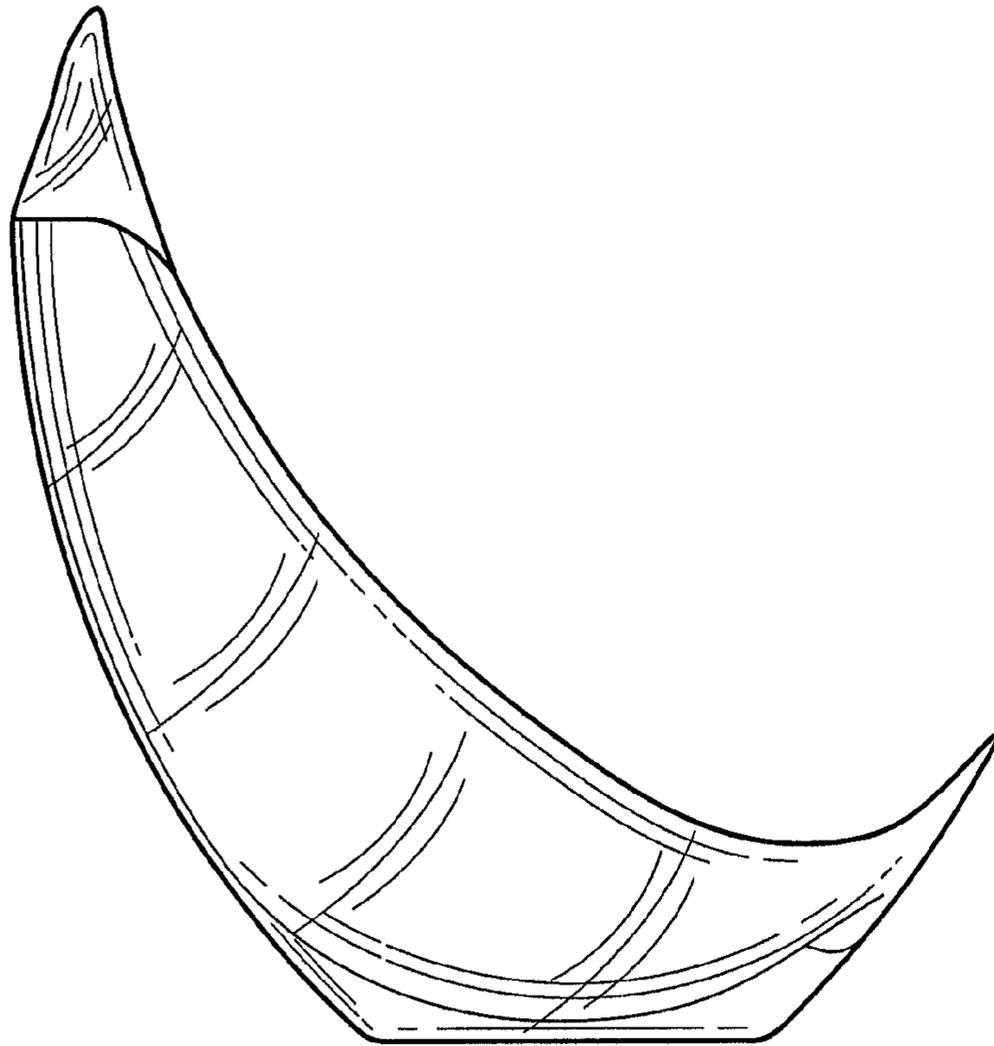


FIG. 4

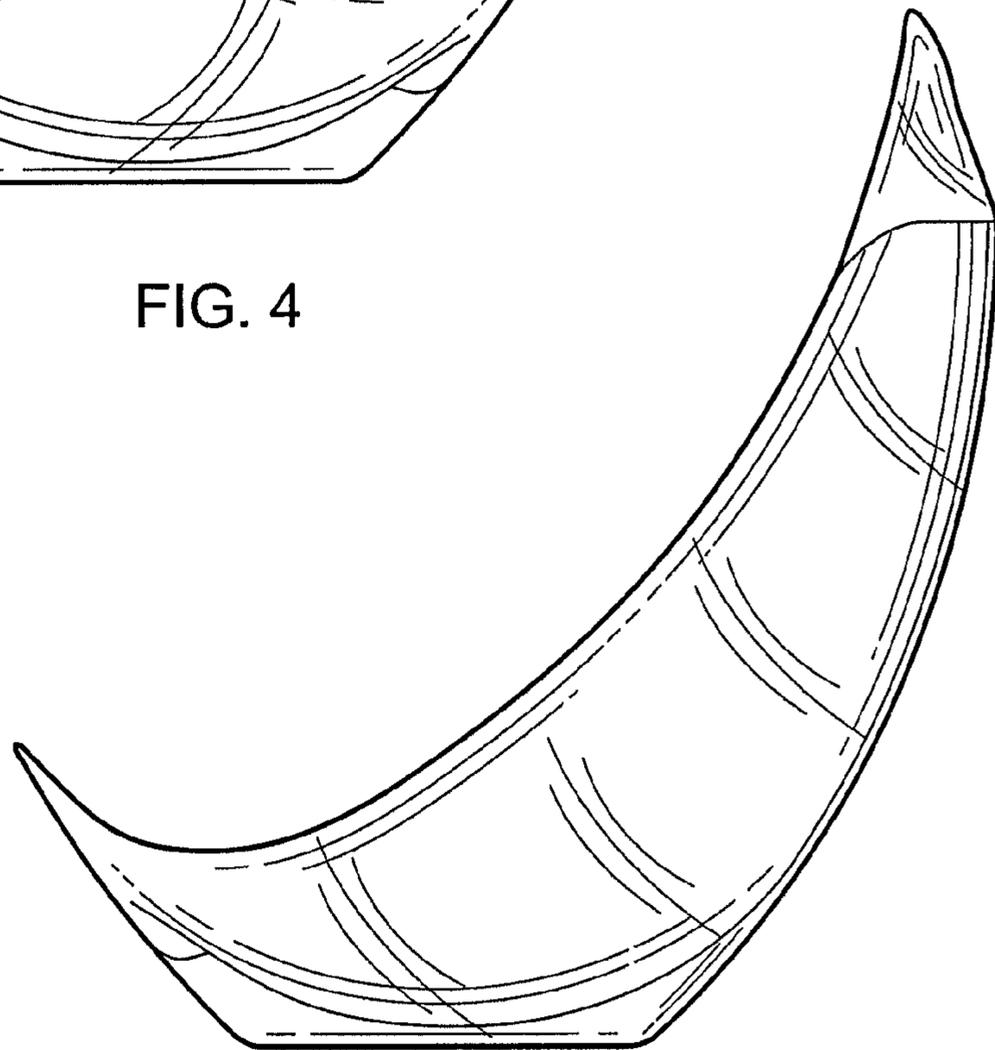


FIG. 5

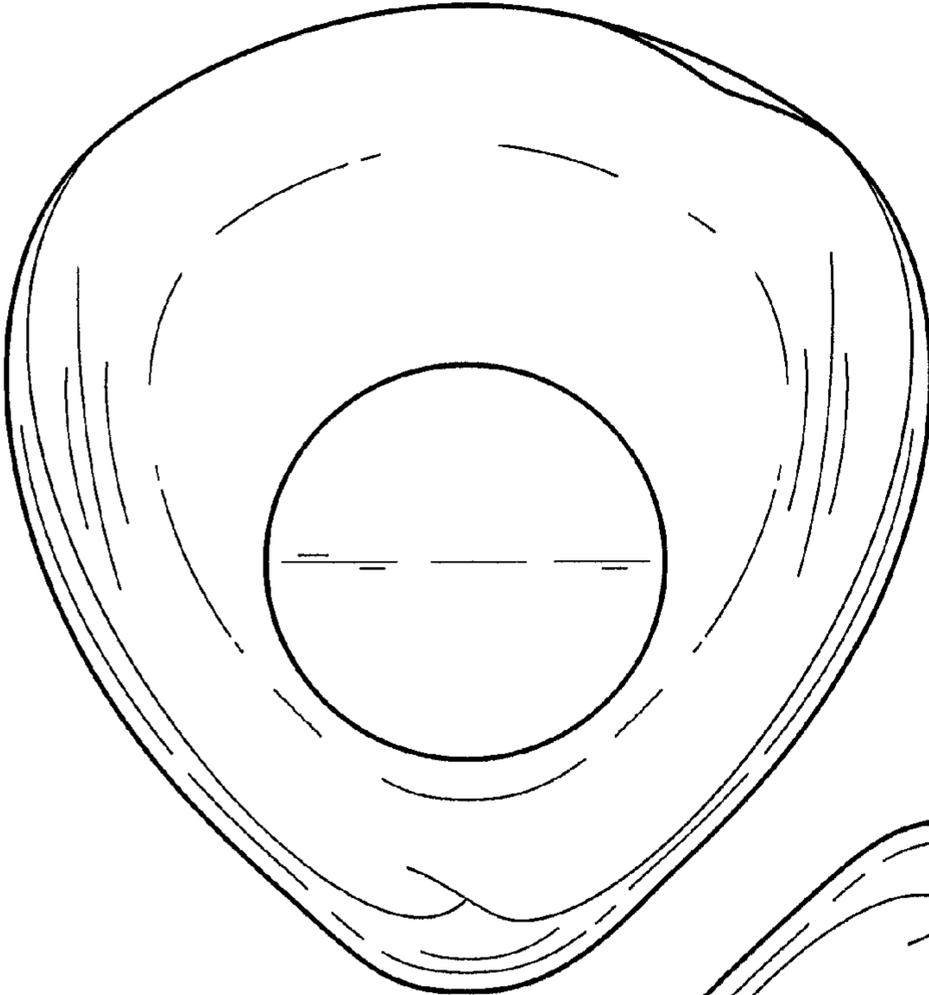


FIG. 6

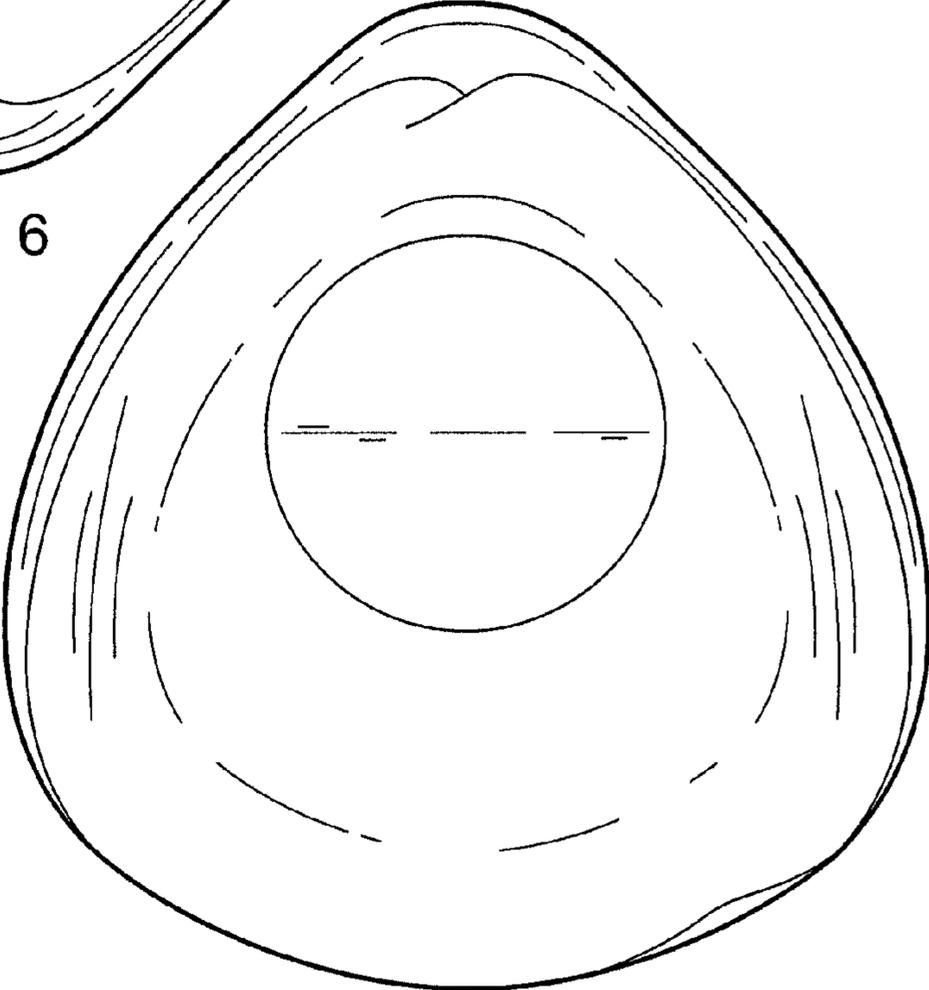


FIG. 7

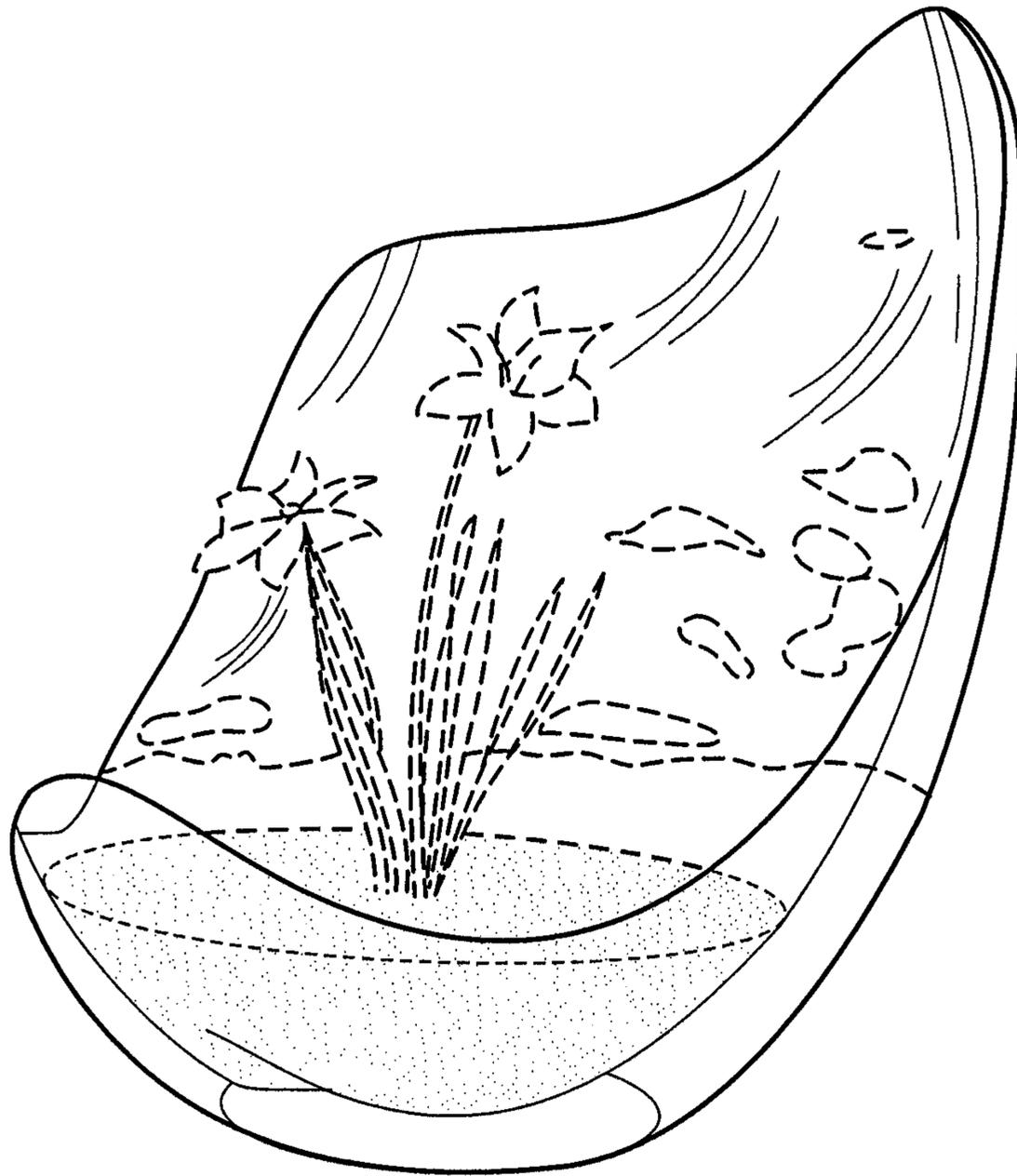


FIG. 8