



US00D714668S

(12) **United States Design Patent**
Loeb

(10) **Patent No.:** **US D714,668 S**
(45) **Date of Patent:** **** Oct. 7, 2014**

(54) **SAFETY AND FITNESS ARTICLE OF MANUFACTURE**

(71) Applicant: **Raymond C. Loeb**, Pine Bush, NY (US)

(72) Inventor: **Raymond C. Loeb**, Pine Bush, NY (US)

(**) Term: **14 Years**

(21) Appl. No.: **29/442,667**

(22) Filed: **Apr. 16, 2013**

(51) **LOC (10) Cl.** **10-04**

(52) **U.S. Cl.**
USPC **D10/98**

(58) **Field of Classification Search**

CPC A63B 24/00; A63B 2220/14; A63B 71/06;
A63B 26/00; A63B 24/0075; A63B
2071/0663; A41D 1/002; A44C 5/0015;
A44C 5/102; A44C 5/14; A44C 5/02; A61B
19/44; A61B 2019/446

USPC D10/65, 70, 97, 98; 2/170, 125; 40/633,
40/665; 59/80; 63/15.7; 340/407.1, 665

See application file for complete search history.

(56) **References Cited**

U.S. PATENT DOCUMENTS

D81,132 S	5/1930	Gebauer	
2,265,094 A	12/1941	Wolfe	
5,361,169 A	11/1994	Deal	
D483,912 S	12/2003	Prince et al.	
7,041,032 B1 *	5/2006	Calvano	482/4
D550,107 S *	9/2007	Leung	D10/70
D584,972 S *	1/2009	Aeberhard et al.	D10/70

7,793,361 B2 *	9/2010	Ishihara et al.	2/170
8,098,141 B2 *	1/2012	Vanska et al.	340/407.1
8,296,983 B2 *	10/2012	Padgett et al.	40/633
8,677,515 B2 *	3/2014	Ishihara et al.	2/170
2003/0159463 A1 *	8/2003	Rosenberg	63/15.7

* cited by examiner

Primary Examiner — Antoine D Davis

(74) *Attorney, Agent, or Firm* — Paul R. Martin

(57) **CLAIM**

The ornamental design for a safety and fitness article of manufacture, as shown and described.

DESCRIPTION

FIG. 1 is perspective view of one side of the article of manufacture of my new design.

FIG. 2 is a perspective view of the opposite side thereof.

FIG. 3 is a top plan view of the article shown in FIG. 1.

FIG. 4 is an elevational view of the front thereof.

FIG. 5 is bottom plan view of the article shown in FIG. 2.

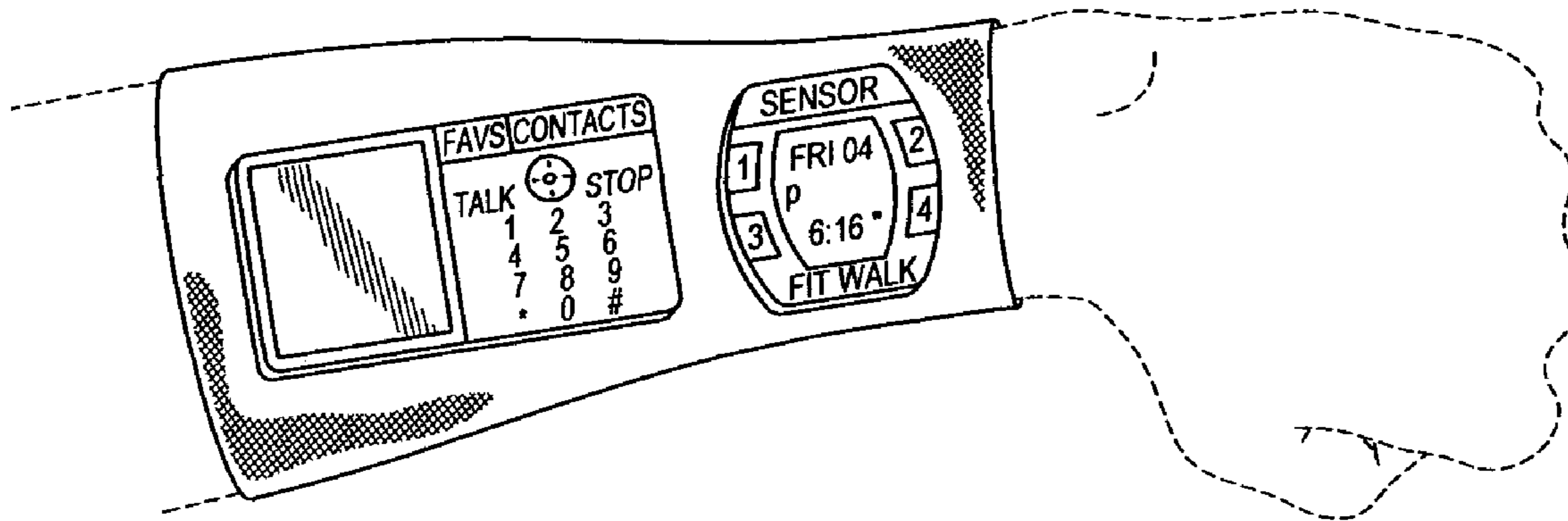
FIG. 6 is an elevational view of the front of the article shown in FIG. 2.

FIG. 7 is an elevational view of the left end of the article shown in FIG. 1; and,

FIG. 8 is an elevational view of the opposite end thereof.

The broken line figures depicting closed hands as shown in FIGS. 1 and 2, are environmental elements and do not form a part of my new design.

1 Claim, 3 Drawing Sheets



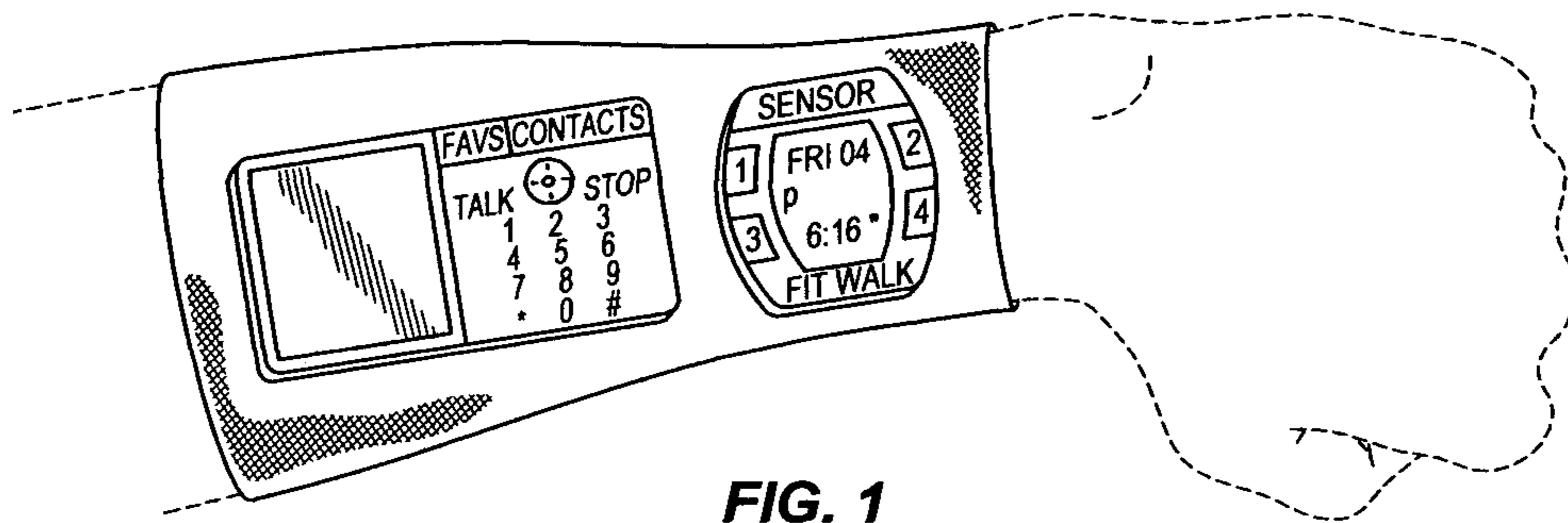


FIG. 1

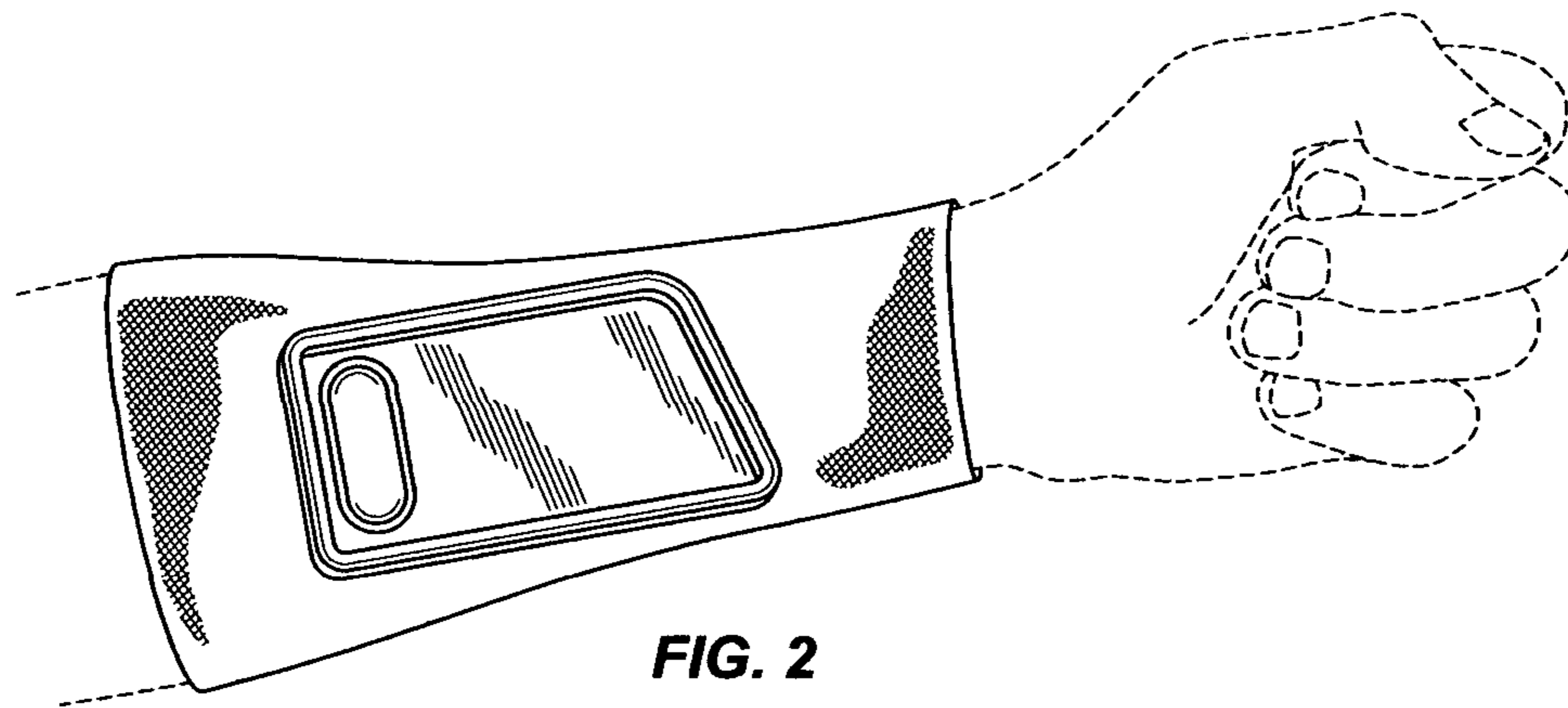


FIG. 2




FIG. 3

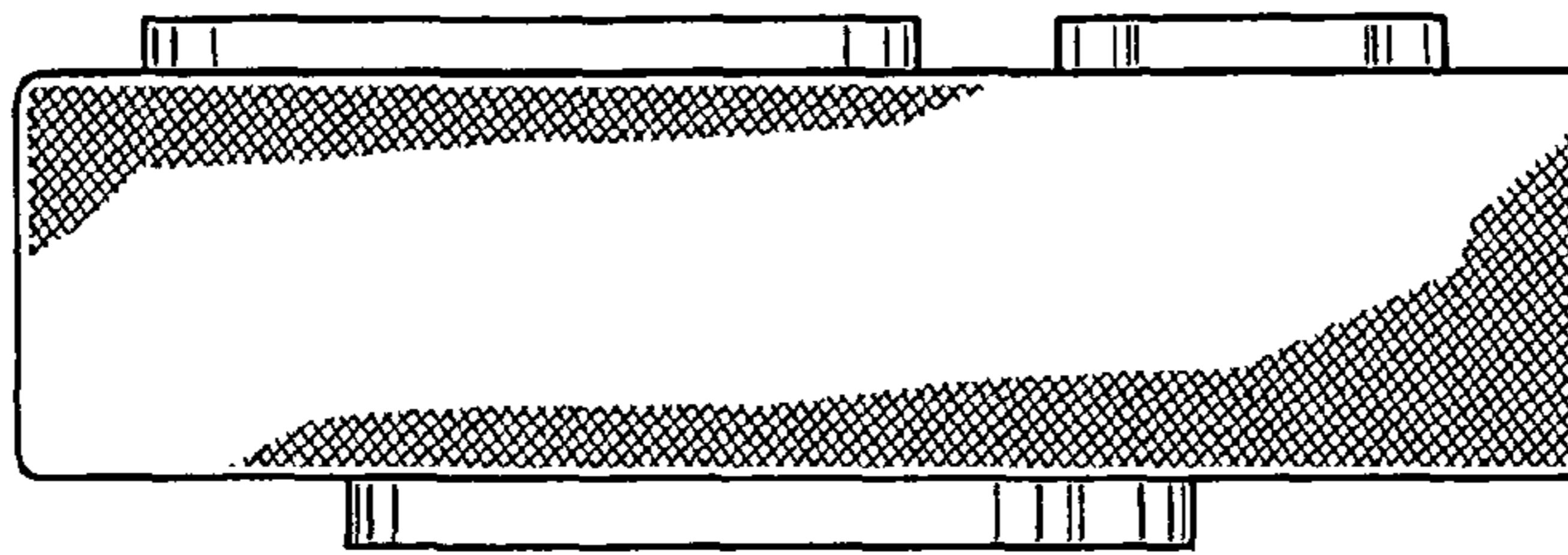


FIG. 4

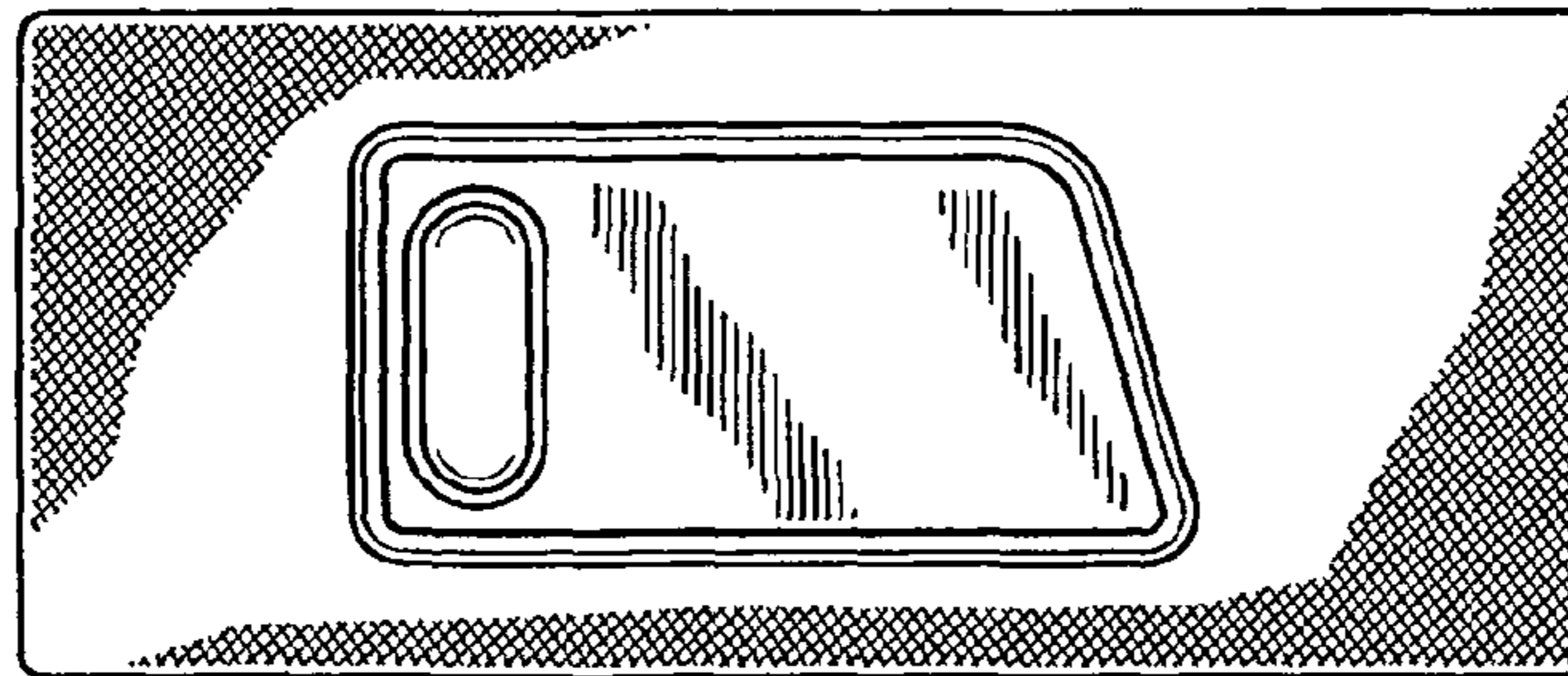


FIG. 5

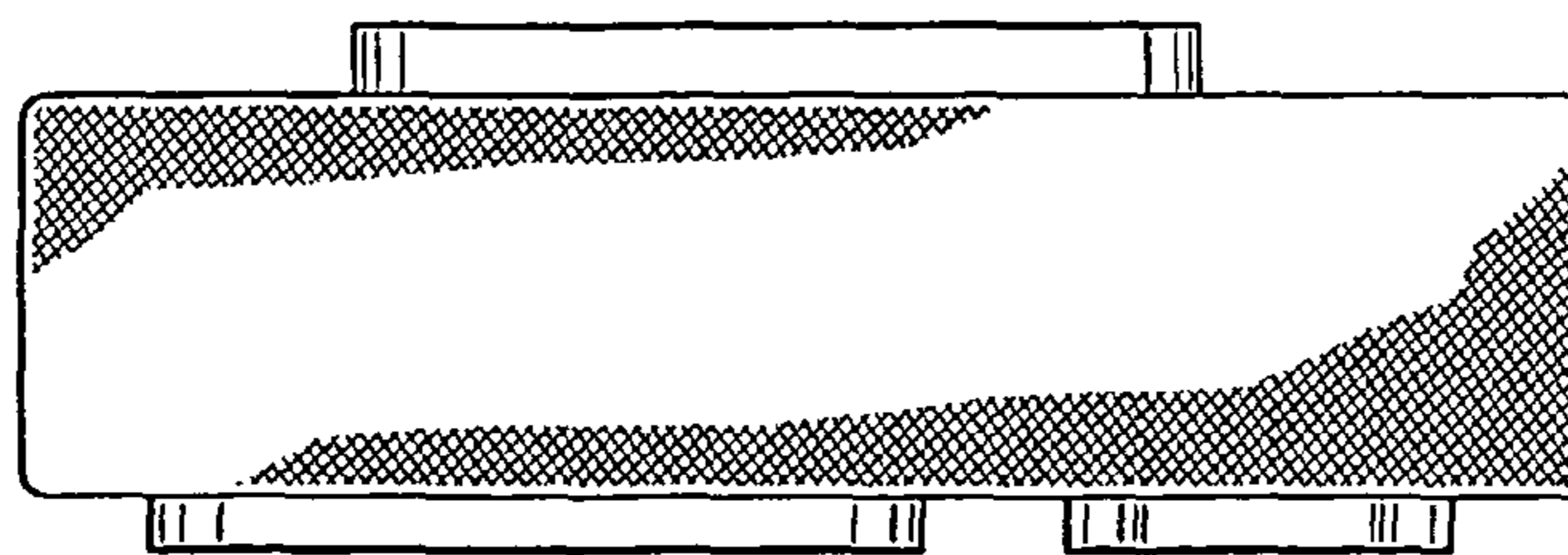


FIG. 6




FIG. 7




FIG. 8