



US00D714067S

(12) **United States Design Patent**
Hughes

(10) **Patent No.:** **US D714,067 S**

(45) **Date of Patent:** **** Sep. 30, 2014**

(54) **SHEET MATERIAL**

(71) Applicant: **The Procter & Gamble Company,**
Cincinnati, OH (US)

(72) Inventor: **Jeanne Marie Hughes,** Loveland, OH
(US)

(73) Assignee: **The Procter & Gamble Company,**
Cincinnati, OH (US)

(**) Term: **14 Years**

(21) Appl. No.: **29/464,339**

(22) Filed: **Aug. 15, 2013**

(51) **LOC (10) Cl.** **05-06**

(52) **U.S. Cl.**
USPC **D5/99**

(58) **Field of Classification Search**
USPC D5/1-3, 11, 21, 30, 43, 44, 46, 53,
D5/56-63, 99; D6/585, 612, 613, 622,
D6/617; D19/1, 5; D25/138; 2/900;
15/208; 28/143, 150, 160, 163;
112/401, 416, 439; 428/32, 66.5, 85,
428/91, 151, 152, 187, 542.6; 442/408
See application file for complete search history.

(56) **References Cited**

U.S. PATENT DOCUMENTS

D277,489 S * 2/1985 Holson D19/1
D368,487 S * 4/1996 Lindberg D19/1

D414,041 S * 9/1999 Dwiggin et al. D5/53
D462,477 S * 9/2002 Osborne D26/118
D470,173 S * 2/2003 Berger D19/1
D594,664 S * 6/2009 Otte D5/63
D613,073 S * 4/2010 Hehenberger D5/59
D652,865 S * 1/2012 Sliede D19/1
D659,754 S * 5/2012 Rossiter et al. D19/1
D673,377 S * 1/2013 Thompson et al. D5/63
D676,484 S * 2/2013 Bratter et al. D19/1
D683,397 S * 5/2013 Bratter et al. D19/1
D700,235 S * 2/2014 Montiel Cuamatzi D19/1

* cited by examiner

Primary Examiner — Karen S Acker

(74) *Attorney, Agent, or Firm* — Larry L. Huston; Steven W. Miller

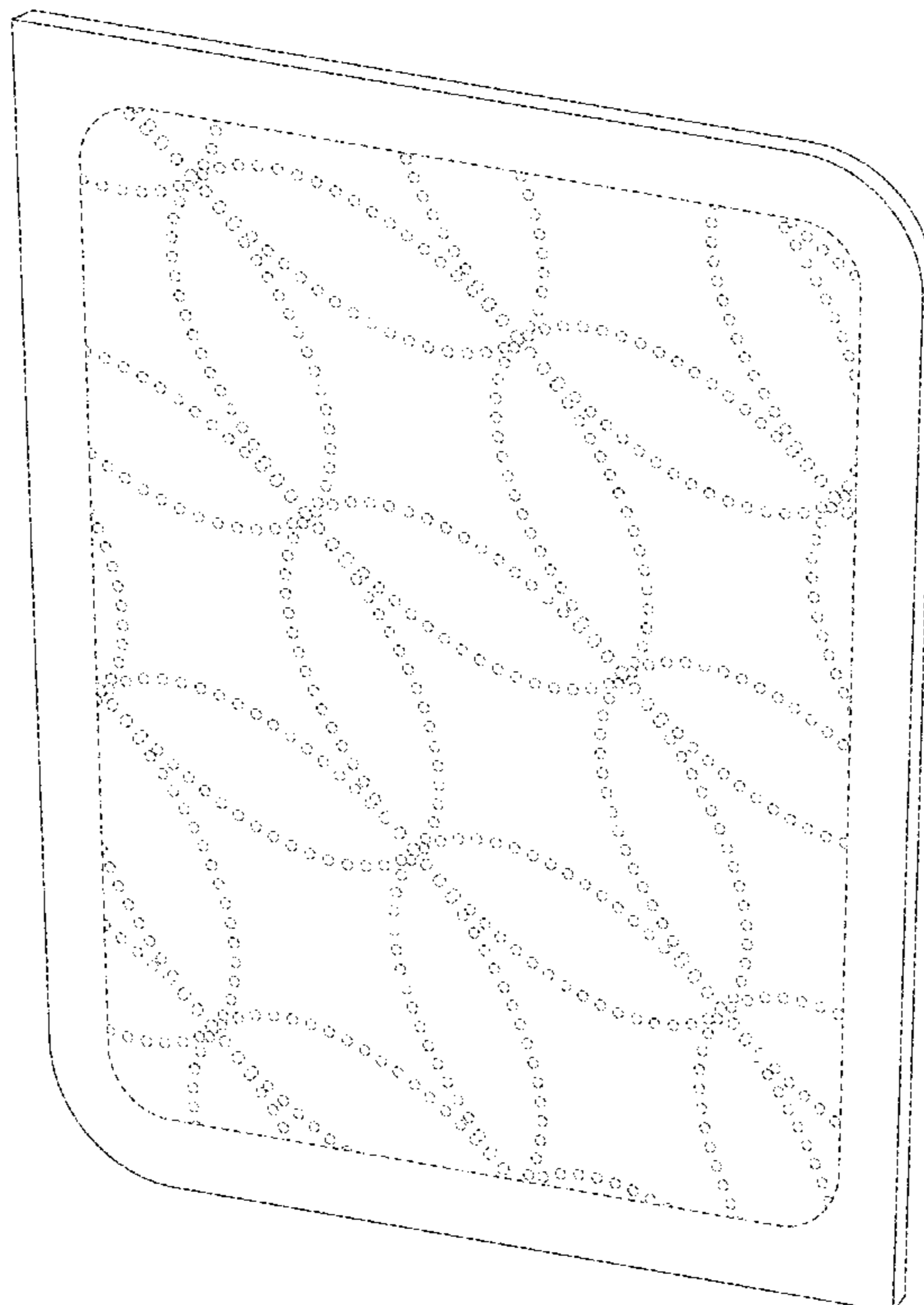
(57) **CLAIM**

The ornamental design for a sheet material, as shown and described.

DESCRIPTION

FIG. 1 is a perspective view of the sheet material;
FIG. 2 is a top view of the sheet material of FIG. 1;
FIG. 3 is a bottom view of the sheet material of FIG. 1;
FIG. 4 is a side view of the sheet material of FIG. 1;
FIG. 5 is a side view of the sheet material of FIG. 1, opposite the side view shown in FIG. 4;
FIG. 6 is an end view of the sheet material of FIG. 1; and,
FIG. 7 is an end view of the sheet material of FIG. 1, opposite the end view shown in FIG. 6.
The broken lines in the drawings represent portions of the sheet material that are not included in the claim.

1 Claim, 4 Drawing Sheets



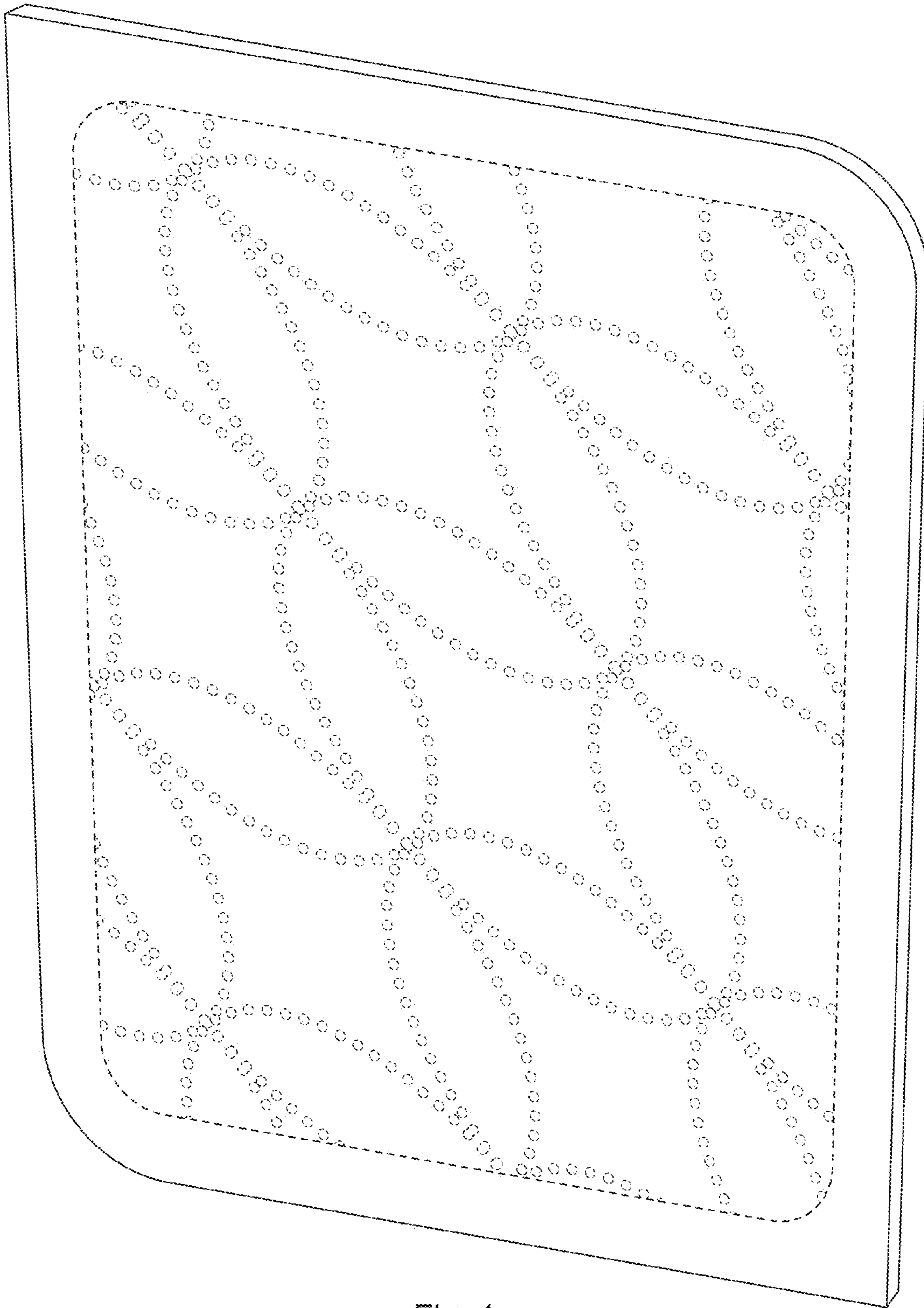


Fig. 1




Fig. 2




Fig. 3



Fig. 4




Fig. 5



Fig. 6




Fig. 7