



US00D704836S

(12) **United States Design Patent**
Shiao

(10) **Patent No.:** **US D704,836 S**

(45) **Date of Patent:** **** May 13, 2014**

(54) **IMPLANTER**

(71) Applicant: **Tseng-Kuo Shiao**, Overland Park, KS
(US)

(72) Inventor: **Tseng-Kuo Shiao**, Overland Park, KS
(US)

(**) Term: **14 Years**

(21) Appl. No.: **29/449,620**

(22) Filed: **Mar. 15, 2013**

(51) **LOC (10) Cl.** **24-02**

(52) **U.S. Cl.**
USPC **D24/141**

(58) **Field of Classification Search**
USPC D24/141, 113, 128, 133, 146-147;
604/46, 60, 64, 15-16, 117, 164.06;
606/108, 41, 45, 167, 171-172,
606/184-185

See application file for complete search history.

(56) **References Cited**

U.S. PATENT DOCUMENTS

2,009,393 A * 7/1935 Failla 604/60
3,675,639 A * 7/1972 Cimber 604/60

D236,035 S * 7/1975 Ciencewicki D24/141
3,921,632 A * 11/1975 Bardani 604/60
4,490,139 A * 12/1984 Huizenga et al. 604/57
D344,801 S * 3/1994 Hughes et al. D24/146
5,484,403 A * 1/1996 Yoakum et al. 604/60
6,436,068 B1 * 8/2002 Bardy 604/60
6,478,790 B2 * 11/2002 Bardani 604/60
7,942,843 B2 * 5/2011 Tune et al. 604/60
8,348,883 B2 * 1/2013 Sklavos 604/60
2010/0292671 A1 * 11/2010 Allgood et al. 604/60

* cited by examiner

Primary Examiner — Wan Laymon

(74) *Attorney, Agent, or Firm* — Arthur K. Shaffer;
Intellectual Property Center, LLC

(57) **CLAIM**

The ornamental design for an implanter, as shown and described.

DESCRIPTION

FIG. 1 is a perspective view of an implanter in accordance with the present invention;
FIG. 2 is a top plan view thereof;
FIG. 3 is a front elevation view thereof;
FIG. 4 is a side elevation view thereof; and,
FIG. 5 is a rear elevation view thereof.

1 Claim, 2 Drawing Sheets



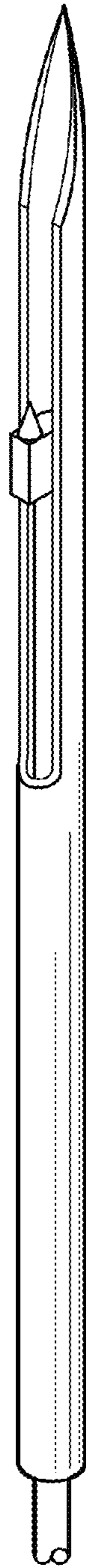


Fig. 1

 *Fig. 2*



Fig. 3

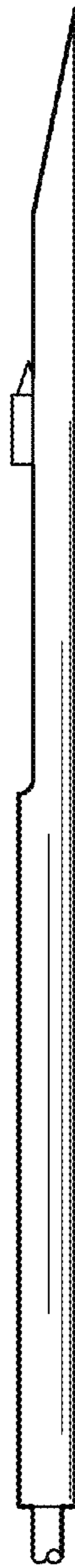


Fig. 4

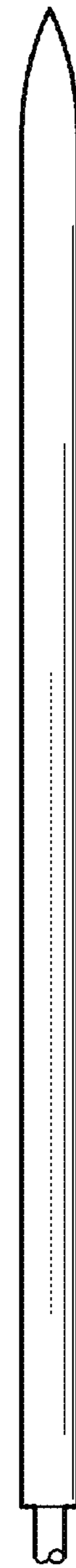


Fig. 5