

US00D699255S

(12) **United States Design Patent**
Kim et al.

(10) **Patent No.:** **US D699,255 S**
(45) **Date of Patent:** **** Feb. 11, 2014**

(54) **DISPLAY SCREEN WITH GRAPHICAL USER INTERFACE**

(75) Inventors: **Ji Hea Kim**, Seoul (KR); **Jung Hyun Lee**, Seoul (KR); **Kyung Eun Hwang**, Seoul (KR)

(73) Assignee: **LG Electronics Inc.**, Seoul (KR)

(**) Term: **14 Years**

(21) Appl. No.: **29/411,778**

(22) Filed: **Jan. 26, 2012**

(30) **Foreign Application Priority Data**

Aug. 24, 2011 (KR) 30-2011-0035320

(51) **LOC (10) Cl.** **14-04**

(52) **U.S. Cl.**
USPC **D14/486**

(58) **Field of Classification Search**
USPC D14/485-495; 715/700, 703, 715, 730, 715/742, 752, 758, 759, 764, 768, 771, 773, 715/776, 777, 779, 780, 781, 808, 809, 841, 715/842, 843, 848, 864, 867, 962, 963, 970, 715/975, 977

See application file for complete search history.

(56) **References Cited**

U.S. PATENT DOCUMENTS

D625,320	S	*	10/2010	Woods et al.	D14/486
D633,510	S	*	3/2011	MacBeth et al.	D14/486
D638,028	S	*	5/2011	Cook et al.	D14/488
D638,850	S	*	5/2011	Woods et al.	D14/486
D657,373	S	*	4/2012	Kim et al.	D14/486
D662,508	S	*	6/2012	Kim	D14/486

D667,018	S	*	9/2012	Clanton et al.	D14/485
D667,838	S	*	9/2012	Magee et al.	D14/486
D671,125	S	*	11/2012	Hansen et al.	D14/485
D672,784	S	*	12/2012	Clanton et al.	D14/485
D673,165	S	*	12/2012	Ospina Gonzalez	D14/486
D686,634	S	*	7/2013	Malasani et al.	D14/486
2012/0096637	A1	*	4/2012	Laflamme et al.	4/559

FOREIGN PATENT DOCUMENTS

EM	001975020-0001	*	1/2012
EM	001975020-0039	*	1/2012
WO	D078809-034	*	2/2013

* cited by examiner

Primary Examiner — Angela J Lee

(74) *Attorney, Agent, or Firm* — Birch, Stewart, Kolasch & Birch, LLP

(57) **CLAIM**

We claim the ornamental design for a display screen with graphical user interface, as shown and described.

DESCRIPTION

The patent or application file contains at least one color drawing. Copies of this patent or patent application publication with color drawing will be provided by the USPTO upon request and payment of the necessary fee.

FIG. 1 is a perspective view of a display screen with graphical user interface showing our new design:

FIG. 2 is a front elevation view thereof; and,

FIG. 3 is an enlarged view of a portion of the image of FIG. 1.

The broken lines shown in the drawings represent environmental structure that forms no part of the claimed design.

1 Claim, 3 Drawing Sheets
(3 of 3 Drawing Sheet(s) Filed in Color)


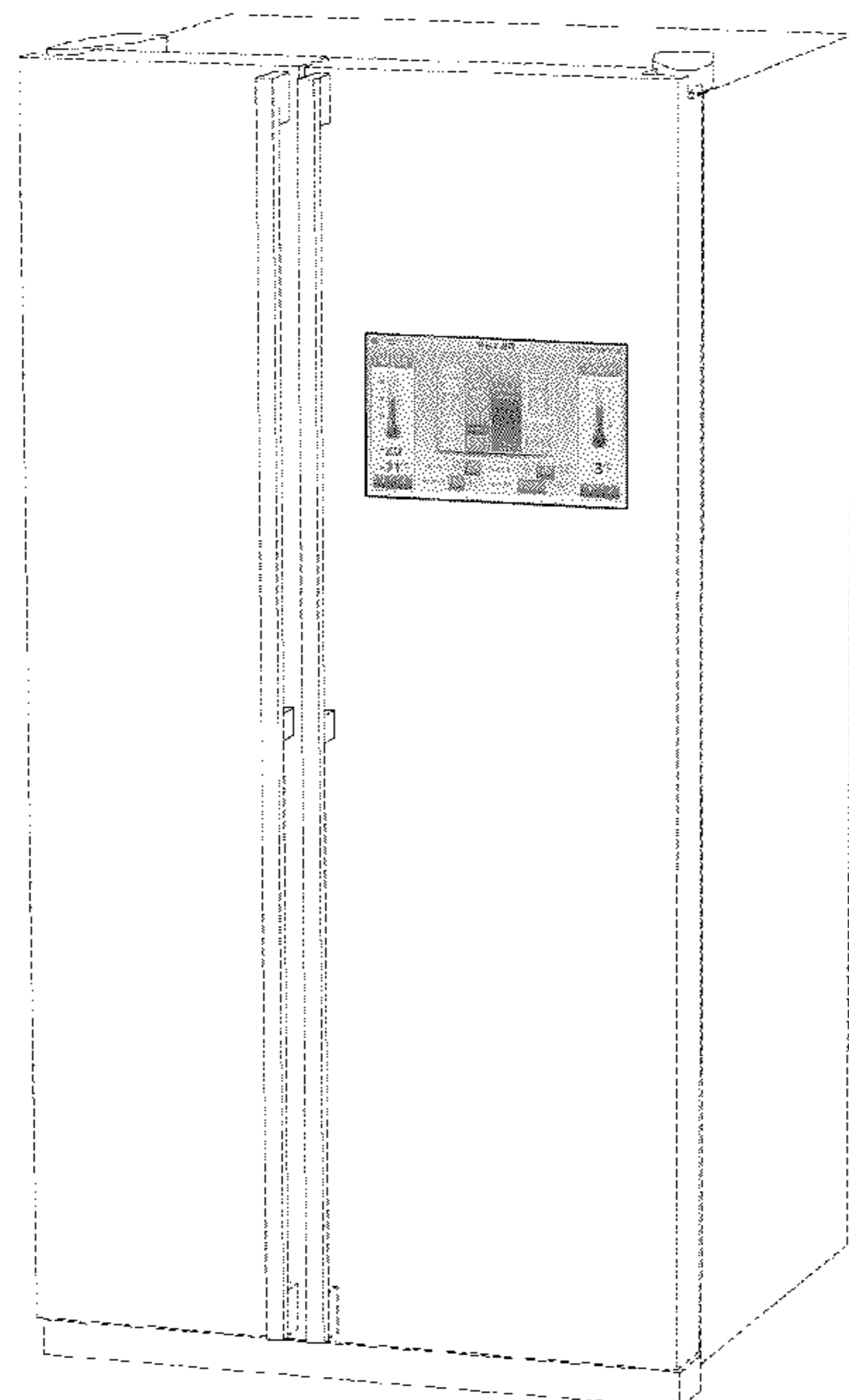


FIG. 1

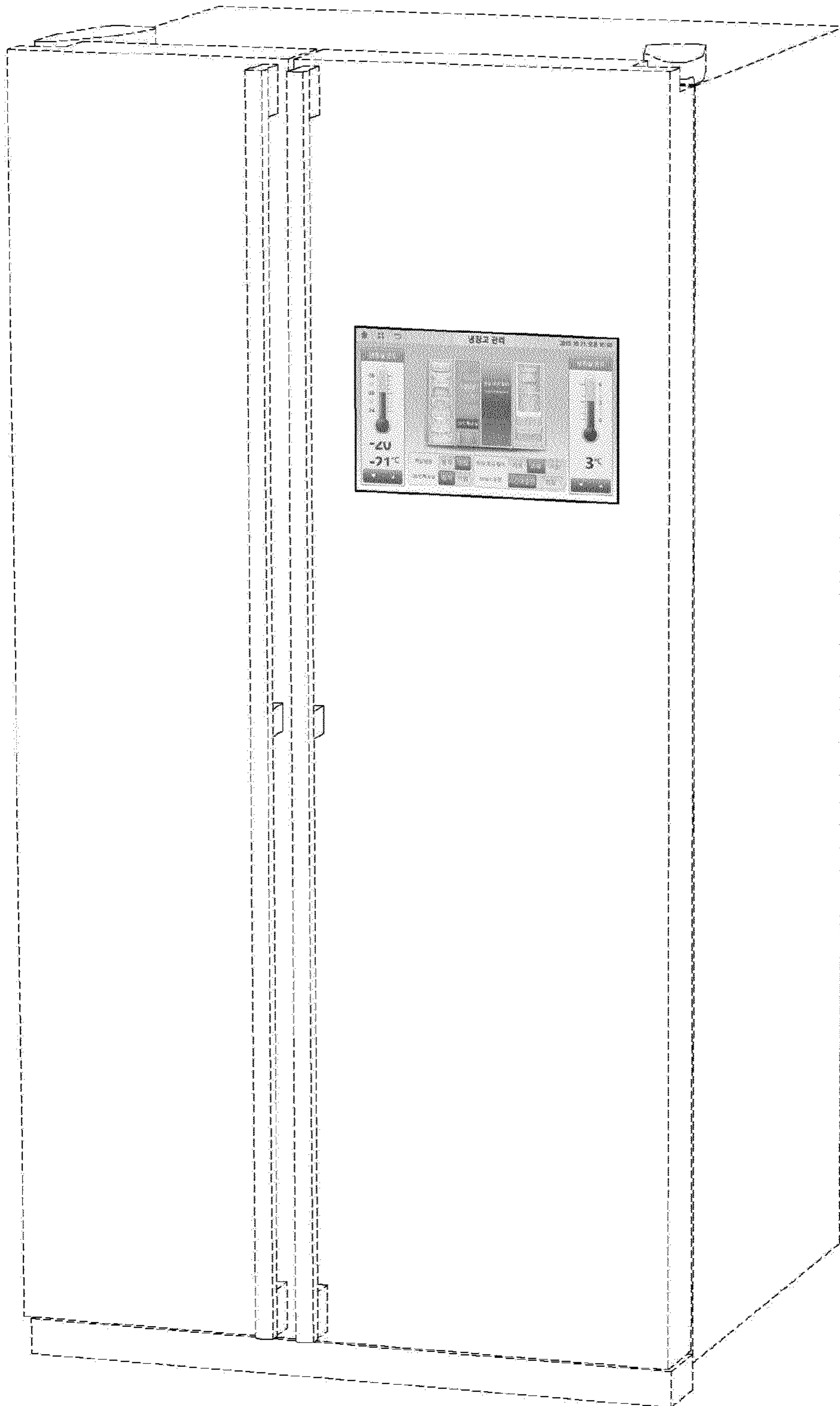


FIG. 2

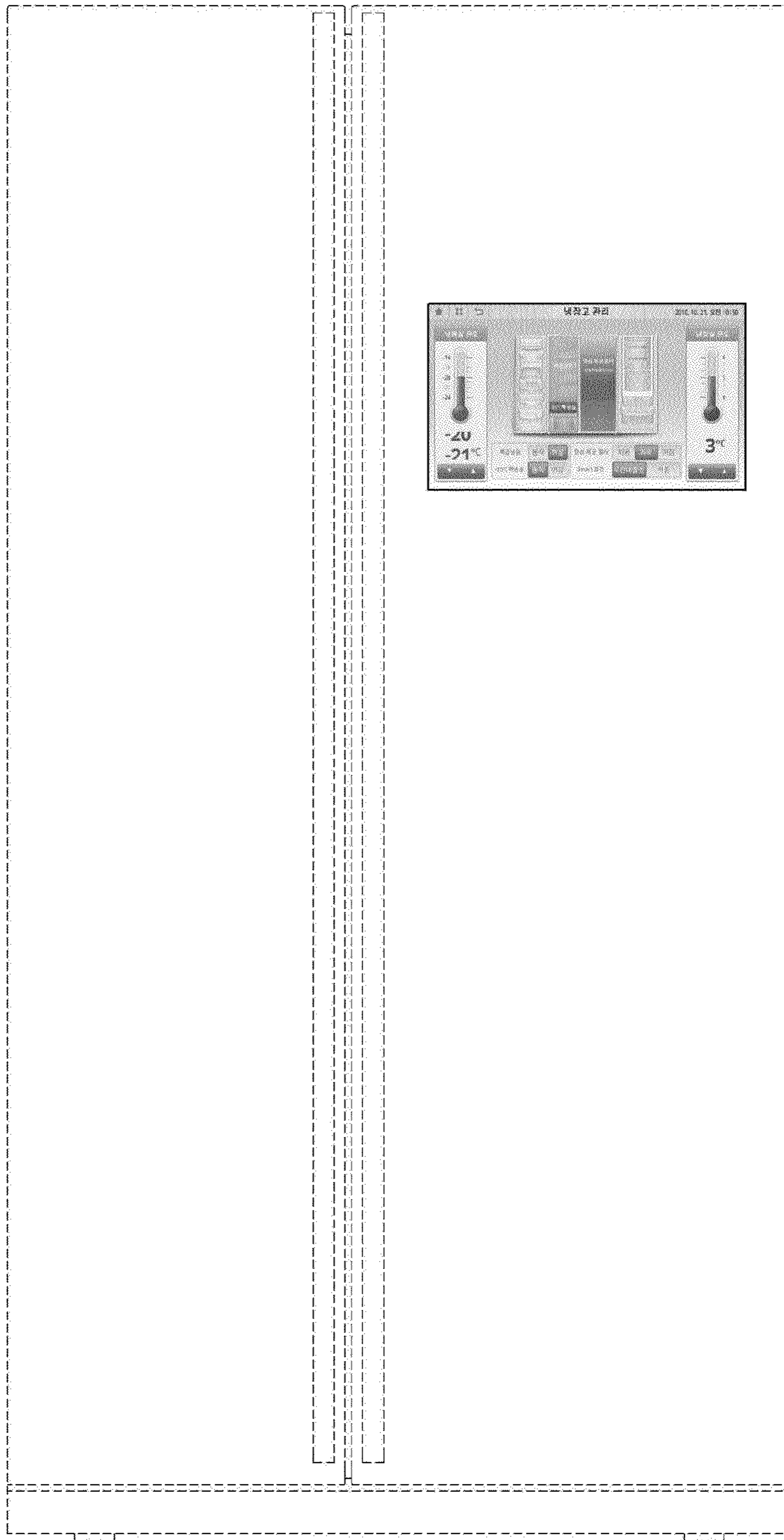


FIG. 3

