

US00D696941S

(12) **United States Design Patent**  
**Kim**

(10) **Patent No.:** **US D696,941 S**  
(45) **Date of Patent:** **\*\* Jan. 7, 2014**

(54) **LID OF CUP**

(71) Applicant: **K & Lab Co., Ltd.**, Anyang-si (KR)

(72) Inventor: **Sung Il Kim**, Yongin-si (KR)

(73) Assignee: **K & Lab Co., Ltd.**, Anyang-Si,  
Gyeonggi-Do (KR)

(\*\*) Term: **14 Years**

(21) Appl. No.: **29/452,696**

(22) Filed: **Apr. 19, 2013**

(30) **Foreign Application Priority Data**

Oct. 25, 2012 (KR) ..... 30-2012-0050881

(51) **LOC (10) Cl.** ..... **09-07**

(52) **U.S. Cl.**  
USPC ..... **D9/447**

(58) **Field of Classification Search**  
USPC ..... D9/449, 447, 438, 435, 434; D7/510,  
D7/511, 396.2, 392.1; 229/906.1; 220/812,  
220/713, 268, 254.9, 254.3, 253  
See application file for complete search history.

(56) **References Cited**

**U.S. PATENT DOCUMENTS**

D287,919 S \* 1/1987 Clements ..... D7/392.1  
D320,559 S \* 10/1991 Olson ..... D9/439  
5,509,568 A \* 4/1996 Warden et al. .... 220/711

D415,651 S \* 10/1999 Trombly ..... D7/392.1  
D417,845 S \* 12/1999 Sadlier et al. .... D9/447  
D474,068 S \* 5/2003 Fujii et al. .... D7/392.1  
D539,650 S \* 4/2007 Smith et al. .... D9/454  
D543,777 S \* 6/2007 Seum et al. .... D7/392.1  
D631,284 S \* 1/2011 Fuller ..... D7/392.1  
D649,878 S \* 12/2011 Weiss ..... D9/447  
D655,160 S \* 3/2012 Daniel ..... D9/447  
D657,670 S \* 4/2012 Folos et al. .... D9/447  
D658,057 S \* 4/2012 Donat ..... D9/447  
D660,696 S \* 5/2012 Weiss ..... D9/447  
2006/0071008 A1 \* 4/2006 Sadlier ..... 220/713  
2008/0011762 A1 \* 1/2008 Boone ..... 220/713  
2011/0139800 A1 \* 6/2011 Urban ..... 220/713

\* cited by examiner

*Primary Examiner* — Susan Bennett Hattan

(74) *Attorney, Agent, or Firm* — Kile Park Reed & Houtteman PLLC

(57) **CLAIM**

I claim, the ornamental design for a lid of cup, as shown and described.

**DESCRIPTION**

FIG. 1 is a top and front perspective view of a lid of cup, showing my new design;  
FIG. 2 is a front view thereof;  
FIG. 3 is a rear view thereof;  
FIG. 4 is a left side view thereof;  
FIG. 5 is a right side view thereof;  
FIG. 6 is a top view thereof; and,  
FIG. 7 is a bottom view thereof.

**1 Claim, 4 Drawing Sheets**



FIG 1




FIG 2






FIG 3




FIG 4




FIG 5




FIG 6





FIG 7

