

US00D696693S

(12) **United States Design Patent**  
**Kim et al.**

(10) **Patent No.:** **US D696,693 S**

(45) **Date of Patent:** **\*\* Dec. 31, 2013**

(54) **PORTABLE MULTIMEDIA TERMINAL**

(75) Inventors: **Dong-Kyun Kim**, Seoul (KR);  
**Hyoung-Shin Park**, Seoul (KR)

(73) Assignee: **Samsung Electronics Co., Ltd.**,  
Suwon-Si (KR)

(\*\*) Term: **14 Years**

(21) Appl. No.: **29/431,741**

(22) Filed: **Sep. 11, 2012**

(30) **Foreign Application Priority Data**

May 10, 2012 (KR) ..... 30-2012-0022853

(51) **LOC (9) Cl.** ..... **14-03**

(52) **U.S. Cl.**  
USPC ..... **D14/496**; D14/341

(58) **Field of Classification Search**  
USPC ..... D14/496, 401, 435, 474, 483, 217, 137,  
D14/138, 160, 168, 356, 203.1–203.8, 507;  
345/156, 169, 173–179, 905;  
715/727–729, 864; 710/1, 5, 8; 713/1,  
713/600; 455/1.1, 1.7, 73, 344–347, 93, 95,  
455/3.01–3.06, 550.1, 573.1; 370/342–344;  
369/1, 2, 6–12; 463/43–47; 273/148 B  
See application file for complete search history.

(56) **References Cited**

**U.S. PATENT DOCUMENTS**

5,665,938 A \* 9/1997 Boshear et al. .... 174/50  
5,953,144 A \* 9/1999 Darbee et al. .... 398/112  
D548,748 S \* 8/2007 Ahn ..... D14/496

D557,347 S \* 12/2007 Nishimoto ..... D21/333  
D631,894 S \* 2/2011 Chun et al. .... D14/496  
D645,465 S \* 9/2011 Lin et al. .... D14/341  
D659,163 S \* 5/2012 Akana et al. .... D14/496  
D661,707 S \* 6/2012 Akana et al. .... D14/496  
D681,054 S \* 4/2013 Koh et al. .... D14/496  
D681,583 S \* 5/2013 Park ..... D14/138

\* cited by examiner

*Primary Examiner* — Prabhakar Deshmukh

(74) *Attorney, Agent, or Firm* — Staas & Halsey LLP

(57) **CLAIM**

The ornamental design for a portable multimedia terminal, as shown and described.

**DESCRIPTION**

FIG. 1 is a front perspective view of a portable multimedia terminal;  
FIG. 2 is a front view of the portable multimedia terminal of FIG. 1;  
FIG. 3 is a rear view of the portable multimedia terminal of FIG. 1;  
FIG. 4 is a left-side view of the portable multimedia terminal of FIG. 1;  
FIG. 5 is a right-side view of the portable multimedia terminal of FIG. 1;  
FIG. 6 is a top plan view of the portable multimedia terminal of FIG. 1;  
FIG. 7 is a bottom plan view of the portable multimedia terminal of FIG. 1; and,  
FIG. 8 is an open perspective view of the portable multimedia terminal of FIG. 1.

**1 Claim, 8 Drawing Sheets**

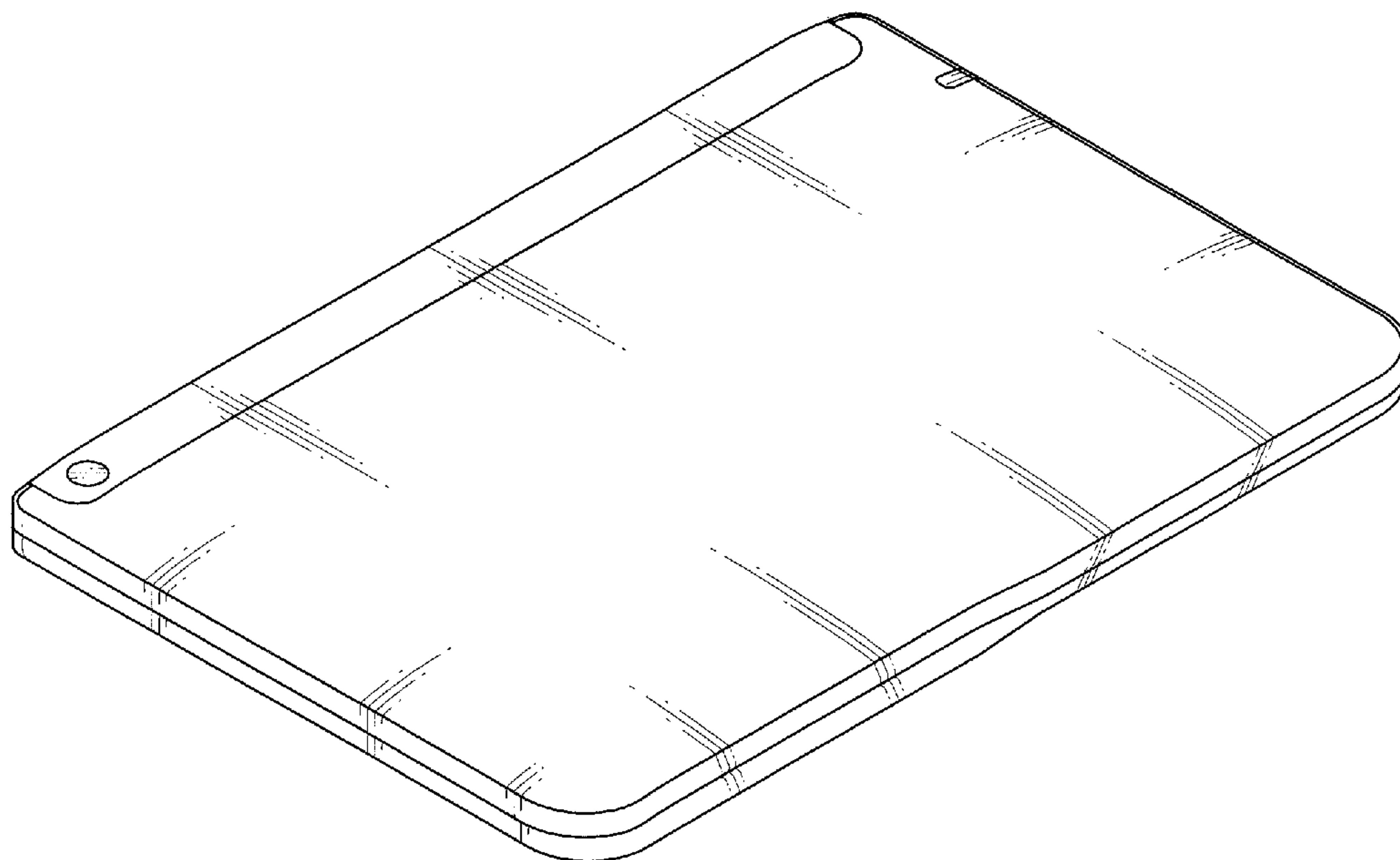


FIG. 1

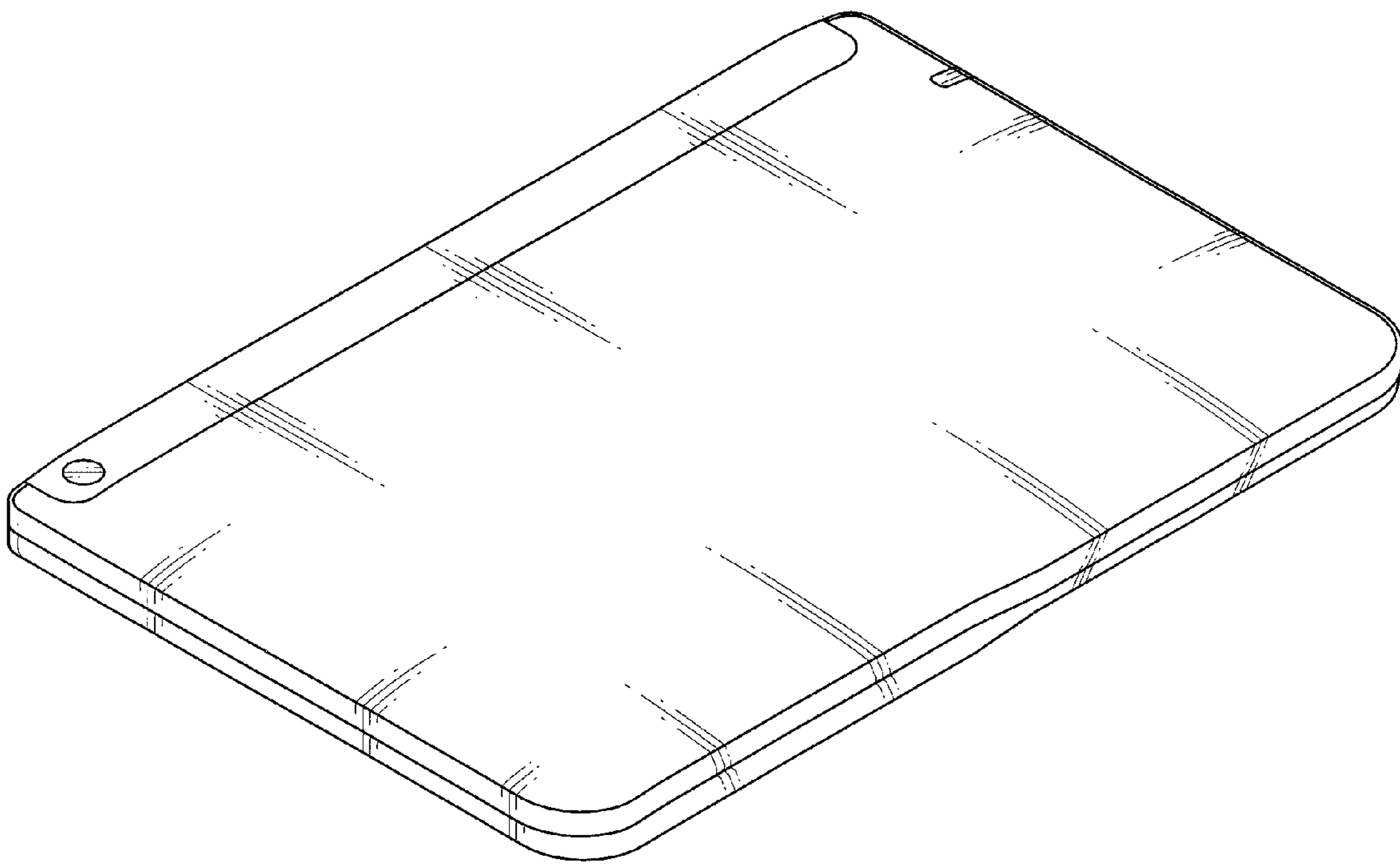


FIG.2

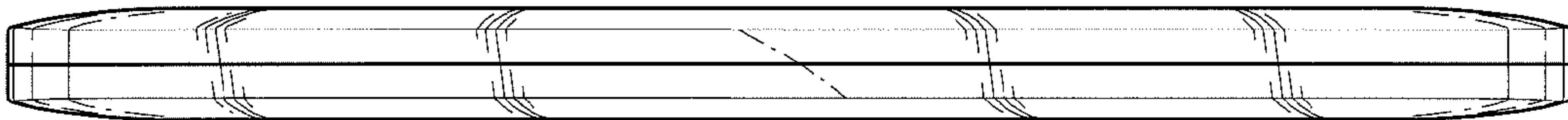


FIG. 3



FIG. 4




FIG. 5




FIG. 6

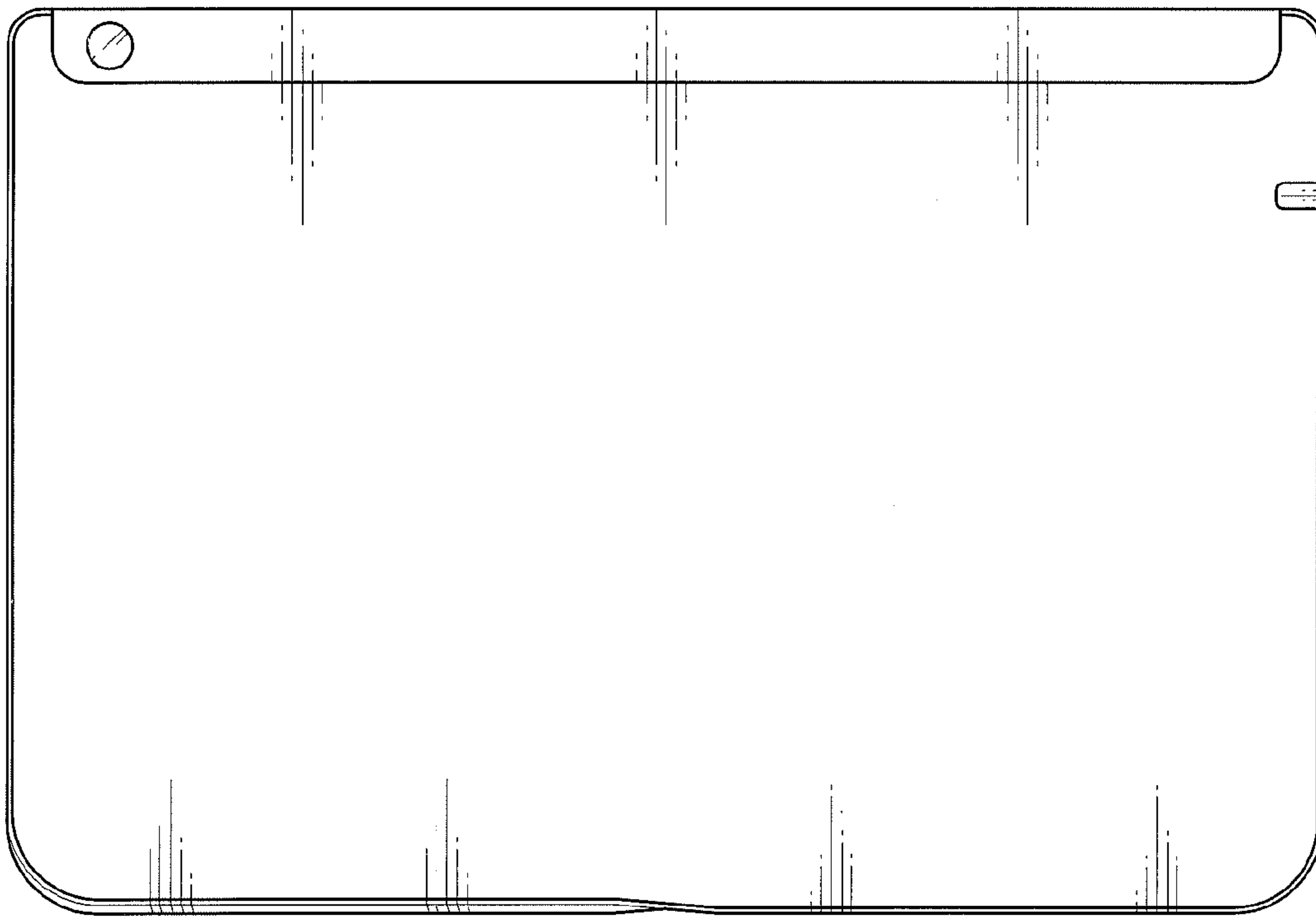


FIG. 7

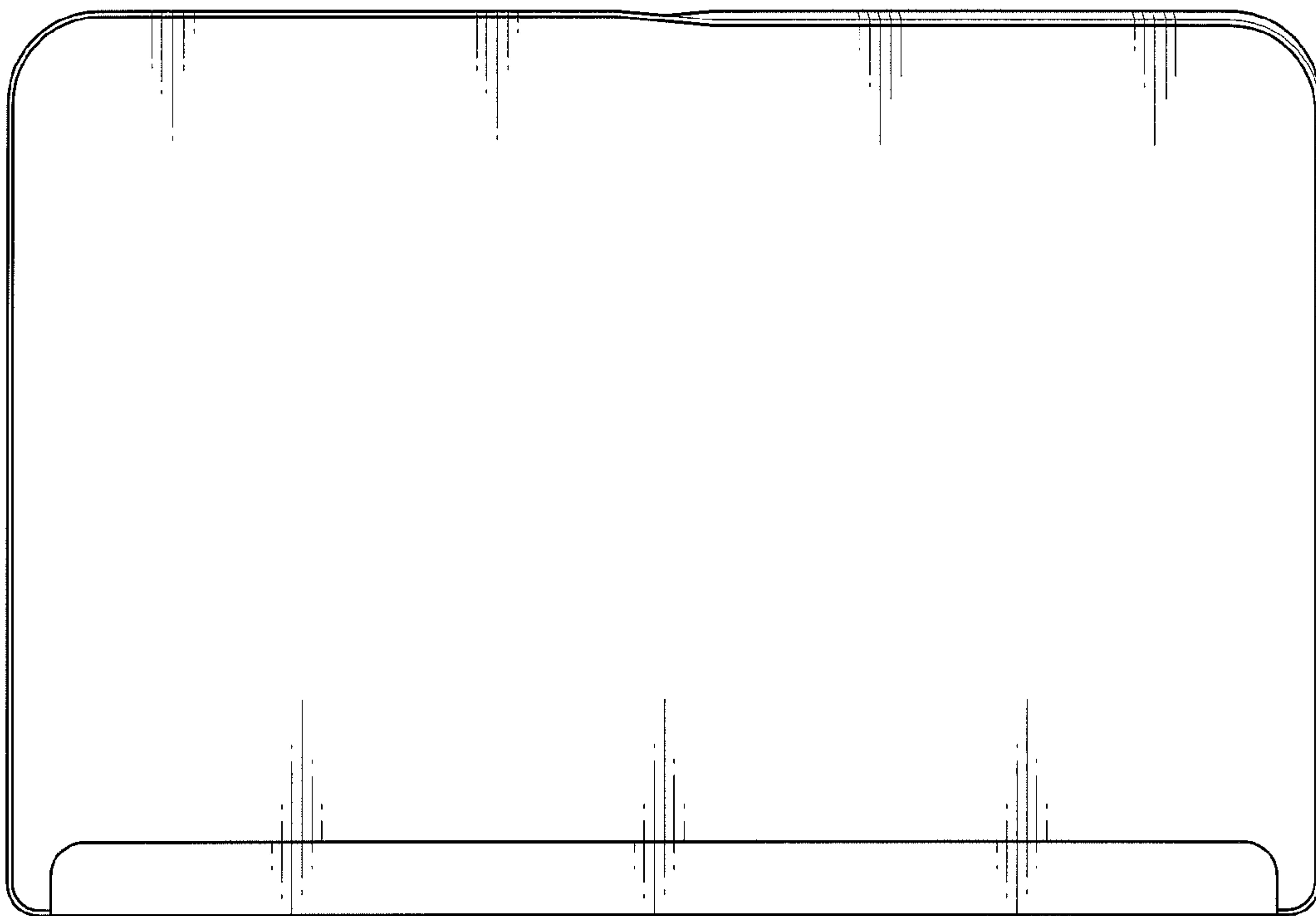




FIG. 8

