



US00D692614S

(12) **United States Design Patent**
Robinson

(10) **Patent No.:** **US D692,614 S**
(45) **Date of Patent:** **** Oct. 29, 2013**

(54) **ELECTRONIC VAPOR CIGARETTE HOLDER**

(71) Applicant: **Kristi K. Robinson**, Claremore, OK
(US)

(72) Inventor: **Kristi K. Robinson**, Claremore, OK
(US)

(**) Term: **14 Years**

(21) Appl. No.: **29/440,170**

(22) Filed: **Dec. 19, 2012**

(51) **LOC (9) Cl.** **27-06**

(52) **U.S. Cl.**
USPC **D27/183**

(58) **Field of Classification Search**
USPC D27/103–105, 108, 125, 172, 174–176,
D27/183, 186–192, 194, 100, 101, 170,
D27/163–165, 184, 185; D34/2;
206/242–276; D3/11, 215, 220,
D3/226–230, 265, 266; 4/258, 259, 267,
4/271, 283; 131/270–273, 329, 330, 194,
131/189, 347, 360–365; D24/110, 113;
D19/77, 81, 84; D28/73–77, 83, 85
See application file for complete search history.

(56) **References Cited**

U.S. PATENT DOCUMENTS

175,171	A	*	3/1876	Rumpp	206/121
489,426	A	*	1/1893	Wientge	206/242
1,842,599	A	*	1/1932	Fraser	206/5
D153,267	S	*	4/1949	Dingman	D3/265
D159,080	S	*	6/1950	Krieger	D3/219
D208,670	S	*	9/1967	Marks	D3/265
D220,859	S	*	6/1971	Zimmermann	D3/11
D223,183	S	*	3/1972	Bremshey	D3/11
D295,219	S	*	4/1988	Scanlan	D24/143

D365,441	S	*	12/1995	Drake et al.	D3/205
D373,244	S	*	9/1996	Hackman	D3/260
D560,317	S	*	1/2008	Townshend	D30/146
D601,799	S	*	10/2009	Andre et al.	D3/303
D609,010	S	*	2/2010	Hofer et al.	D3/303
D610,809	S	*	3/2010	Lown et al.	D3/303
D614,860	S	*	5/2010	Sikora	D3/204
D617,555	S	*	6/2010	Westphal	D3/265
D637,390	S	*	5/2011	Leung et al.	D3/11
D648,520	S	*	11/2011	Fahrendorff et al.	D3/201
D648,536	S	*	11/2011	Fahrendorff et al.	D3/303
D653,033	S	*	1/2012	Fahrendorff et al.	D3/303
D657,631	S	*	4/2012	Swartz et al.	D7/607
D660,593	S	*	5/2012	Fahrendorff et al.	D3/303
D682,469	S	*	5/2013	Balogh	D28/38

* cited by examiner

Primary Examiner — Susan Bennett Hattan

Assistant Examiner — Janice Hallmark

(74) *Attorney, Agent, or Firm* — Head, Johnson & Kachigian, P.C.

(57) **CLAIM**


The ornamental design for an electronic vapor cigarette holder, as shown and described.

DESCRIPTION

FIG. 1 is a front elevation view of an electronic vapor cigarette holder showing the claimed design in use; FIG. 2 is a side elevation view thereof; FIG. 3 is a rear elevation view thereof; FIG. 4 is a bottom plan view thereof; and, FIG. 5 is a top plan view thereof.

The ornamental design which is claimed is shown in solid lines in the drawings. The break lines indicate any portion of the article beyond what is shown forms no part of the claimed design, and the broken lines of the drawings depict environmental subject matter and form no part of the claimed design.

1 Claim, 2 Drawing Sheets



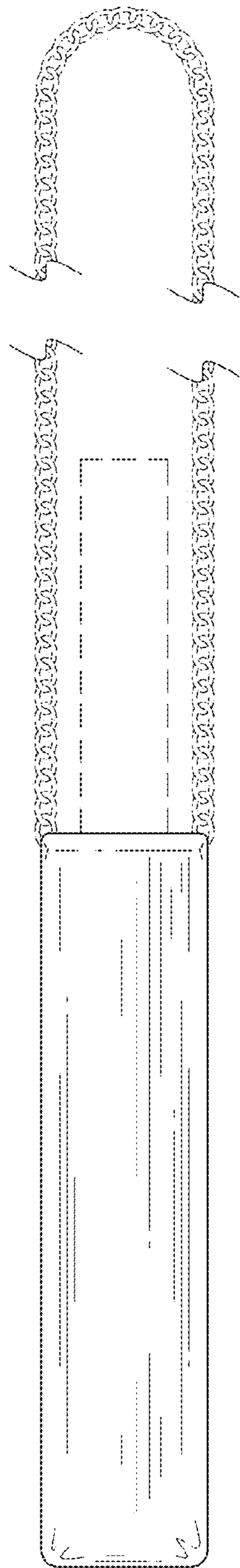


FIG. 1

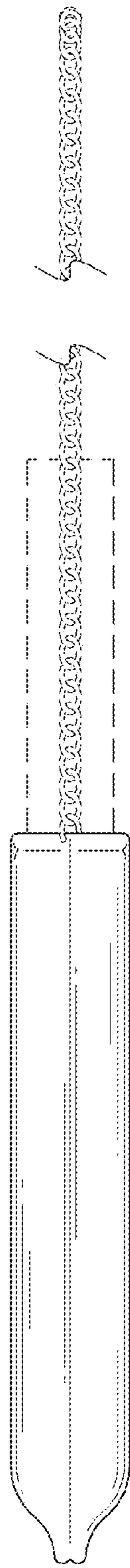


FIG. 2

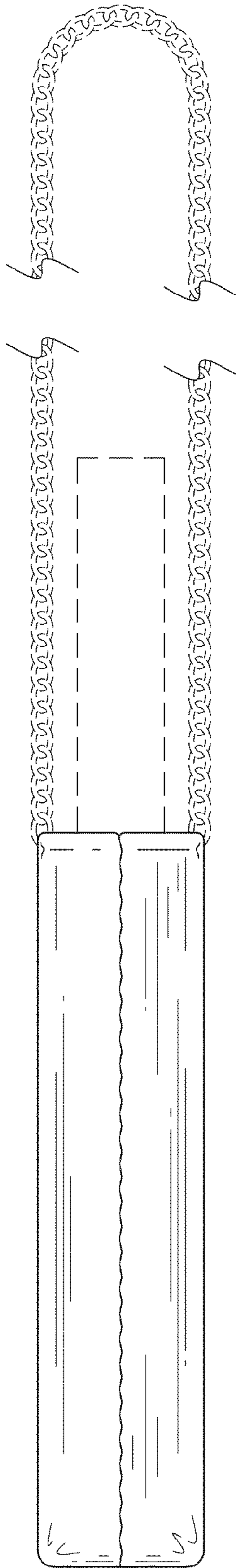


FIG. 3

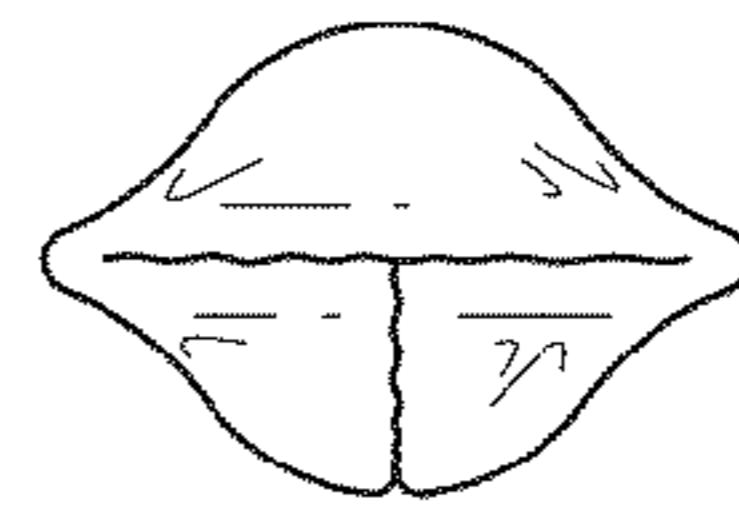


FIG. 4

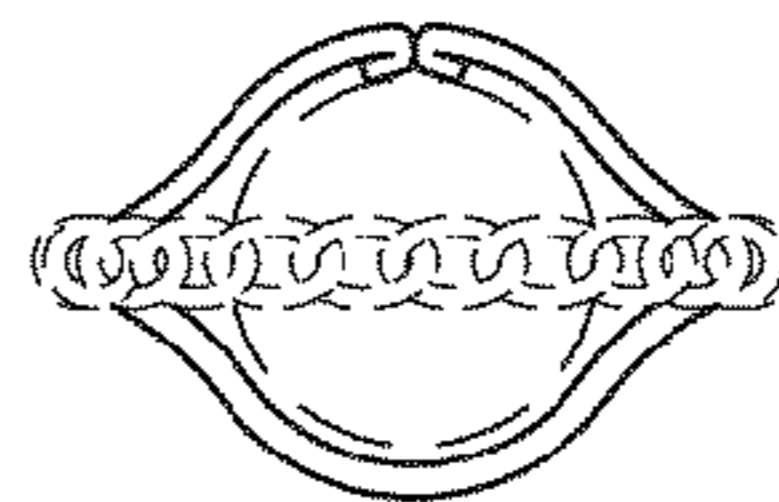


FIG. 5