



US00D691544S

(12) **United States Design Patent**
Ferrett

(10) **Patent No.:** **US D691,544 S**

(45) **Date of Patent:** **** *Oct. 15, 2013**

(54) **AUTOMOTIVE WHEEL**

(71) Applicant: **Dylan Ferrett**, Hampshire (GB)

(72) Inventor: **Dylan Ferrett**, Hampshire (GB)

(*) Notice: This patent is subject to a terminal disclaimer.

(**) Term: **14 Years**

(21) Appl. No.: **29/447,398**

(22) Filed: **Mar. 3, 2013**

Related U.S. Application Data

(63) Continuation of application No. 29/424,905, filed on Jun. 18, 2012, now abandoned.

(51) **LOC (9) Cl.** **12-16**

(52) **U.S. Cl.**
USPC **D12/211**

(58) **Field of Classification Search**
USPC D12/204-213; 301/37.101, 64.101, 65,
301/64.201

See application file for complete search history.

(56) **References Cited**

U.S. PATENT DOCUMENTS

D206,432 S *	12/1966	Reid	D12/209
D235,430 S *	6/1975	Scott	D12/205
D506,966 S *	7/2005	Kataoka	D12/209
D542,727 S *	5/2007	Manfredini	D12/211
D621,321 S *	8/2010	Groom	D12/211
D633,849 S *	3/2011	Scolari et al.	D12/211

* cited by examiner

Primary Examiner — Stacia Cadmus



(57) **CLAIM**

I claim the ornamental design for an automotive wheel, as shown and described.

DESCRIPTION

FIG. 1 is a front view of the automotive wheel of the claimed design;
FIG. 2 is a front perspective view of the automotive wheel of FIG. 1; and,
FIG. 3 is a side view of the automotive wheel of FIG. 1.

1 Claim, 3 Drawing Sheets






FIGURE 1




FIGURE 2




FIGURE 3